

Serie | 6, Domino Gas Hob, 30 cm, Ceramic PSA3A6B20





Optional accessories

 ${\sf HEZ394301}: Connecting\ strip$

The ceramic glass gas hob with FlameSelect: achieve perfect cooking results thanks to nine precisely defined power levels.

- FlameSelect: for a precise adjustment of the flame in nine defined levels.
- Single cast-iron pan supports: for high firmness and easy handling.
- Sword knobs: for an ergonomic control.

Technical data

Product name/family: Vario/Domino gas hob w control

Built-in / Free-standing : Built-in

Energy input : Gas

Total number of positions that can be used at the same time : 1 Required niche size for installation (HxWxD) : $45 \times 270 \times 10^{-2}$

490-500 mm

Width of the appliance : 306 mm Dimensions : 45 x 306 x 527 mm

Dimensions of the packed product (HxWxD): 145 x 368 x 585

mm

Net weight : 5.904 kg Gross weight : 6.6 kg

Residual heat indicator: without Location of control panel: Hob front Basic surface material: Ceramic Color of surface: Black, Stainless steel Color of frame: Black, Stainless steel Approval certificates: CE, Eurasian Length electrical supply cord: 100 cm

Connection Rating : 1 W
Gas connection rating : 4000 W

Fuse protection : 3 A Voltage : 220-240 V Frequency : 60; 50 Hz





Serie | 6, Domino Gas Hob, 30 cm, Ceramic PSA3A6B20

The ceramic glass gas hob with FlameSelect: achieve perfect cooking results thanks to nine precisely defined power levels.

Design:

- Ceramic glass

Comfort and Safety:

- Step valve 9 steps
- Sword Knobs
- Ignition via control knobs
- Cast iron w rubber feet single

Power and size:

- dual-circuit burner
- Center front: Wok burner 4 KW
- Yes

Environment+safety:

- Flame failure safety device
- Factory set for connection to mains gas

Measurements

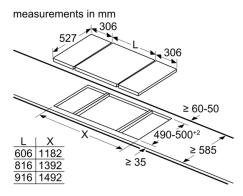
- 100 cm

Accossories

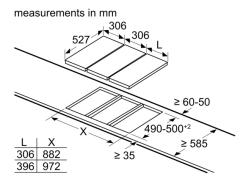
- LPG jets included. Connection to 28-30/37 mbar bottled gas



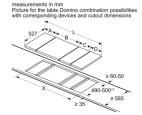
Serie | 6, Domino Gas Hob, 30 cm, Ceramic **PSA3A6B20**



When installing two Domino units right next to a hob, two assembly kits (HEZ394301) are required.



When installing two or more Domino units side-by-side, one or more assembly kits are required (2 units = 1 assembly kit, 3 units = 2 assembly kits, etc.).

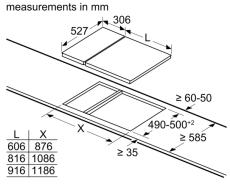


measurements in mm Domino combination options with corresponding appliance and cut-out dimensions

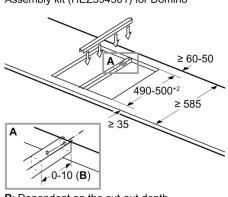
Width category: Appliance width:

A B C D L X						
2x30	306	306	-	-	612	576
1x30, 1x40	306	396	-	-	702	666
1x30, 1x60	306	606	-	-	912	876
1x30, 1x70*	306	710	-	-	1016	980
1x30, 1x80	306	816	-	-	1122	1086
1x30, 1x90	306	916	-	-	1222	1186
2x40	396	396	-	-	792	756
1x40, 1x60	396	606	-	-	1002	966
1x40, 1x70*	396	710	-	-	1106	1070
1x40, 1x80	396	816	-	-	1212	1176
1x40, 1x90	396	916	-	-	1312	1276
3x30	306		306	-	918	882
2x30, 1x40	306	306	396	-	1008	972
2x30, 1x60	306	306	606	-	1218	1182
2x30, 1x70*	306	306	710	-	1322	1286
2x30, 1x80	306	306	816	-	1428	1392
2x30, 1x90	306	306	916	-	1528	1492
1x30, 2x40	306	396	396	-	1098	1062
1x30, 1x40, 1x60	306	396	606	-	1308	1272
1x30, 1x40, 1x70*	306	396	710	-	1412	1376
1x30, 1x40, 1x80	306	396	816	-	1518	1482
1x30, 1x40, 1x90	306	396		-	1618	1582
2x40, 1x60	396	396	606	-	1398	1362
4x30	1306	306	306	306	1224	1188

measurements in mm Assembly kit (HEZ394301) for Domino



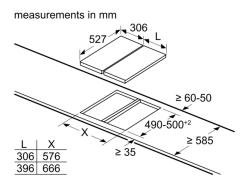
When installing a Domino unit right next to a hob, an assembly kit (HEZ394301) is required.



B: Dependent on the cut-out depth



Serie | 6, Domino Gas Hob, 30 cm, Ceramic PSA3A6B20



When installing two or more Domino units side-by-side, one or more assembly kits are required (2 units = 1 assembly kit, 3 units = 2 assembly kits, etc.).

