


Series 2, Electric Domino Hob, 30 cm, , PKF375CA1E





Optional accessories HEZ394301 : Connecting strip

The radiant hob of the Domino programme: makes cooking and cleaning especially easy.

- **Surface mounted knobs:** for easy setting of preferred cooking level.
- **ComfortProfile:** Elegant, appealing design with bevelled front and metal strips on the side.

Technical data

Product name/family : Vario/Domino cooking zone cera Built-in / Free-standing : Built-in Energy input : Electric Total number of positions that can be used at the same time : 2 Min. required niche size for installation (HxWxD) : 48 x x mm Width of the appliance : 306 mm Dimensions : 48 x 306 x 527 mm Dimensions of the packed product (HxWxD) : 120 x 375 x 590 mm Net weight : 4.8 kg Gross weight : 5.5 kg Residual heat indicator : Separate Location of control panel : Hob front Basic surface material : Ceramic Color of surface : Alu, brushed, Black Length electrical supply cord : 100.0 cm Connection Rating : 3200 W Fuse protection : 16 A Voltage : 220-240 V Frequency : 60; 50 Hz





Series 2, Electric Domino Hob, 30 cm, , PKF375CA1E

The radiant hob of the Domino programme: makes cooking and cleaning especially easy.

Design:

- Can be combined with all hobs in comfort design

Comfort and Safety:

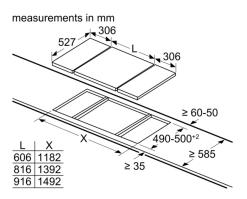
- 2 zone Quick-Therm hob, including:
- 1 dual zone
- Zone extension activation with the knob
- Surface-mounted controls
- Variable 9-stage power settings for each zone

Environment+safety:

- 2 power on indicator lights
- Residual heat indicator for each zone
- Min. worktop thickness: 16 mm



Series 2, Electric Domino Hob, 30 cm, , PKF375CA1E

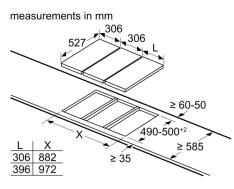


When installing two Domino units right next to a hob, two assembly kits (HEZ394301) are required.

are required on kit, 3

Cutout dimension (X) depending on the combination see table:

mino combination possibiliti ices and cutout dimensions



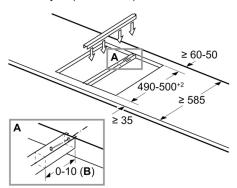
When installing two or more Domino units side-by-side, one or more assembly kits are required (2 units = 1 assembly kit, 3 units = 2 assembly kits, etc.).

measurements in mm Domino combination options with corresponding appliance and cut-out dimensions

Width category: Appliance width:

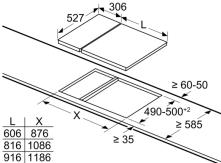
ABCDLX							
2	2x30	306	306	-	-	612	576
1	x30, 1x40	306	396	-	-	702	666
1	x30, 1x60	306	606	-	-	912	876
1	x30, 1x70*	306	710	-	-	1016	980
1	x30, 1x80	306	816	-	-	1122	1086
1	x30, 1x90	306	916	-	-	1222	1186
2	2x40	396	396	-	-	792	756
1	x40, 1x60	396	606	-	-	1002	966
1	x40, 1x70*	396	710	-	-	1106	1070
1	x40, 1x80	396	816	-	-	1212	1176
1	x40, 1x90	396	916	-	-	1312	1276
3	3x30	306	306	306	-	918	882
2	x30, 1x40	306	306	396	-	1008	972
2	x30, 1x60	306	306	606	-	1218	1182
	2x30, 1x70*	306	306	710	-	1322	1286
	2x30, 1x80	306	306	816	-	1428	1392
2	2x30, 1x90	306	306	916	-	1528	1492
1	x30, 2x40	306	396	396	-	1098	1062
1	x30, 1x40, 1x60	306	396	606	-	1308	1272
	x30, 1x40, 1x70		396	710	-	1412	1376
	x30, 1x40, 1x80	306	396	816	-	1518	1482
1	x30, 1x40, 1x90	306	396	916	-	1618	1582
	2x40, 1x60	396	396	606	-	1398	1362
4	x30	306	306	306	306	1224	1188

measurements in mm Assembly kit (HEZ394301) for Domino



B: Dependent on the cut-out depth

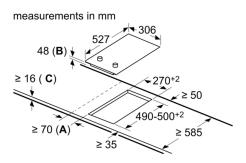
measurements in mm



When installing a Domino unit right next to a hob, an assembly kit (HEZ394301) is required.



Series 2, Electric Domino Hob, 30 cm, , PKF375CA1E



- A: Minimum distance from the hob cut-out to the wall.
 B: Recessed depth
 C: With fitted oven underneath min. 20, possibly more; see space requirements for the oven.