

Chimney

CE, Morocco, VDE

Serie | 6, Wall-mounted Extractor Hood, 90 cm, Stainless steel DWB097E51







Optional accessories

DHZ5345 : Standard recirculation kit

DHZ5346 : Standard odor filter (replacement)

The wall-mounted chimney hood: mount it on the wall, giving you complete freedom in your kitchen planning.

- Extraction rate: at 730 m3/h, it quickly ensures optimal kitchen air quality.
- Especially quiet: high performance at just 41 dB.
- **LED lighting:** for perfect, very energy-efficient illumination of the hob.
- Intensive speed setting with reset: automatically resets the hood to normal speed setting after 6 min..

Technical data

Approval certificates:

Typology:

Approval continuates.	CL, MOTOCCO, VDL
Length electrical supply cord (cm):	130
Height of the chimney (mm):	582-908/582-1018
Height of product, without chimney (mi	m): 46
Net weight (kg):	17.968
Type of control :	Electronic
Number of speed settings :	3-stage + 2 intensive
Maximum output air extraction (m3/h)	: 460
Boost position output recirculating (m3	s/h): 440.0
Boost position air extraction (m³/h) :	730
Number of lights :	3
Noise level (dB(A) re 1 pW) :	55
Diameter of air outlet (mm) :	120 / 150
Grease filter material :	Washable aluminium
Odour filter :	No
Operating Mode :	Convertible
Delay Shut off modes :	10M
Optional accessories : DHZ1223,	
DHZ1233, DHZ5345, DHZ5346, DSZ520	01. DSZ6240. DZZ0XX0P0
Type of lamps used :	LED
Total power of the lamps (W) :	9
Grease filter type :	Kassette
Connection Rating (W) :	139
Current (A) :	10
Voltage (V) :	220-240
Frequency (Hz) :	50; 60
Plug type :	Gardy plug w/ earthing
Installation typology :	Wall-mounted
Material body :	Stainless steel
Approval certificates :	CE, Morocco, VDE
Plug type:	Gardy plug w/ earthing
Dimensions of the product, with chimne	
Dimensions of the product, with crimine Dimensions of the packed product (in) :	
Net weight (lbs):	23.03 x 23.33 x 30.10
-	52
Gross weight (lbs) :	
_	d motor in hood chimney
No-return airflow flap :	Yes
Length electrical supply cord (cm):	130
Dimensions of the product, with chimne	
	328-1064 x 900.0 x 500.0
Dimensions of the packed product (HxV	
	585 x 650 x 970
Net weight (kg) :	17.968
Gross weight (kg) :	23.7





Serie | 6, Wall-mounted Extractor Hood, 90 cm, Stainless steel DWB097E51

The wall-mounted chimney hood: mount it on the wall, giving you complete freedom in your kitchen planning.

Design:

- 90 cm, Chimney extractor hood
- Brushed steel

Operating and power:

- Intensive op. revert dur.: 6 min.
- Twin channel high performance fan motor
- Extraction rate exhaust air according to EN 61591: max. normal use 460 $\rm m^3/h$ intensive 730 $\rm m^3/h$
- Additional noise insulation

Comfort and Safety:

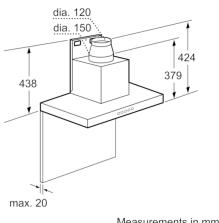
- Chimney extractor hood
- 90 cm wide
- Designed for wall mounted installation
- Suitable for ducted or recirculating operation
- Recirc. kit or clean air kit
- Chimney hood wall fixing syst.
- push button controls with 7-segment display
- Electronic controls via push button controls with 7-segment display
- Light dimmer function
- softlight dimmer function
- Removable metal grease filters, dishwasher safe
- grease- and charcoal filter
- Comfort:

Measures:

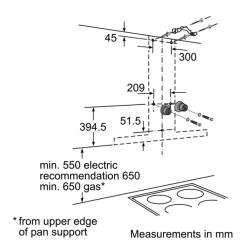
Technical information:

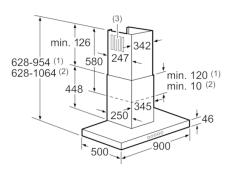


Serie | 6, Wall-mounted Extractor Hood, 90 cm, Stainless steel DWB097E51









- (1) Exhaust air
- (2) Circulated air
- (3) Air outlet install with vent at bottom for exhaust air

Measurements in mm

