MC30WS **30-INCH SPEED OVEN**

MASTERPIECE® SERIES











FEATURES & BENEFITS

- A microwave and a convection oven for a variety of cooking options including convection bake and broil.
- 36 Cook $\mathsf{Smart}^{\scriptscriptstyle\mathsf{TM}}$ automatic cooking programs offer faster cooking times for your convenience
- 10 levels of microwaveable power with a kitchen timer and panel lock setting
- Specially crafted gray glass on stainless steel for a luxurious look and finish
- Designed for flexibility standard or flush installation into kitchen cabinets



GENERAL PROPERTIES	
Cavity Color	Stainless Steel
Microwave Power (W)	1000 W

Modes

36 Cook Smart™ Auto Programs (Including True C Keep Warm, Frozen Foods) + Microwave	Convection, Hi & Lo Broil
OVEN PERFORMANCE	
Bake Element Wattages	600 W
Broil Element Wattages	1,750 W
Convection Element Wattages	1,700 W
CAPACITY	
Cavity Capacity (cu. ft.)	1.6 cu. ft.
TECHNICAL DETAILS	
Watts (W)	3,840 W
Circuit Breaker (A)	16 A
Volts (V)	208 or 240 V
Frequency (Hz)	60 Hz
Plug Type	4 wire fixed connection
Power Cord Length (in.)	48"
DIMENSIONS & WEIGHT	
Overall Appliance Dimensions (HxWxD) (in.)	19 ⁵ /8" × 29 ³ /4" × 22 ³ /8"
Required Cutout Size (HxWxD) (in) – Standard Install	19 1/4 " x 28 1/2 " x 22"
Required Cutout Size (HxWxD) (in) – Flush Install	20 1/8 " x 30" x 23 1/2 "
Oven Overall Interior Dimensions (HxWxD) (in.)	9 7/8" x 16 1/2" x 16 1/2"
Turntable Diameter (in.)	12 3/4"
Turntable Diameter (in.) – Ceramic Cookware Max.	12 1/2"
Rack – Rectangular Cookware Max.	15" x 12"

ACCESSORIES (INCLUDED)

Net Weight (lbs)

Metal turntable, cooking rack, ceramic cooking tray

WARRANTY	
Limited Warranty, Entire Appliance, Parts and Labor	2 Year

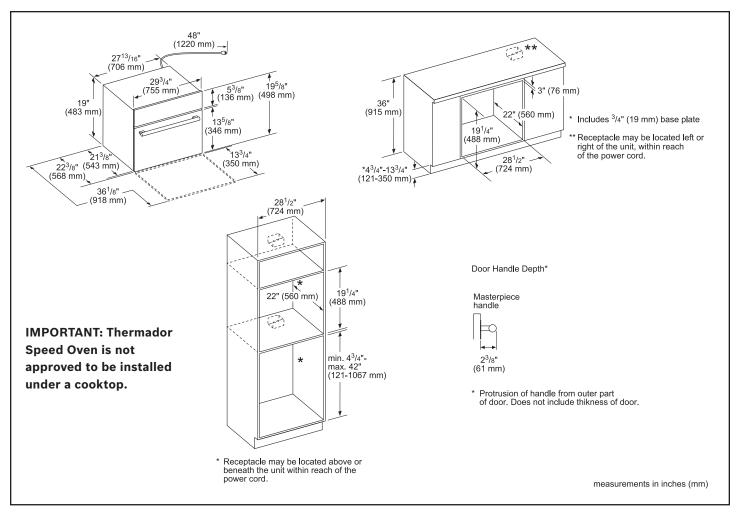
96 lbs.

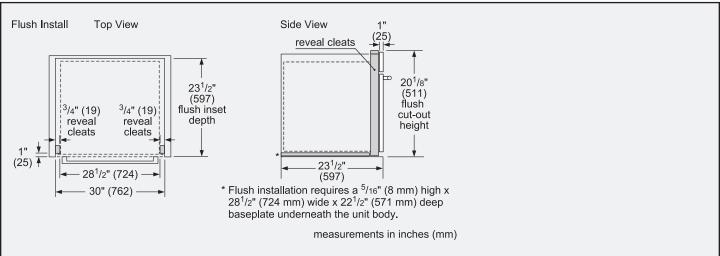
Page 1 of 3 10 / 18

MASTERPIECE® SERIES



INSTALLATION DETAILS

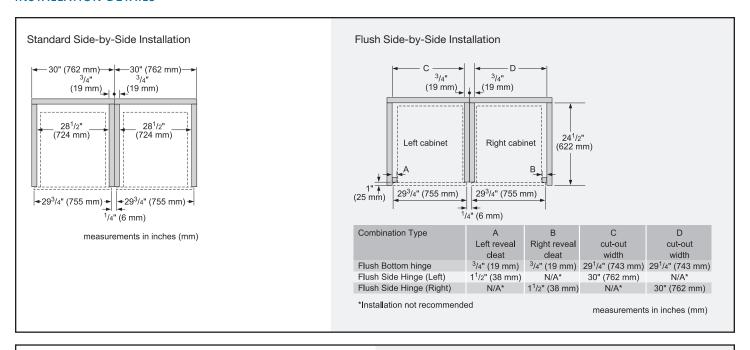


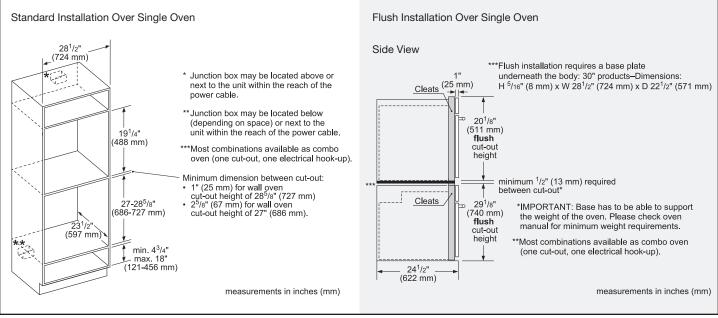


Page 2 of 3



INSTALLATION DETAILS





These warranties give you specific legal rights and you may have other rights that vary from state to state. Full warranty and limited warranty from date of installation. For complete warranty details, refer to your Use & Care manual, or ask your dealer.

Specifications are for planning purposes only. Refer to installation instructions and consult your countertop supplier prior to making counter opening. Consult with a heating and ventilation engineer for your specific ventilation requirements. For the most detailed information, refer to installation instructions accompanying product or write to Thermador indicating the model number. Specifications are correct at time of printing. Thermador reserves the right to change product specifications or design without notice. Some models are certified for use in Canada. Thermador is not responsible for products that are transported from the U.S. for use in Canada.

1 800 735 4328 | USA THERMADOR.COM | CANADA THERMADOR.CA | ©2018 BSH HOME APPLIANCES CORPORATION. ALL RIGHTS RESERVED.

Page 3 of 3 10 / 18