

Series 6, Washer dryer, 7/4 kg WKD28543GB







WMZ2200 Floor securing component

WMZ2380 Extension for cold water inlet /Aquastop

With AutoDry: reliably washes your laundry and gently dries it to exactly the degree of dryness you want.

- 7/4 kg load capacity: wash 7 kg, dry 4 kg.
- AutoDry: automatically dries to to your preferred level of dryness.
- Sportswear: ideal for washing and drying textiles like microfibre, functional fibres and synthetics.
- Quiet Wash: special wash programme which reduces the spin speed for a quieter environment.
- Quick 15': Quick wash cycle, washes up to 2 kg of laundry in just 15 min.

Energy Efficiency Class Wash/Dry cycle(Regulation):
Energy Efficiency Class Eco 40-60 programme (Regulation): E
Weighted energy consumption in kWh per 100 full Wash/Dry cycle266
kWh
Weighted energy consumption in kWh per 100 washing cycles of eco
40-60 programme:
Maximum capacity in kg in a Wash/Dry cycle:4.0
Maximum capacity in kg in a wash cycle:7.0
The water consumption of the full wash and dry cycle in liters per
cycle:
The water consumption of the eco programme in liters per cycle: 44 l
Duration of the full wash and dry cycle in hours and mins at rated
capacity: 5:30 h
Duration of eco 40-60 programme in hours and mins at rated
capacity: 2:50 h
• •
Spin-drying efficiency class of eco 40-60 programme:B
Spin-drying efficiency class of eco 40-60 programme:
Spin-drying efficiency class of eco 40-60 programme:
Spin-drying efficiency class of eco 40-60 programme:
Spin-drying efficiency class of eco 40-60 programme:
Spin-drying efficiency class of eco 40-60 programme:
Spin-drying efficiency class of eco 40-60 programme:
Spin-drying efficiency class of eco 40-60 programme:
Spin-drying efficiency class of eco 40-60 programme:
Spin-drying efficiency class of eco 40-60 programme:





Series 6, Washer dryer, 7/4 kg WKD28543GB

With AutoDry: reliably washes your laundry and gently dries it to exactly the degree of dryness you want.

Performance

- Energy Efficiency Class Wash and Dry¹: E
- Energy Efficiency Class Washing²: E
- Energy³ / Water⁴ Wash and Dry: 266 kWh / 68 litres
- Energy⁵ / Water⁶ Washing: 77 kWh / 44 litres
- Load capacity Wash and Dry / Washing: 1 4 kg / 1 7 kg
- Programme duration Wash and Dry / Washing: 5:30 h:min / 2:50 h:min
- Spin drying efficiency class: EU19_spin efficiency class: B
- Spin speed**: 600 1355 rpm
- Noise level: 72 dB (A) re 1 pW
- Noise efficiency class: A

Programmes/functions

- Special programmes: 30°C, 40°C, 60°C, cold wash option, Intensive, Prewash, Quick, Night Wash, Mixed Load, SportsWear, Super Quick 15, rinsing/spinning, fluff clean, Drain / Spin, Allergy +, Handwash/Wool, 40°C, Wool Programme, Delicates 30°C
- Special programme drying: fluff removal cycle

Key features

- Buttons: Start, Spin speed reduction, Change, menu, drying time, Temperature selection and 24 hour Ready in Start time delay

Additional features

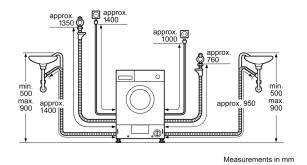
- AquaStop: Bosch home appliance with lifetime warranty against water damage*
- Large display for programme progress indication, temperature, spin speed, time remaining and 24 hours time delay, and indication of drying level
- Fully electronic control dial for all wash and special programmes
- Autodry function, Timed drying programmes
- AquaSpa wash system
- ActiveWater Plus: for highly efficient use of water even with small loads thanks to automatic load detection.
- Foam detection system
- Sensor electronics with safeguard monitoring system that adjusts load and distribution and programme settings to protect clothes
- Buzzer to indicate the end of cycle
- Child lock
- White door with 180° opening door
- Left hinged door
- Metal door catch
- Reload facility

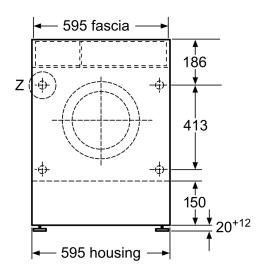
Technical Information

- adjustable base height: 16.5 cm
- adjustable base depth: 6.5 cm
- Dimensions (H x W x D): 82 x 59.5 x Appliance depth: 56 cm
- Height adjustment with cardanDrive
- Fully integrated

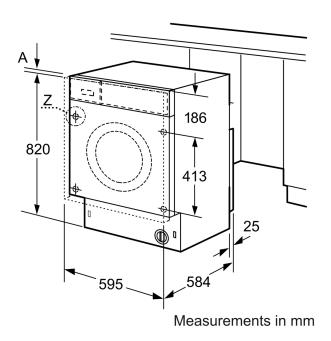
- ^{1 2} Scale of Energy Efficiency Classes from A to G
- 3 Energy consumption in kWh per 100 complete cycles (in Eco 40-60 programme)
- ⁴ Water consumption in litres per complete cycle (in Eco 40-60 programme)
- 5 Energy consumption in kWh per 100 washing cycles (in Eco 40-60 programme)
- ⁶ Weighted water consumption in litres per washing cycle (in Eco 40-60 programme)
- ⁷ Duration of Eco 40-60 programme, Wash and Dry cycle / Wash only cycle
- ** Values are rounded.
- * Please find warranty terms under: BSHM_BMRK_BL

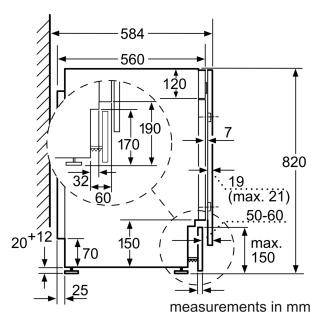
Series 6, Washer dryer, 7/4 kg WKD28543GB





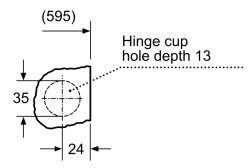
Measurements in mm







Z detail



Measurements in mm