

## Series 8, Built-in fully automatic coffee machine, Black, Removable water tank CTL7181B0



- **TFT-touchdisplay Pro**: Smooth slide and touch display for comfortable operation.
- **CoffeeWorld**: Discover the delicious taste of international coffee specialties.
- Favorites: Save up to 30 individual coffee preferences.
- AromaSelect: The perfect aroma profile for every individual taste.
- AutoMilk Clean: Automatic steam cleaning after every beverage for a properly cleaned milk system.

Built-in / Free-standing:Built-in
Frothing nozzle:No
Display:
Water protection system: No
Portion sizes:All cups
Dimensions:
Dimensions of the packed product (HxWxD): 550 x 560 x 660 mm
Min. required niche size for installation (HxWxD):449 x 558 x 376
mm
EAN code:
Fuse protection:10 A
Voltage:
Frequency:
Plug type: Gardy plug w/ earthing





## Series 8, Built-in fully automatic coffee machine, Black, Removable water tank CTL7181B0

#### Flavour

- warm milk, milk froth and hot water function
- aromaSelect 3 different aroma profiles (mild-balanced-distinctive)
- adjustable milk ratio for classic milk-mix beverages
- intelligent strength adjustment adaptive coffee management based on strength and size
- aromaDouble Shot less bitterness in large beverages due to two brewing processes

#### Convenience

- TFT-Touchdisplay Pro 6.8" TFT- color display with touch and slide functionality
- Favorites: save up to 30 personalised beverages
- height adjustable bevarage outlet (up to 15 cm (max) high glasses )
- oneTouch DoubleCup get two cups at the touch of a button
- 2.4 l removable water tank

### Performance

- ceramDrive high-quality grinder made of wear-resistant ceramic
- water pump with 19 bar pressure

#### Hygiene

- autoMilk Clean automatic steam cleaning after every drink
- calc'nClean combined descaling and cleaning program for less effort
- removable brewing unit for easy and hygienic cleaning
- dishwasher-proof: beverage outlet, drip tray and drip pans
- automatic reminder for cleaning, descaling or water filter change

#### Home Connect

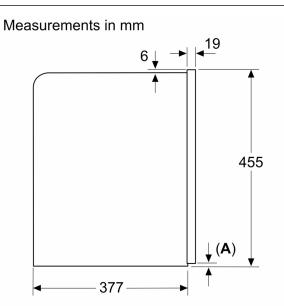
- remote control operate your appliance from everywhere
- additional coffee know-how
- software update always the newest software status
- online support
- Security: Security is of top priority at Home Connect. The Home Connect app has been tested and certified by TÜV IT. And the encrypted data transfer via Home Connect protocol protects against unauthorised access.
- integrated 0,7 l milk container
- 400 g bean container with aroma protection lid
- illuminated coffee outlet and stage
- adjustable grinding degree (multi-level)
- child lock

#### Accessories

- included accessories: 1 x test strip

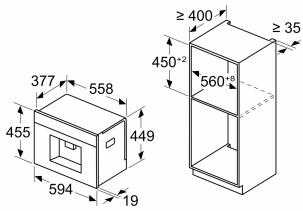


# Series 8, Built-in fully automatic coffee machine, Black, Removable water tank CTL7181B0



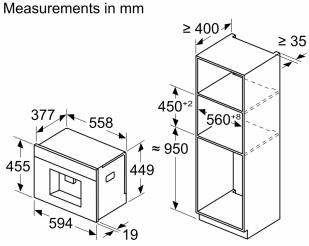
A: 7.5 mm

Measurements in mm



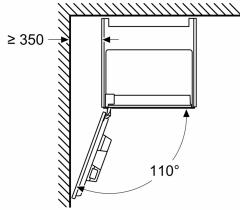
Bean and water containers are removed from the front

Recommended installation height 950–1450 mm



Bean and water containers are removed from the front Recommended installation height 950–1450 mm

### Measurements in mm Left corner installation



If using the 92° hinge limiter, the min. distance to the wall is only 100  $\,\rm mm$ 



Measurements in mm

