## **SIEMENS**

iQ700, Built-in compact oven with added steam and microwave function , Stainless steel CN678G4S1B





#### Included accessories

2 x combination grid 1 x universal pan

#### Optional accessories

HZ636000	Glass pan	
HZ632070	Multipurpose pan, anthracite enamelled	
HZ631070	Baking tray, anthracite enamelled	
HZ625071	Grill tray, anthracite enamelled	
HZ617000	Pizza pan, anthracite enamelled	
HZ327000	Baking stone	

# The compact oven with a height of 45 cm and a built-in microwave, pulseSteam function and sensors for optimum results.

- ✓ Microwave and pulseSteam functions: for a maximum of options.
- $\checkmark$  TFT Touchdisplay Plus: optimum readability and intuitive operation.
- ✓ roastingSensor and bakingSensor: detect the exact moment when your food is done.
- $\checkmark$  activeClean: the automatic system for effortless cleaning.
- ✓ Meals (automatic programs): guaranteed success for numerous dishes.

#### Features

#### **Technical Data**

Type of micro-wave oven : MW-Combi Type of control : Electronic Color / Material Front : Stainless steel Dimensions of the product (mm) : 455 x 594 x 548 Cavity dimensions (mm) : 237.0 x 480 x 392.0 Length electrical supply cord (cm) : 150 Net weight (kg) : 41.729 Gross weight (kg) : 44.0 EAN code : 4242003681213 Maximum micro-wave power (W) : 900 Connection Rating (W) : 3600 Current (A) : 16 Voltage (V) : 220-240 Frequency (Hz) : 60; 50 Plug type : no plug



# SIEMENS

### iQ700, Built-in compact oven with added steam and microwave function, **Stainless steel** CN678G4S1B

#### **Heating Functions**

- Compact oven with microwave with 15 heating methods:
- 4D HotAir
- 4D HotAir Eco
- Top/ bottom heating
- Top/bottom heating Eco
- Hot air grilling
- Full width grill
- Half width grill
- Pizza setting
- coolStart (deep-frozen food special)
- Bottom heating
- Intensive heat
- Low temperature cooking
- Plate warming setting
- Drying
- Keep Warm
- Additional heating methods with steam: Reheating, Dough Proving
- Additional heating methods with microwave: Pure microwave,
- Combination microwave and conventional oven
- Temperature range 30 °C 300 °C
- Max. Power: 900 W; 5 Microwave power settings (90 W, 180 W, 360 W,600 W,900 W) with Inverter (MW)
- Cavity volume: 45 net usable litres

#### Design

- Rotary Control
- Anthracite enamel cavity with 3 shelf levels

#### Cleaning

- activeClean® automatic self-cleaning function with automatic safety door lock
- Microwave top door

### Convenience

- 5.7" TFT touchDisplay Plus
- Temperature proposal
- Actual temperature display
- Actual temperature display
- Sabbath setting
- Additional functions:
- Descaling program
- Drying function
- Meals (automatic programs)
- roastingSensor with three measuring points
- bakingSensor
- Electronic clock and timer
- Rapid heating-up
- LED lighting
- Large 1 litre water tank
- Water tank empty indicator
- · Location of the steam generator is outside of the cavity
- Integrated cooling fan
- Stainless-steel fan
- Info button
- Bar handle
- Hook-in racks / rails

• Cavity with shelf support rails, 1 level telescopic shelf, partially extendable, pyrolitic proof

2/3

### Accessories

• 2 x combination grid, 1 x universal pan

#### Safety and Environment

- Child lock for settings
- Automatic safety switch-off function

- Length of mains cable: 150 cm
- Total connected load electric: 3.6 KW
- Appliance dimensions (HxWxD): 455 mm x 594 mm x 548 mm
- Installation dimensions (HxWxD): 450 mm 455 mm x 560 mm -568 mm x 550 mm
- Please reference the built-in dimensions provided in the installation drawing

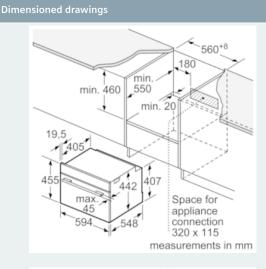
- Maximum door temperature 30° C
- door lock electronical

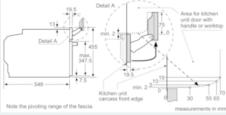
- Residual heat indicator
- start button
- door contact switch

### **Technical Info**

## **SIEMENS**

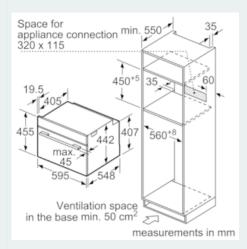
## iQ700, Built-in compact oven with added steam and microwave function , Stainless steel CN678G4S1B



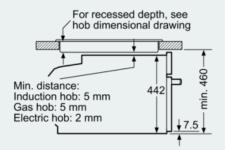


If the compact appliance will be installed underneath a hob, the following worktop thicknesses (including substructure if necessary) must be taken into acccount.

Hob type	min. worktop thickness	
	fitted	flush
Induction hob	42 mm	43 mm
Full surface Induction hob	52 mm	53 mm
Gas hob	32 mm	43 mm
Electric hob	32 mm	35 mm



Installation with a hob.



measurements in mm