

Series 6, built-in microwave, Stainless steel BFL524MS0M





1 x turntable

HEZ86D000 Steamer Cooker Accessory for Microwave

The built-in microwave for the 38 cm niche: use it for thawing, heating and perfect preparation of foods.

- AutoPilot 7: every dish is a perfect success thanks to 7 pre-set automatic programmes.
- \bullet $\mbox{\bf Pop-out}$ $\mbox{\bf controls}:$ for an easy to clean front.
- Stainless steel interior: easy to clean interior thanks to smooth surfaces and no sharp edges.
- **Electronical door opening**: comfortable door opening just with a fingertip on the sensor button.
- Triple Distribution Turntable Disk provides improved distribution of microwave energy for more even cooking.

Addtional function:	,
Type of control:	Electronic
Dimensions:	382x594x317 mm
Cavity dimensions:	201 x 308 x 282 mm
Length electrical supply cord:	130.0 cm
Net weight:	16.2 kg
Gross weight:	18.2 kg
Max. microwave power level:	800 W
Number of Power Levels:	5
Turntable:	Yes
Cavity material:	Stainless steel
Door opening:	Button
Clock:	Yes
Included accessories:	1 x turntable
Height of the appliance:	382 mm
Width of the appliance:	594 mm
Depth of the product:	317 mm
Max. microwave power level:	800 W
Connection rating:	1270 W
Fuse protection:	10 A
Voltage:	230-240 V
Frequency:	50 Hz
Plug type:	GB plug
Required cutout/niche size for installation (in):x	
Dimensions of the packed product:	16.92 x 15.15 x 25.19
Net weight:	
Gross weight:	40.000 lbs
•	





Series 6, built-in microwave, Stainless steel BFL524MS0M

The built-in microwave for the 38 cm niche: use it for thawing, heating and perfect preparation of foods.

Microwave and Heating System

- Cavity volume: 20 l

Design:

- stainless steel cavity

Comfort:

- LED
- electronic clock
- User-friendly electronics: extremely
- easy and comfortable operation
- automatic programming, 7
- 4 defrost and 3 cooking programmes in microwave function
- memory function (1 setting)
- LED light
- Turn table 25.5 cm Glass
- side opening door, hinge left

Accessory:

- 1 x turntable

Environment and Safety:

- Safety switch
- door contact switch
- Integral cooling fan

Technical Info:

- Length of mains cable: 130 cm
- Total connected load electric: 1.27 KW
- Nominal voltage: 230 240 V
- Can be built in a 60 cm wall cupboard (at least 30cm deep)

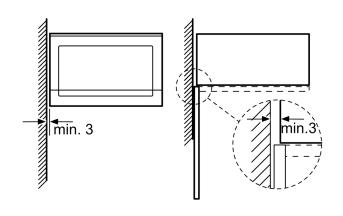
Dimensions:

- Appliance dimension (hxwxd): 382 mm x 594 mm x 317 mm
- Niche dimension (hxwxd): 362 mm 365 mm x 560 mm 568 mm x 300 mm
- "Please reference the built-in dimensions provided in the installation drawing"
- Max. Power: 800 W; 5 Microwave power settings: 90 W, 180 W, 360 W, 600 W, 800 W
- Rotary Control, Pop-out controls, Touch control
- Open Button, electric
- Touch key operation

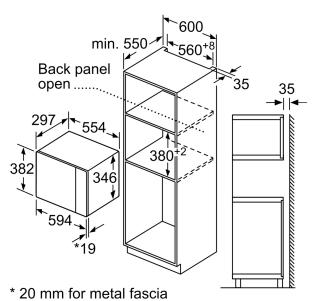


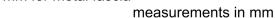
Series 6, built-in microwave, Stainless steel BFL524MS0M

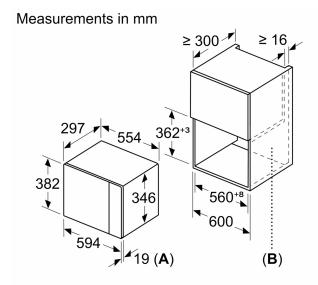
Microwave, corner installation



Measurements in mm







A: 20 mm for metal fascia **B**: Back panel open

