

PROFESSIONAL SERIES, STANDARD-DEPTH, PORCELAIN COOKTOP SURFACE









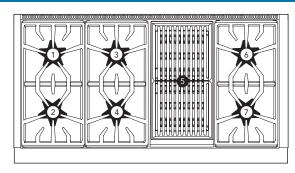
FEATURES & BENEFITS

- ★ The Star® Burner delivers superior flame spread for more even heating
- ExtraLow® feature provides a wide range of temperature control, perfect for simmering delicate sauces
- ★ Superfast 2.5-hour self-clean mode-fastest in the industry
 - Superior grilling results, thermostatically controlled for even heating
 - Powerful third element convection for cooking on multiple levels

TECHNICAL DETAILS				
Circuit Breaker	50 A			
Volts	240 / 208 V, 60Hz 4 Wire			
Energy Source	Gas and Electric			
Plug Type USA	No Plug			
Power Cord Length	Purchase Separately			
Gas Supply	3/4"			
WARRANTY				
Limited Warranty, Entire Appliance, Parts and Labor	2 Year			

SEE PAGE 2 FOR INCLUDED AND OPTIONAL ACCESSORIES

RANGETOP



Total number of cooktop Burners	6 + Grill		
1 – Power of Back Left Burner BTU	15,000 and XLO		
2 – Power of Front Left Burner BTU	18,000 and XLO		
3 – Power of Back Center Burner BTU	15,000		
4 – Power of Front Center Burner BTU	18,000		
5 – Power of Center 12" Electric Grill	1,630 W (6-Pass 2x)		
6 – Power of Back Right Burner BTU	15,000		
7 – Power of Front Right Burner BTU	18,000		
OVEN			

OVEN	
Oven Capacity Lg. / Sm.	4.4 / 2.4 cu. ft.

Cooking Modes, Lg. Oven

Bake, Convection Bake, True Convection, Convection Roast, Roast, Convection Broil, Broil

Cooking Modes, Sm. Oven

Bake, Keep Warm, Broil, Proof

Sabbath Lg. / Sm.	Yes / Yes		
Self-Clean Lg. / Sm.	Yes / Yes		
Telescopic Rack(s) Lg. / Sm.	3/1		
Interior Lights Lg. / Sm.	2/1		
Bake Power Lg. / Sm. 2,000 W / 1,400			
Broil Power Lg. / Sm. 4,000 W / 2,600			
Convection Power	2,750 W Lg. Oven Only		
Home Connect™ (Wi-Fi Enabled)	Yes, Large Oven Only		
Lg. Cavity Interior Dimensions (HxWxD)	16 1/4 " x 25" x 18 5/8 "		
Lg. Cavity Usable Dimensions (HxWxD)	12" x 22 3/8" x 16 5/8"		
Sm. Cavity Interior Dimensions (HxWxD)	16 3/8 " x 13 1/4 " x 19"		
Sm. Cavity Usable Dimensions (HxWxD)	12" x 10 7/8 " x 16"		

DIMENSIONS & WEIGHT	
Overall Appliance Dimensions (HxWxD)	35 3/4" - 36 3/4" x 47 15/16" x 24 5/8"
Required Cutout Size (HxWxD)	35 3/4 " – 36 3/4 " × 48" × 24"
Net Weight	582 lbs.



Page 1 of 5 10 / 21



PROFESSIONAL SERIES, STANDARD-DEPTH, PORCELAIN COOKTOP SURFACE

ACCESSORIES (INCLUDED)

3 Telescopic Racks, 1 Sm. Telescopic Rack, Meat Probe, 1 Lg. Broil Pan, 1 Sm. Broil Pan, Island Trim

ACCESSORIES (OPTIONAL)



PABRICKBKW

Flat Ceramic Briquettes with Basket



PWOKRINGHC

Wok Ring



PAGRIDDLE

Professional Griddle, Sits on Top of Grates Over 2 Star Burners, High-Release Coating



PA12LCVRN

12" Professional Indoor Grill Cover



PARKB48CHY

Metallic Blue Knob Kit

PAALTKITHW

High Altitude Kit, Natural Gas Pro Harmony Ranges, 5,400 ft. to 10,200 ft.

Contact Customer Support

High Altitude Kit, Gas or Dual-Fuel Pro Harmony Ranges Connected to LP Gas, $10,000 \; \text{ft.}$ to $10,200 \; \text{ft.}$



PABRICKW

Flat Ceramic Briquettes without Basket



PA12CHPBLK

Chopping Block / Cutting Board



PAGRIDDLEW

12" Pro Griddle Plate (for Briquette Grill Models), Fusion Coating



PA48WLBH

Pro Harmony 7" Low Backguard*



PALPKITHW

LP Conversion Kit, Pro Harmony Dual Fuel Models with

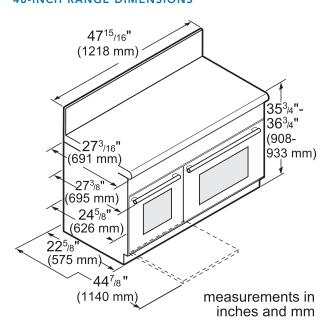
Page 2 of 5 10 / 21

^{*}Models PCG305xx, PRD305xx, PRD606xx, PRG305xx, PRG305xx, PRG304xx and PRD304xx are suitable for 0" rear clearance to combustible surfaces. All other models: when using the included Island Trim a minimum 6" (152 mm) rear clearance is required to a combustible surface. When installing against a combustible surface, a Thermador® Low Backguard is required for a 0" rear clearance to the combustible surface. A Thermador Low Backguard must be purchased separately. A rear clearance to a surface covered in a noncombustible material (metal, ceramic tile, brick, marble, or stone) is 0" when using the included Island Trim. Clearances of less than 6" (152 mm) should be approved by the local codes and/or by the local authority having jurisdiction. Clearances from non-combustible materials are not part of the ANSI Z21.1 scope and are not certified by CSA.

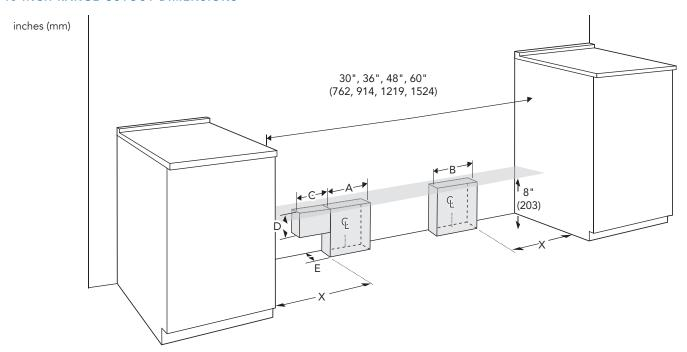
PROFESSIONAL SERIES, STANDARD-DEPTH, PORCELAIN COOKTOP SURFACE



48-INCH RANGE DIMENSIONS



48-INCH RANGE CUTOUT DIMENSIONS



Range model	Gas zone A	Electric zone B	Х	С	D	E
All Harmony series	4'' (102)	6'' (152)	5'' (127)	N/A	N/A	2" (51)
36"/ 48" Grand series	4'' (102)	6'' (152)	8" (203)	4'' (102)	3'' (76)	2'' (51)
60" Grand series	4'' (102)	6'' (152)	8'' (203)	4'' (102)	3'' (76)	1'' (25)

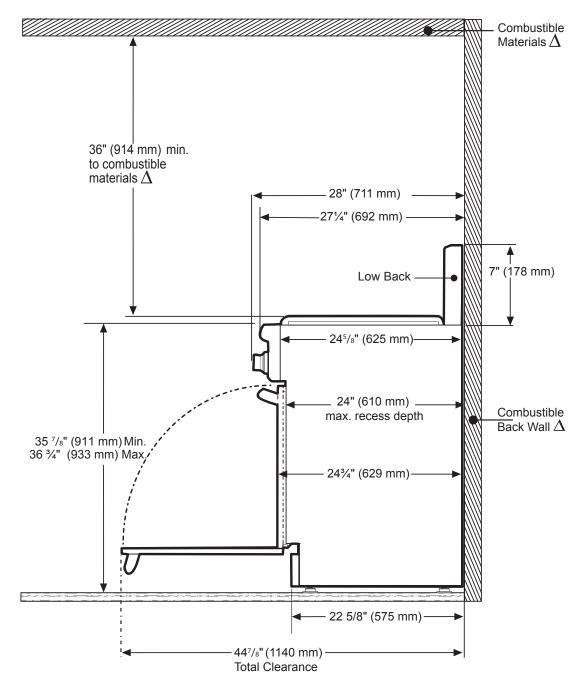
Page 3 of 5 10 / 21



PROFESSIONAL SERIES, STANDARD-DEPTH, PORCELAIN COOKTOP SURFACE

48-INCH RANGE DIMENSIONS AND CLEARANCE REQUIREMENTS WITH "LOW BACK"

NOTE: A 36-inch minimum clearance is required between the top of the cooking surface and the bottom of an unprotected cabinet. A 30-inch clearance can be used when the bottom of the wood or metal cabinet is protected by not less than 1/4 inch of a flame retardant material covered with not less than No. 28 MSG sheet steel, 0.015 inch (0.4 mm) thick stainless steel, 0.024 inch (0.6 mm) aluminum, or 0.020 inch (0.5 mm) thick copper.



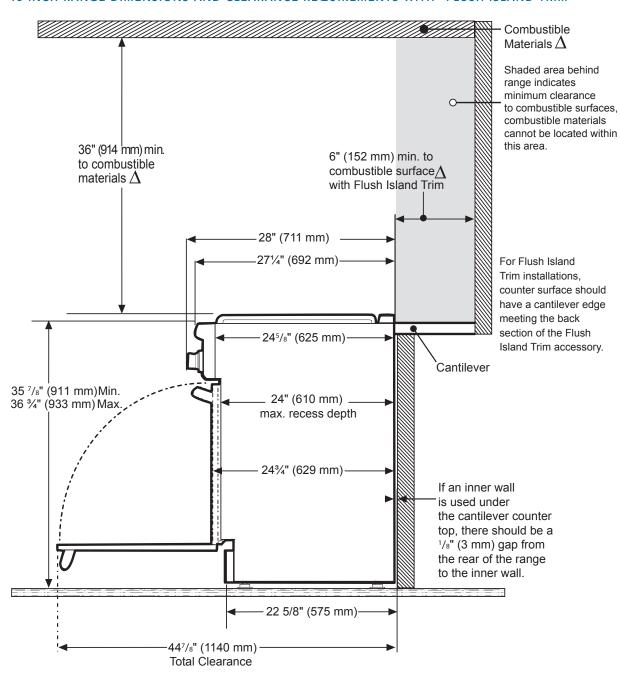
⚠ As defined in the "National Fuel Gas Code" (ANSI Z223.1, Current Edition).
Clearances from non-combustible materials are not part of the ANSI Z21.1
scope and are not certified by CSA. Clearances of less than 6" (152 mm)
must be approved by the local codes and/or by the local authority having jurisdiction.

Page 4 of 5 10 / 21



PROFESSIONAL SERIES, STANDARD-DEPTH, PORCELAIN COOKTOP SURFACE

48-INCH RANGE DIMENSIONS AND CLEARANCE REQUIREMENTS WITH "FLUSH ISLAND TRIM"



 Δ As defined in the "National Fuel Gas Code" (ANSI Z223.1, Current Edition). Clearances from non-combustible materials are not part of the ANSI Z21.1 scope and are not certified by CSA. Clearances of less than 6" (152 mm) must be approved by the local codes and/or by the local authority having jurisdiction.

These warranties give you specific legal rights and you may have other rights that vary from state to state. Limited warranty from date of purchase. For complete warranty details, refer to your Use & Care manual, or ask your dealer.

Specifications are for planning purposes only. Refer to installation instructions and consult your countertop supplier prior to making counter opening. Consult with a heating and ventilation engineer for your specific ventilation requirements. For the most detailed information, refer to installation instructions accompanying product or write to Thermador indicating the model number. Specifications are correct at time of printing. Thermador reserves the right to change product specifications or design without notice. Some models are certified for use in Canada. Thermador is not responsible for products that are transported from the U.S. for use in Canada.

18007354328 | USA THERMADOR.COM | CANADA THERMADOR.CA | ©2021 BSH HOME APPLIANCES CORPORATION. ALL RIGHTS RESERVED.

Page 5 of 5 10 / 21