T24IW901SP 24-INCH BUILT-IN WINE PRESERVATION COLUMN FREEDOM® COLLECTION, PANEL-READY





Us Home Connect

FEATURES & BENEFITS

- Freedom® Hinge enables true flush design
- Auto Door Opening provides the opening of the door with just a slight push or pull
- Three Independent Temperature Zones for your complete collection
- Smooth Filtered Lighting for clear and easy viewing of all product
- TFT control panel managing all your columns functions
- Sleek clean design for the perfect symmetry when paired with additional columns

| GENERAL PROPERTIES | |
|--|---|
| Home Connect™ (Wi-Fi Enabled) | Yes |
| Panel Ready | Yes |
| Reversible Door Swing | Yes |
| SoftClose® Door | Yes* |
| Carbon Air Filter | Yes |
| Lighting | LED Sidewall and Theater Lighting |
| Number of Shelves | 11 |
| Number of Slide-out Shelves | 8 |
| Shelf Material | Wenge Wood / Aluminum Frame |
| Full Extension Drawers @ 115° Door Opening Angle | Yes |
| Full Extension Drawers @ 90° Door Opening Angle | Yes |
| Presenter Shelf with Light | Yes |
| Portable Aluminum Wine Presenter | Yes |
| Type of Glass Door | Tempered and UV-protective |
| Number of Temperature Zones | 3 |
| Door Open Alarm | Yes |
| Open Door Assist | Yes |
| Special Modes | Sabbath, Economy, Vacation |
| CAPACITY | |
| Bottle Capacity (750 ml) | 92 |
| Bottle Capacity (750 ml) with Additional Accessory Shelf (Sold Separately) | 99 |
| TEMPERATURE RANGES | |
| | |
| Zone 1 (Upper Zone) | 41°F (5°C) to 68°F (20°C) |
| Zone 1 (Upper Zone) Zone 2 (Middle Zone) | (20°C) 41°F (5°C) to 68°F (20°C) |
| Zone 2 (Middle Zone) Zone 3 (Lower Zone) | (20°C) 41°F (5°C) to 68°F |
| Zone 2 (Middle Zone) Zone 3 (Lower Zone) | (20°C) 41°F (5°C) to 68°F (20°C) 41°F (5°C) to 68°F |
| Zone 2 (Middle Zone) Zone 3 (Lower Zone) | (20°C) 41°F (5°C) to 68°F (20°C) 41°F (5°C) to 68°F |
| Zone 2 (Middle Zone) Zone 3 (Lower Zone) TECHNICAL DETAILS Watts (W) Current (A) | (20°C) 41°F (5°C) to 68°F (20°C) 41°F (5°C) to 68°F (20°C) |
| Zone 2 (Middle Zone) Zone 3 (Lower Zone) TECHNICAL DETAILS Watts (W) Current (A) Volts (V) | (20°C) 41°F (5°C) to 68°F (20°C) 41°F (5°C) to 68°F (20°C) 350 W |
| Zone 2 (Middle Zone) Zone 3 (Lower Zone) TECHNICAL DETAILS Watts (W) Current (A) Volts (V) Frequency (Hz) | (20°C) 41°F (5°C) to 68°F (20°C) 41°F (5°C) to 68°F (20°C) 350 W 15 A 110-120 V 60 Hz |
| Zone 2 (Middle Zone) Zone 3 (Lower Zone) TECHNICAL DETAILS Watts (W) Current (A) Volts (V) Frequency (Hz) Power Cord Length (in.) | (20°C) 41°F (5°C) to 68°F (20°C) 41°F (5°C) to 68°F (20°C) 350 W 15 A 110-120 V 60 Hz 118 |
| Zone 2 (Middle Zone) Zone 3 (Lower Zone) TECHNICAL DETAILS Watts (W) Current (A) Volts (V) Frequency (Hz) Power Cord Length (in.) Plug Type | (20°C) 41°F (5°C) to 68°F (20°C) 41°F (5°C) to 68°F (20°C) 350 W 15 A 110-120 V 60 Hz |
| Zone 2 (Middle Zone) Zone 3 (Lower Zone) TECHNICAL DETAILS Watts (W) Current (A) Volts (V) Frequency (Hz) Power Cord Length (in.) Plug Type DIMENSIONS & WEIGHT | (20°C) 41°F (5°C) to 68°F (20°C) 41°F (5°C) to 68°F (20°C) 350 W 15 A 110-120 V 60 Hz 118 120V-3 Prong |
| Zone 2 (Middle Zone) Zone 3 (Lower Zone) TECHNICAL DETAILS Watts (W) Current (A) Volts (V) Frequency (Hz) Power Cord Length (in.) | (20°C) 41°F (5°C) to 68°F (20°C) 41°F (5°C) to 68°F (20°C) 350 W 15 A 110-120 V 60 Hz 118 120V-3 Prong |
| Zone 2 (Middle Zone) Zone 3 (Lower Zone) TECHNICAL DETAILS Watts (W) Current (A) Volts (V) Frequency (Hz) Power Cord Length (in.) Plug Type DIMENSIONS & WEIGHT | (20°C) 41°F (5°C) to 68°F (20°C) 41°F (5°C) to 68°F (20°C) 350 W 15 A 110-120 V 60 Hz 118 120V-3 Prong |
| Zone 2 (Middle Zone) Zone 3 (Lower Zone) TECHNICAL DETAILS Watts (W) Current (A) Volts (V) Frequency (Hz) Power Cord Length (in.) Plug Type DIMENSIONS & WEIGHT Appliance Dimensions (H x W x D) (in.) | (20°C) 41°F (5°C) to 68°F (20°C) 41°F (5°C) to 68°F (20°C) 350 W 15 A 110-120 V 60 Hz 118 120V-3 Prong 83 3/4"** x 23 3/4" x 24 |
| Zone 2 (Middle Zone) Zone 3 (Lower Zone) TECHNICAL DETAILS Watts (W) Current (A) Volts (V) Frequency (Hz) Power Cord Length (in.) Plug Type DIMENSIONS & WEIGHT Appliance Dimensions (H x W x D) (in.) Required Cutout Size (H x W x D) (in.) | (20°C) 41°F (5°C) to 68°F (20°C) 41°F (5°C) to 68°F (20°C) 350 W 15 A 110-120 V 60 Hz 118 120V-3 Prong 83 3/4"** x 23 3/4" x 24 84" x 24" x 25" |
| Zone 2 (Middle Zone) Zone 3 (Lower Zone) TECHNICAL DETAILS Watts (W) Current (A) Volts (V) Frequency (Hz) Power Cord Length (in.) Plug Type DIMENSIONS & WEIGHT Appliance Dimensions (H x W x D) (in.) Required Cutout Size (H x W x D) (in.) Net / Gross Weight (lbs) | (20°C) 41°F (5°C) to 68°F (20°C) 41°F (5°C) to 68°F (20°C) 350 W 15 A 110-120 V 60 Hz 118 120V-3 Prong 83 3/4"** x 23 3/4" x 24 84" x 24" x 25" |

*To verify if you have a refrigeration unit with Soft-Close capability please contact our customer team by calling 1-800-735-4328. **Height adjustable + / -1/2* (+ / -13 mm)

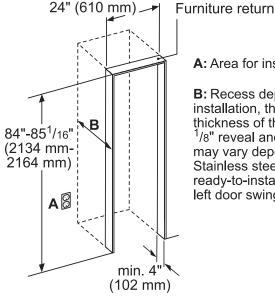
T24IW901SP 24-INCH BUILT-IN WINE PRESERVATION COLUMN FREEDOM® COLLECTION, PANEL-READY



| WARRANTY | |
|---|------------------|
| Limited, Entire Appliance, Parts and Labor on Any Part of the Refrigerator that Fails Because of a Manufacturing Defect | 2 Year |
| Limited Warranty for Sealed Refrigeration System*; Parts and Labor | 3rd to 6th Year |
| Limited Warranty for Sealed Refrigeration System*; Parts Only | 7th to 12th Year |
| Limited Warranty for Stainless Steel Rust-Through | Lifetime |

*Sealed refrigeration system includes compressor, evaporator, condenser, dryer / strainer and connection tubing

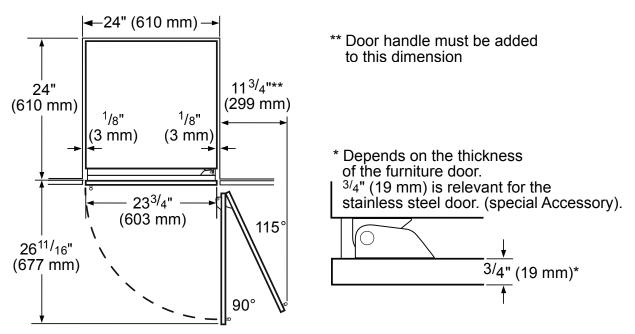
CUTOUT DIMENSIONS



A: Area for installation of power connection.

B: Recess depth depends on kitchen design. For a flush installation, the depth needs to be at least 24 inches plus the thickness of the door panel. Panel dimensions based on a standard ¹/8" reveal and 4 inch toe kick. Custom panel dimensions may vary depending on kitchen reveals and toe kick. Stainless steel models contain a panel-ready base unit, ready-to-install stainless steel door(s) with a right or left door swing and handle(s).

TOP VIEW CLEARANCE



T24IW901SP 24-INCH BUILT-IN WINE PRESERVATION COLUMN FREEDOM® COLLECTION, PANEL-READY

24"

(610 mm)

PRODUCT AND PANEL DIMENSIONS

233/4"

(603 mm)-

(257 mm) variable between $2^{1/2}$ " (64 mm) and 33/4" (95 mm). 797/8" 84" (2029 mm) (2134 mm) 797/8" (2029 mm) 7¹/8" (181 mm) 213/16"-43/16" (72-106 mm) 23³/4" 10¹/8" (603 mm) (257 mm) 24" (610 mm) 4" (102 mm)

ACCESSORIES (OPTIONAL)

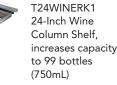
FLAT STAINLESS STEEL DOOR PANELS

24-Inch Flat Stainless Steel Door Panel

TFL24IW800 For use with Handle TFL24IW905 Handleless

NOTE: Handleless Panels should not be installed on units without the Soft-Close capability. If you are uncertain if you have a refrigeration unit with Soft-Close capability please contact our customer team by calling 1-800-735-4328.

WINE PRESERVATION SHELF





Choose between two options:

233/4"

(603 mm)

*33/4"

(95 mm)

*33/4"

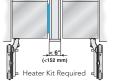
(95 mm)

 $10^{1}/8'$



HANDLES

MS36HNDL20 36-Inch Masterpiece® Series Handle



HEATRKIT20 - 13W @ 120V

Freedom[®] Heater Kit

When two appliances are installed side-by-side a sealing kit must be used. For combinations that involve a freezer column, this kit is included. For all other (non-traditional, i.e. two wine columns, two bottom freezers, etc.) side-by-side combinations or instances where any appliances are installed less than 6-inches (152 mm) apart from one another but not connected side-by-side, purchase this kit. This kit is recommended for use with any installation in areas that are subject to humidity, or located next to an outside wall.

These warranties give you specific legal rights and you may have other rights that vary from state to state. Full warranty and limited warranty from date of installation. For complete warranty details, refer to your Use & Care manual, or ask your dealer.

Specifications are for planning purposes only. Refer to installation instructions and consult your countertop supplier prior to making counter opening. Consult with a heating and ventilation engineer for your specific ventilation requirements. For the most detailed information, refer to installation instructions accompanying product or write to Thermador indicating the model number. Specifications are correct at time of printing. Thermador reserves the right to change product specifications or design without notice. Some models are certified for use in Canada Thermador is not responsible for products that are transported from the U.S. for use in Canada

1 800 735 4328 | USA THERMADOR.COM | CANADA THERMADOR.CA | ©2020 BSH HOME APPLIANCES CORPORATION. ALL RIGHTS RESERVED.

