



FEATURES & BENEFITS

- Suitable for wall or island applications
- Three fan speeds
- Auto function senses heat from the cooking surface and adjusts fan speeds
- Built-in 'clean filter' reminder light illuminates after 40 hours of operation
- Delayed shut-off tackles lingering odors for up to 10 minutes
- Dimmer lighting for a soft lighting effect
- Filter systems are highly efficient at capturing grease

ACCESSORIES (OPTIONAL)

25 ft. Blower Connector Cable - EXTNCB25

For use with the following Inline and Remote Blowers: VTR630P, VTR1030P, VTR1330P, VTI610P, VTI1010P

Custom Hood Liner NOTE: VCIN Custom Insert models include hood trim pieces. VCIN Custom Insert model installations that do not use the included trims may purchase the liner accessory to complete custom insert installation. Liner accessory adds 8 1/8" to overall width, and 4 1/8" to overall depth of appliance. See dimensional line drawings "WITH LINER" for more information	LINER236

Remote	Control	Pane	

Roofplates

RFPLT600P - For use with 600 CFM Remote Blower VTR630P

VCI2REMKS

RFPLT1000P - For use with 1000 CFM Remote Blower VTR1030P and 1300 CFM Blower VTR1330P

8" Wall Cap	WC8		
10" Wall Cap	WC10		
Roof Jack and Transition	RJ310		



Remote Control Panel

GENERAL PROPERTIES Operating Mode	Ducted
Number of Speed Settings	3-Stage
Motor Location	N/A
Number of Lights	2
Bulb Type	40 W - G9 Base
Total Power of the Lamps (W)	40 W
Damper Included	Yes
Grease Filter Material	Washable Stainless
	Steel
Grease Filter Type	Stainless-Steel Commercial Style Baffle Filter
TECHNICAL DETAILS	
Watts (W)	1,020 W
Current (A)	15 A
Volts (V)	120 V
Frequency (Hz)	60 Hz
Plug Type	Fixed Connection
Power Cord / Conduit Length (in)	Direct Wire at Junction Box
DIMENSIONS & WEIGHT	
Overall Appliance Dimensions (Width of Canopy Included) (HxWxD) (in)	12 13/16 " x 33 3/4 " x 22"
Required Distance Above Cooktop / Range Cooking Surface	30" Electric / 30" Gas
Diameter of Air Duct (in.) Top	10"
Net Weight (lbs)	54 lbs
ACCESSORIES (REQUIRED)	
Blower (Sold Separately)	
BLOWER OPTIONS	
Remote Blowers (Mounted to Roof or External Wall)	VTR630P - 600 CFM VTR1030P - 1000 CFM VTR1330P - 1300 CFM
line Blowers Iounted Between Kitchen and External Wall)	VTI610P - 600 CFM
	VTI1010P - 1000 CFM
Integrated Blower (Mounted in Hood)	VTN630N - 600 CFM
	VTN1030N - 1000 CFM
WARRANTY	·
Limited Warranty Parts and Labor	2 Year

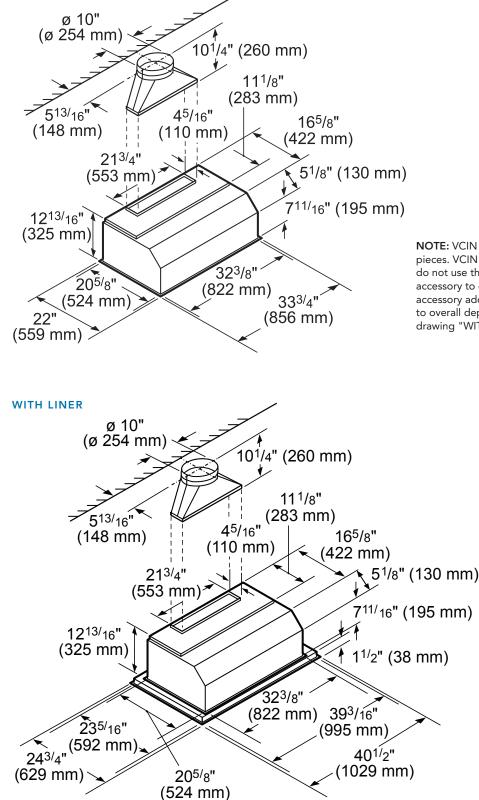
VCIN36JP **36-INCH CUSTOM INSERT**

PROFESSIONAL SERIES



HOOD DIMENSIONS

WITHOUT LINER



NOTE: VCIN Custom Insert models include hood trim pieces. VCIN Custom Insert model installations that do not use the included trims may purchase the liner accessory to complete custom insert installation. Liner accessory adds 8 1/8" to overall width, and 4 1/8" to overall depth of appliance. See dimensional line drawing "WITH LINER" for more information.



CUTOUT FOR INSERT WITHOUT LINER ACCESSORY

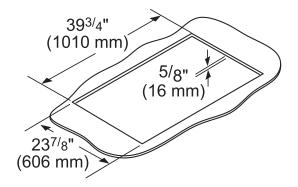
3215/16" (836 mm) 5/8" / (16 mm) 211/4" (540 mm)

⁵/16"

(8mm)

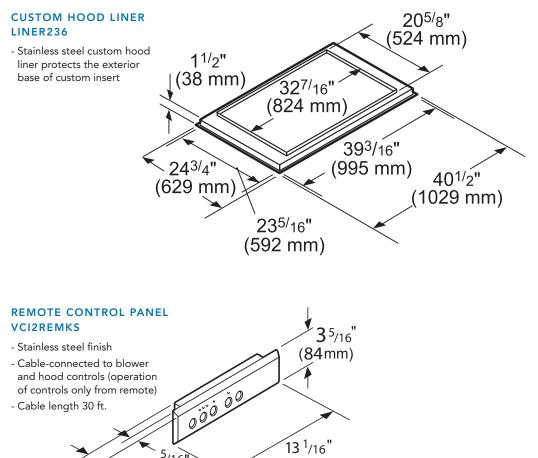
 $1^{1}/16^{"}$

(27 mm)



CUTOUT FOR INSERT WITH LINER ACCESSORY LINER236

OPTIONAL ACCESSORIES



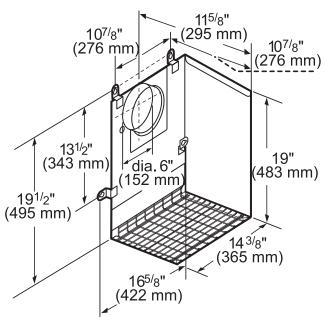
(332 mm)

measurements in inches and mm



REMOTE BLOWERS (MOUNTED TO ROOF OR EXTERNAL WALL)

VTR630P-600 CFM

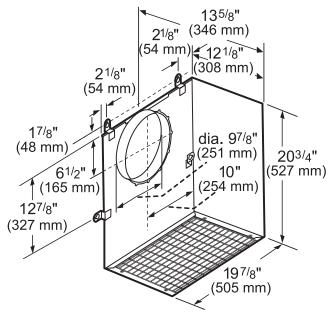


135/8" 21/8" (346 mm) (54 mm)**|€ 12**1/8" (308 mm) 21/8" (54 mm) 17/8" dia. 97/8" (48 mm) (251 mm) 203/4" 10" (527 mm) 6^{1/}2" (254 mm) (165 mm) 127/8" Ø (327 mm) 197/8" (505 mm)

measurements in inches and mm

measurements in inches and mm

VTR1330P-1300 CFM



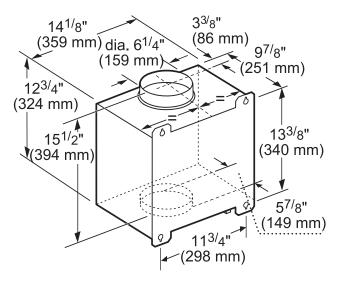
measurements in inches and mm

Page 4 of 7



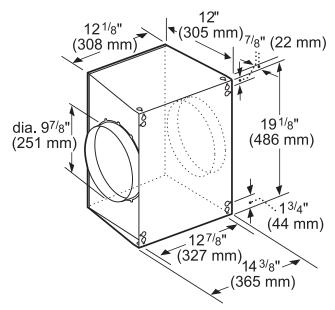
INLINE BLOWERS (MOUNTED BETWEEN KITCHEN AND EXTERNAL WALL)

VTI610P-600 CFM



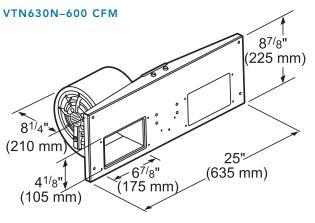
measurements in inches and mm

VTI1010P-1000 CFM

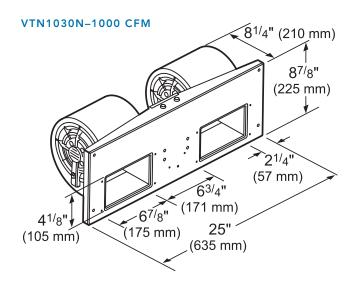


measurements in inches and mm

INTEGRATED BLOWERS (MOUNTED IN HOOD)



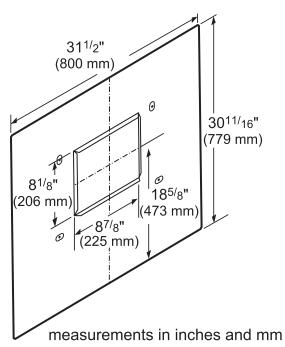
measurements in inches and mm





REMOTE BLOWER ACCESSORIES

ROOFPLATE-RFPLT600P



ROOFPLATE-RFPLT1000P

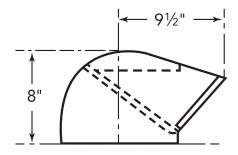
311/2" (800 mm) 0 3011/16" (779 mm) 10 16^{15/}16" 115/8" (295 mm) (430 mm) -**10**^{11/}16" Ł 0 (271 mm) measurements in inches and mm

EXTNCB25

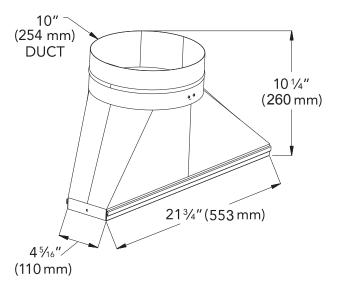
25 ft. Blower Connector Cable for use with the following Inline and Remote blowers: VTR630P, VTR1030P, VTR1330P, VTI610P, VTI1010P

ROOF JACK & TRANSITION

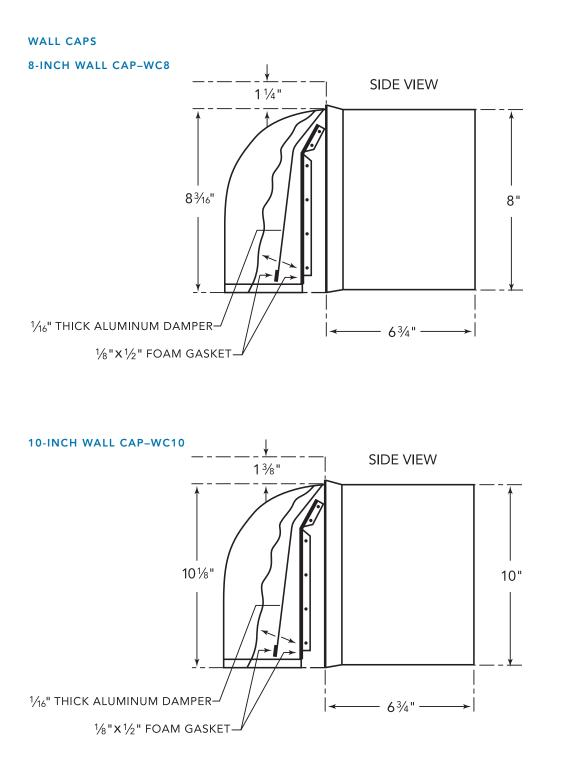
ROOF JACK-RJ310



TRANSITION







These warranties give you specific legal rights and you may have other rights that vary from state to state. Full warranty and limited warranty from date of installation. For complete warranty details, refer to your Use & Care manual, or ask your dealer.

Specifications are for planning purposes only. Refer to installation instructions and consult your countertop supplier prior to making counter opening. Consult with a heating and ventilation engineer for your specific ventilation requirements. For the most detailed information, refer to installation instructions accompanying product or write to Thermador indicating the model number. Specifications are correct at time of printing. Thermador reserves the right to change product specifications or design without notice. Some models are certified for use in Canada. Thermador is not responsible for products that are transported from the U.S. for use in Canada.

1 800 735 4328 | USA THERMADOR.COM | CANADA THERMADOR.CA | ©2017 BSH HOME APPLIANCES CORPORATION. ALL RIGHTS RESERVED.