30" Double Wall Oven Right Swing Door

Benchmark® Series - Stainless Steel HBLP651RUC





HBLP651RUC Stainless Steel

The Bosch wall oven features a SideOpening door for easier cavity access and a highresolution TFT user interface

Features & Benefits

SideOpening door offers better ergonomic access to the oven cavity.

The color TFT control panel with SteelTouch™ buttons is easy to use.

A full-extension telescopic rack offers safe access to the oven cavity.

Convection Multi-Rack combines a third heating element with a back fan for even browning and time savings by using multiple racks at one time.

The wall oven is designed to be installed flush with cabinetry.

Bosch wall ovens are compatible with most competitors' cutouts.

| General Properties | |
|---|---|
| Oven modes – upper cavity | Bake, Variable Broil (hi & low), Roast, Warm, Sabbath, Proof Dough, Convection Broil, Convection Roast, Pizza, Convection Multi- Rack, Convection Conversion, AutoProbe, Fast Preheat, EcoChef, Speed Convection (Frozen Foods) |
| Oven modes – lower cavity | Identical to Upper Cavity (Exception: Lower Cavity Does not Feature Temperature Probe and EcoChef) |
| Cleaning type – upper cavity | Self Clean |
| Cleaning type – lower cavity | Self Clean |
| Telescopic rack | 1 |
| Illumination type – upper / lower cavity | Halogen |
| Interior lights – upper cavity | 2 |
| Interior lights – lower cavity | 2 |
| Oven Performance | |
| Bake / broil element – upper cavity | 2,400 / 3,800 W |
| Convection element – upper cavity | 2,000 W |
| Bake / broil element – lower cavity | 2,400 / 3,800 W |
| Convection element – lower cavity | 2,000 W |
| | |

| 9,125 W |
|--|
| |
| 40 A |
| 240 / 208 V |
| 60 Hz |
| 60" |
| Fixed Connection, No Plug |
| Electric |
| |
| 52 1/16" x 29 3/4" x 24 1/2" |
| 49 3/4" - 51 1/2" x 28 1/2" x 23 1/2" |
| 52 3/16" x 30 3/4" x 24 1/2" |
| 4.6 cu. ft. |
| 17 13/16" x 24 1/8" x 18" |
| 12 5/16" x 23 1/4" x 15 1/4" |
| 261 lbs |
| |
| |

Upper Oven: 1 Telescopic and 2 Standard Oven Racks, Temperature Probe, Broiler Pan Lower Oven: 3 Standard Oven Racks

Accessories—Optional







Accessories: To purchase Bosch accessories, cleaners & parts please visit www.bosch-home.com/us/store or call 1-800-944-2904 (Mon to Fri 5 am to 6 pm PST). Sat 6 am to 3 pm PST). Notes: All height, width and depth dimensions are shown in inches. BSH reserves the absolute and unrestricted right to change product materials and specifications, at any time, without notice. Consult the product's installation instructions for final dimensional data and other details prior to making cutout.

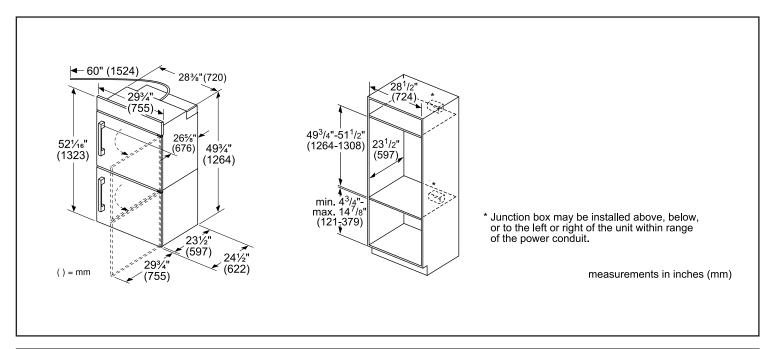
Warranties: Please see Use & Care manual or Bosch website for statement of limited warranty.

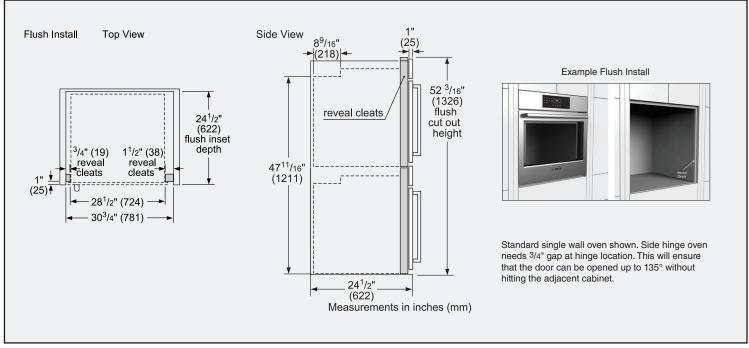
30" Double Wall Oven Right Swing Door

Benchmark® Series - Stainless Steel HBLP651RUC



Installation Details





Accessories: To purchase Bosch accessories, cleaners & parts please visit www.bosch-home.com/us/store or call 1-800-944-2904 (Mon to Fri 5 am to 6 pm PST, Sat 6 am to 3 pm PST).

Notes: All height, width and depth dimensions are shown in inches. BSH reserves the absolute and unrestricted right to change product materials and specifications, at any time, without notice. Consult the product's installation instructions for final dimensional data and other details prior to making cutout.

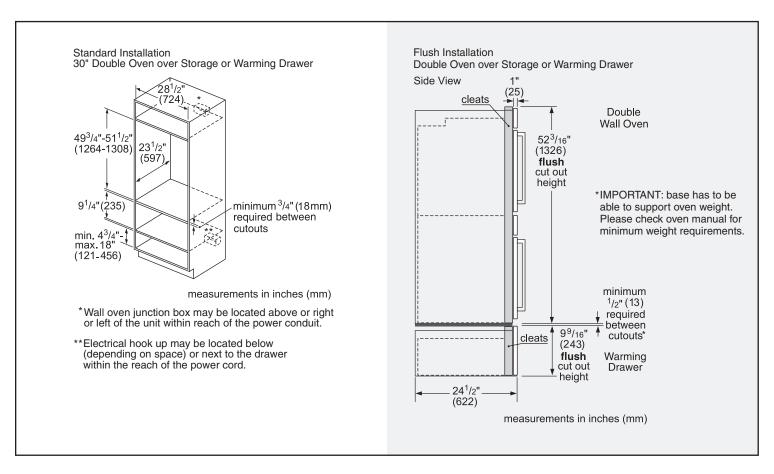
Warranties: Please see Use & Care manual or Bosch website for statement of limited warranty.

30" Double Wall Oven Right Swing Door

Benchmark® Series - Stainless Steel HBLP651RUC



Installation Details



Accessories: To purchase Bosch accessories, cleaners & parts please visit www.bosch-home.com/us/store or call 1-800-944-2904 (Mon to Fri 5 am to 6 pm PST, Sat 6 am to 3 pm PST).

Notes: All height, width and depth dimensions are shown in inches. BSH reserves the absolute and unrestricted right to change product materials and specifications, at any time, without notice. Consult the product's installation instructions for final dimensional data and other details prior to making cutout.