# VENTILATION ACCESSORIES

## **BLOWERS**

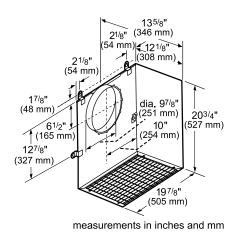
**MASTERPIECE® & PROFESSIONAL COLLECTION** 



### CHOOSING THE CORRECT BLOWER

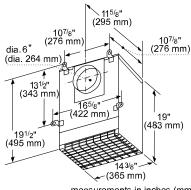
A variety of interior and exterior blower options (Remote, Inline or Integrated/Internal) are available for Thermador Professional and Masterpiece® Hoods. If the unit you have selected does not have a blower, one can be purchased separately. Blower selection will vary based on the volume of air that needs to be moved and the length and location of the duct run. For long duct runs with multiple turns and bends, consider using a more powerful blower. For the most efficient air flow exhaust, use a straight run or as few elbows as possible.

### **REMOTE BLOWERS**



### VTR2FZ

- 1000 Max. CFM
- 10" Diameter Duct
- 120 V / Hertz 60 Hz
- Dedicated breaker 15 AMP
- Mounted on roof or exterior wall
- Net Weight 41 lbs.
- RFPLT1000P Roof mounting plate accessory sold separately
- EXTNCB25W 25-ft. blower connector cable sold separately

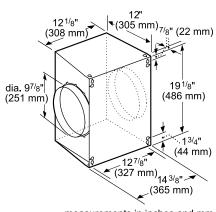


measurements in inches (mm)

### VTR1FZ

- 600 Max. CFM
- 6" Diameter Duct
- 120 V / Hertz 60 Hz
- Dedicated breaker 15 AMP
- Mounted on roof or exterior wall
- Net Weight 24 lbs.
- RFPLT600P Roof mounting plate accessory sold separately
- EXTNCB25W 25-ft. blower connector cable sold separately

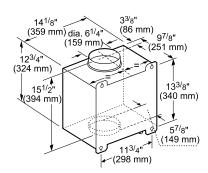
### **INLINE BLOWERS**



measurements in inches and mm

### VTI2FZ

- 1000 Max. CFM
- 10" Diameter Duct
- 120 V / Hertz 60 Hz
- Dedicated breaker –
   15 AMP
- Mounted along the duct line between the kitchen and the exterior wall
- Net Weight 30 lbs.
- EXTNCB25W 25-ft. blower connector cable sold separately



measurements in inches and  $\ensuremath{\mathsf{mm}}$ 

### VTI1FZ

- 600 Max. CFM
- 6" Diameter Duct
- 120 V / Hertz 60 Hz
- Dedicated breaker 15 AMP
- Mounted along the duct line between the kitchen and the exterior wall.
- Net Weight 19 lbs.
- EXTNCB25W 25-ft. blower connector cable sold separately

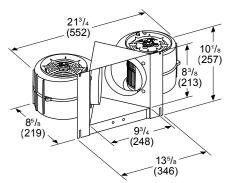
Page 1 of 2 3 / 25

# VENTILATION ACCESSORIES BLOWERS

MASTERPIECE® & PROFESSIONAL COLLECTION



## INTEGRATED BLOWERS

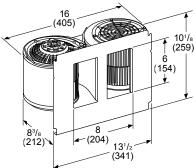


Measurements in inches (mm)

### VTN2FZ

- 1000 Max. CFM
- 10" Diameter Duct
- 120 V / Hertz 60 Hz
- Dedicated breaker –
   15 AMP
- Internal blower mounted within hood
- Net Weight 19 lbs.

## Measurements in inches (mm)



### VTN2DA

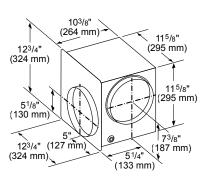
- 700 Max. CFM
- 10" Diameter Duct
- 120 V / Hertz 60 Hz
- Dedicated breaker –
   15 AMP
- Internal blower mounted within hood
- Net Weight 14 lbs.

# 81/4" (210 mm) (159 mm) (275 mm) (335 mm) (335 mm)

measurements in inches (mm)

### VTN1DZ

- 400 Max. CFM
- 6" Diameter Duct
- 120 V / Hertz 60 Hz
- Dedicated breaker –
   15 AMP
- Internal blower mounted within hood
- Net Weight 10 lbs.



measurements in inches (mm)

### VTD600P – DOWNDRAFT

- 600 Max. CFM
- 8" Diameter Duct
- 120 V / Hertz 60 Hz
- Dedicated breaker –
   15 AMP
- Internal blower mounted within hood
- Net Weight 20 lbs.

### **HVI PERFORMANCE VALUES**

Models	Exhaust Discharge	Duct Size	Speed	Static Pressure (w.g.)	WATTS	CFM	Sones
VTI1FZ	Horizontal	6" Dia.	High	0.2"	423	530	-
VTI2FZ	Horizontal	10" Dia	High	0.2"	747	920	-
VTR1FZ	Horizontal	6" Dia.	High	0.03"	393	410	-
VTR2FZ	Horizontal	10" Dia.	High	0.03"	812	830	-
VTN2DA	Vertical	10" Dia	High	0.1"	504	650	8
VTN2FZ	Vertical	10" Dia	High	0.1"	810	920	14.5
VTN1DZ	Horizontal	6" Dia	High	0.1"	255	330	7
VTD600P	Horizontal	8" Dia	Нідн	0.1"	530	560	-





HVI-2100 CERTIFIED RATINGS comply with new testing technologies and procedures prescribed by the Home Ventilating Institute, for off-the-shelf products, as they are available to consumers. Product performance is rated at 0.1 in. static pressure, based on tests conducted in AMCA's state-of-the-art test laboratory. Sones are a measure of humanly perceived loudness, based on laboratory measurements.

These warranties give you specific legal rights and you may have other rights that vary from state to state. Limited warranty from date of delivery. For complete warranty details, refer to your Use & Care manual, or ask your dealer.

Specifications are for planning purposes only. Refer to installation instructions and consult your countertop supplier prior to making counter opening. Consult with a heating and ventilation engineer for your specific ventilation requirements. For the most detailed information, refer to installation instructions accompanying product or write to Thermador indicating the model number. Specifications are correct at time of printing. Thermador reserves the right to change product specifications or design without notice. Some models are certified for use in Canada. Thermador is not responsible for products that are transported from the U.S. for use in Canada.

 $1\,800\,735\,4328 \mid USA\,THERMADOR.COM\mid CANADA\,THERMADOR.CA\mid @2025\,BSH\,HOME\,APPLIANCES\,CORPORATION.\,ALL\,RIGHTS\,RESERVED.$ 

Page 2 of 2 3 / 25