



# **Table of Contents**

Thermador has been elevating expectations since 1916. Experience unparalleled luxury, leading performance, and innovative smart home technology across our cooling, cooking, and dish care collections.

Ranges	1
Rangetops	2
Built-In Ovens	3
Cooktops	4
Ventilation	5
Refrigeration	6
Dishwashers	8
Built-In Coffee Machine	9
Accessories	9
Product Index	11
Experience Thermador	11
Product Warranty	11





# **The Professional Collection**

**BOLD DESIGN. STANDOUT PERFORMANCE.** 

# The Masterpiece® Collection

SLEEK. ELEGANT. MODERN.

# Leap Into Luxury

#### EXCEPTIONALLY DESIGNED, IRRESISTIBLY PRICED

Introducing products with price points that work with any budget: Our first-ever 72" Tall Freestanding Refrigerator, as well as our Masterpiece® 30" Single and Double Wall Ovens with Professional handles.



36-Inch Professional Freestanding Refrigeration



30-Inch Masterpiece® Single Oven with Professional Handles



36-Inch Masterpiece® Pyramid Chimney Wall Hood



36-Inch Masterpiece® Gas Cooktop



24-Inch Emerald® Dishwasher







# The Intuitive Home

#### **CONNECT EVERY THERMADOR SMART APPLIANCE WITH** ONE APP

Discover the power of seamless connectivity throughout your entire home. Stay connected in and out of the kitchen, with an ecosystem of smart home devices and services.











Download Today:





**Connects with Smart Home Devices and Services** 









**Apple Watch** 













# Pro Grand®

#### 27-INCH DEPTH PROFESSIONAL RANGES

Featuring bold, iconic design elements including temperature gauge, color TFT display, bullnose front, and milled stainless steel knobs with down lighting, Pro Grand® Ranges stand out with the quality craftsmanship and close attention to detail that only Thermador delivers.







60-INCH

8-INCH

30-1140

# Pro Harmony®

#### 24-INCH DEPTH PROFESSIONAL RANGES

Counter-depth Thermador Pro Harmony® Ranges have milled stainless steel knobs, a bullnose front, and a color TFT display on select models.







INCH

CH

# **Features**

#### **PROFESSIONAL RANGES**

#### **★** Patented Pedestal Star\* Burner

The unique shape isn't just for show. It creates a perimeter 56% longer than a round range burner of the same size, which allows the inclusion of more flame ports. The result is a burner that delivers superior flame spread and a reduced cold spot for faster and more even heating across any size pan.

#### ★ A Touch of Bold

Adorn your professional range with a personal touch. Our cast metallic knobs in signature Thermador Blue are sure to bring an artistic allure to any culinary space (sold separately).

#### **★**Thermador<sup>®</sup> Exclusive

Features vary by model. See Thermador.com or specification sheets for details.



#### **★** ExtraLow

Our ExtraLow feature provides a wide range of temperature control. It cycles the patented Pedestal Star® Burner on and off to maintain a very low temperature. Perfect for simmering delicate sauces, or keeping food warm without scorching or

#### **★** QuickClean Base\*

The raised, patented Pedestal Star® Burner and porcelain maintop have been crafted for stunning design and easy cleanup. A hand and sponge fit easily under each burner to wipe the surface clean, and teardrop emboss reduces food buildup near the base.

#### **★** Liberty\* Induction Module

Available on the 36" and 48" range sizes, the Liberty Induction Module features two induction zones for added flexibility, plus HeatShift® technology, which automatically adjusts the heat when a pot or pan is moved from one zone to the other.













# **Features**

PROFESSIONAL RANGES



#### **★** Induction Range

The Pro Harmony Induction Range features up to three extra-large flexible cooking zones to accommodate large cookware. Simply move your cookware to another cooking zone and transfer settings automatically with MoveMode®, or transition from sauté to simmer with HeatShift®.

#### Removable Griddle and Griddle Accessory

Our 12" non-stick, corrosion resistant cast-aluminum griddle is thermostatically controlled to deliver consistent, even heating across the entire cooking surface. It is also removable for easy cleaning, or to interchange with our grill accessory (sold separately).

#### Dual Zone, Double Griddle

The 60" Pro Grand Range is available with a large dual zone, double griddle, perfect for cooking both delicate recipes, as well as searing at high temperatures.

#### **★**Thermador<sup>®</sup> Exclusive

Features vary by model. See Thermador.com or specification sheets for details.

**★** Thermador<sup>®</sup> Exclusive



#### ★ Steam and Convection Oven with **Warming Drawer**



This award-winning oven offers three distinct cooking variations: Steam, Convection, or Steam and Convection Cooking which makes food crisp on the outside and moist on the inside. The spacious warming drawer features 3 power levels ensuring quick and even heating.

#### **True Convection**

True Third Element convection means you can cook multiple dishes—up to 5 levels of sheet pans—with even baking results and no flavor transfer.

#### **Telescopic Racks**

Full Access® telescopic racks glide smoothly on ball bearings, allowing them to expand completely for safe, easy access. Additionally, robust construction safely supports the heaviest dishes, while integrated easy-grip handles make them easy to use.

#### SoftClose\* Hinges

Hydraulic SoftClose® hinges prevent slamming and ensure ultra smooth closing of both ovens and the warming drawer.

#### **Truly Flush Mounted Range**

Pro Harmony Ranges are designed to fit perfectly flush in standard 24" depth cabinets.









# **Features**





#### Home Connect\* (Wi-Fi Enabled)



With Home Connect®, you can remotely preheat and monitor your appliances using the app, your smartwatch, and various smart home devices. This includes seamless integration with services like Amazon Alexa, enabling convenient hands-free voice control.

Home Connect

#### **★** Super Fast Self-Clean

In as little as 2 hours, the interior walls and rack supports become clean, thanks to the fastest self-cleaning cycle on the market.

#### **★** Multi-Point Temperature Probe

The multi-point temperature probe utilizes multiple cooking points for added precision and consistency.

#### Star-K Certified

Thermador Professional® Ranges are Star-K certified making it possible to use them on the Sabbath or the Holidays.



**★**Thermador<sup>®</sup> Exclusive

Features vary by model. See Thermador.com or specification sheets for details.

**★**Thermador<sup>®</sup> Exclusive











60-Inch, Dual-Fuel Convection Oven

	and Warning Brawer	Convection Sven
Key Features	Pro Grand®	
Model	PRD606WESG	PRD606WEG
Width	60-	Inch
Depth	27-Inch Com	mercial-Depth
Fuel Type / Energy Source	Dual	-Fuel
Cooktop Configuration	6 Burners + D	ouble Griddle
★ Patented Pedestal Star® Burners	6 (4 with E	ExtraLow®)
Fast Boil Burner	22,00	0 BTU
Oven Capacity (Large / Small)	5.7 / 1.6 cu. ft.	5.7 / 4.9 cu. ft.
Oven Configuration	★ True Convection Oven (Lg.), Steam and True Convection Oven (Sm.) and Warming Drawer	True Convection Oven (Lg.), True Convection Oven (Sm.)
Cooking Modes – Large Cavity	Bake, Convection Bake, True Convection, Co	nvection Roast, Roast, Convection Broil, Broil
Cooking Modes – Small Cavity	Proof, Keep Warm, Steam Programs, True Convection, Slow Cook, Defrost, Reheat, Steam Convection, Steam	Bake, Convection Bake, Proof, Keep Warm, Convection Roast, Roast, Convection Broil, Broil
★ Super Fast 2-Hour Self Clean	Large Oven Only	•
Color TFT Touch Screen Interface	•	•
Oven Racks	3 Telescopic, 1 Small Standard	3 Telescopic, 3 Small Telescopic
Meat Probe	<b>★</b> Mul	ti-Point
SoftClose® Hinges	•	•
Star-K Certified	•	•
Home Connect® (Wi-Fi enabled)	Large O	ven Only
Zero Clearance to Wall Install	•	•
Customize with Optional Accessories (see pages ### for details)	Wok Ring, Chopping Block, Griddle Cover, Over-Burner Griddle, Blue Knob Kit	
★ Blue Knob Kit	PARKB60SGY	PARKB60CGY

#### **★**Thermador<sup>®</sup> Exclusive

See pages 97–99 for accessories





48-Inch, Dual-Fuel Convection & Steam Oven and Warming Drawer





48-Inch, Dual-Fuel Convection & Steam Oven and Warming Drawer

and Warming Drawer	and Warming Drawer	
Pro Grand®		
PRD48WDSGU	PRD48WISGU	
48-Inch		
27-Inch Comm	nercial-Depth	
Dual-Fuel	Dual-Fuel with Induction	
6 Burners + Griddle	6 Burners + Liberty® Induction Module	
6 (4 with E	xtraLow®)	
22,000	) BTU	
4.9 / 1.0	5 cu. ft.	
★ True Convection Oven (Lg.), Steam and True	e Convection Oven (Sm.) and Warming Drawer	
Bake, Convection Bake, True Convection, Co	nvection Roast, Roast, Convection Broil, Broil	
Proof, Keep Warm, Steam Programs, True Co Convection		
Large Oven Only	Large Oven Only	
•	•	
3 Telescopic, 1	Small Standard	
<b>★</b> Mult	i-Point	
•	•	
•	•	
Large Ov	Large Oven Only	
-	_	
Wok Ring, Chopping Block, Griddle Cover, Pro Grill Plate, Over-Burner Griddle, Blue Knob Kit	Teppanyaki Plate, Wok Ring, Chopping Block, Griddle Cover, Over-Burner Griddle, Blue Knob Kit	
PARKB48SGY	PARKB48CGY	







48-Inch, Dual-Fuel Convection Oven

48-Inch, Gas Convection Oven

	Convection Oven	Convection Oven
Key Features	Pro Harmony®	
Model	PRD486WDHU	PRG486WDH
Width	48-	Inch
Depth	24-Inch Star	ndard-Depth
Fuel Type / Energy Source	Dual-Fuel	Gas
Cooktop Configuration	6 Burners	+ Griddle
★ Patented Pedestal Star® Burners	6 (2 with E	extraLow®)
Fast Boil Burner	18,00	0 BTU
Oven Capacity (Large / Small)	4.4 / 2.4 cu. ft.	4.6 / 2.5 cu. ft.
Oven Configuration	True Convection Oven (Lg.), Standard Oven (Sm.)	Convection Oven (Lg.), Standard Oven (Sm.)
Cooking Modes – Large Cavity	Bake, Convection Bake, True Convection, Convection Roast, Roast, Convection Broil, Broil	Bake, Convection Bake, Roast, Broil
Cooking Modes – Small Cavity	Bake, Keep Warm, Broil, Proof	Bake, Keep Warm, Roast, Broil, Proof
★ Super Fast 2-Hour Self Clean	•	_
Color TFT Touch Screen Interface	•	•
Oven Racks	3 Telescopic, 1 S	Small Telescopic
Meat Probe	•	•
SoftClose® Hinges	-	_
Star-K Certified	•	•
Home Connect® (Wi-Fi enabled)	Large O	ven Only
Zero Clearance to Wall Install	-	_
Customize with Optional Accessories (see pages ### for details)	Wok Ring, Chopping Block, Griddle Cover, Pro Grill Plate, Over-Burner Griddle, Blue Knob Kit	
★ Blue Knob Kit	PARKB48CHY	PARKB48DHY

#### **★**Thermador<sup>®</sup> Exclusive

See pages 97–99 for accessories











48-Inch, Dual-Fuel





48-Inch, Gas

Convection Oven	Convection Oven	Convection Oven
	Pro Grand®	
PRD486WDGU	PRD486WIGU	PRG486WDG
	48-Inch	
	27-Inch Commercial-Depth	
Dual-Fuel	Dual-Fuel with Induction	Gas
6 Burners + Griddle	6 Burners + Liberty® Induction Module	6 Burners + Griddle
	6 (4 with ExtraLow®)	
	22,000 BTU	
	5.7 / 2.5 cu. ft.	
True Convection Oven (Lo	g.), Convection Oven (Sm.)	Convection Oven (Lg.), Convection Oven (Sm.)
Bake, Convection Bake, True Convection, Co	nvection Roast, Roast, Convection Broil, Broil	Bake, Convection Bake, Roast, Broil
Bake, Convection Bake, Proof, Keep Warm, Convection Roast, Roast, Convection Broil, Broil		Bake, Convection Bake, Proof, Roast, Broil, Keep Warm
•	•	•
•	•	•
	3 Telescopic, 2 Small Telescopic	
	<b>★</b> Multi-Point	
•	•	•
•	•	•
	Large Oven Only	
_	_	_
Wok Ring, Chopping Block, Griddle Cover, Pro Grill Plate, Over-Burner Griddle, Blue Knob Kit	Teppanyaki, Wok Ring, Chopping Block, Griddle Cover, Over-Burner Griddle, Blue Knob Kit	Wok Ring, Chopping Block, Griddle Cover, Pro Grill Plate, Over-Burner Griddle, Blue Knob Kit
PARKB48CGY	PARKB48CGY	PARKB48SGY











36-Inch, Gas Convection Oven

36-Inch, Gas Convection Oven

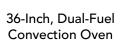
Key Features	Pro Grand®	
Model	PRG364WDG	PRG366WG
Width	36-Inch	
Depth	27-Inch Com	mercial-Depth
Fuel Type / Energy Source	G	as
Cooktop Configuration	4 Burners + Griddle	6 Burners
★ Patented Pedestal Star® Burners	4 (All with	ExtraLow®)
Fast Boil Burner	22,00	0 BTU
Oven Capacity (Large / Small)	5.7 c	cu. ft.
Oven Configuration	Convect	ion Oven
Cooking Modes – Large Cavity	Bake, Convection Bake,	Roast, Broil, Keep Warm
Cooking Modes – Small Cavity	_	_
★ Super Fast 2-Hour Self Clean	•	•
Color TFT Touch Screen Interface	•	•
Oven Racks	3 Tele	scopic
Meat Probe	<b>★</b> Multi-Point	
SoftClose® Hinges	•	•
Star-K Certified	•	•
Home Connect® (Wi-Fi enabled)	Oı	ven
Zero Clearance to Wall Install	_	_
Customize with Optional Accessories (see pages ### for details)	Wok Ring, Chopping Block, Griddle Cover, Pro Grill Plate, Over-Burner Griddle, Blue Knob Kit	Wok Ring, Chopping Block, Over-Burner Griddle, Blue Knob Kit
★ Blue Knob Kit	PARKB36CGY	PARKB36GY

#### **★**Thermador\* Exclusive

See pages <?>-<?> for accessories











36-Inch, Dual-Fuel Convection Oven





36-Inch, Dual-Fuel Convection Oven

Convection Oven	Convection Oven	Convection Oven		
Pro Grand®				
PRD364WDGU	PRD366WGU	PRD364WIGU		
	36-Inch			
	27-Inch Commercial-Depth			
Dual	-Fuel	Dual-Fuel with Induction		
4 Burners + Griddle	6 Burners	★ 4 Burners + Liberty® Induction Module		
4 (All with ExtraLow®)	6 (4 with ExtraLow®)	4 (All with ExtraLow®)		
	22,000 BTU			
	5.7 cu. ft.			
	True Convection Oven			
Bake, Convection Ba	ke, True Convection, Convection Roast, Roast, C	Convection Broil, Broil		
_	_	_		
•	•	•		
•	•	•		
	3 Telescopic			
	<b>★</b> Multi-Point			
•	•	•		
•	•	•		
	Oven			
-	_	_		
Wok Ring, Chopping Block, Griddle Cover, Pro Grill Plate, Over-Burner Griddle, Blue Knob Kit	Wok Ring, Chopping Block, Over-Burner Griddle, Blue Knob Kit	Teppanyaki, Wok Ring, Chopping Block, Griddle Cover, Over-Burner Griddle, Blue Knob Kit		
PARKB36CGY	PARKB36CGY	PARKB36IGY		





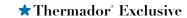




36-Inch, Dual-Fuel Convection Oven

36-Inch, Dual-Fuel
Convection Oven

	Convection Oven	Convection Oven
Key Features	Pro Harmony®	
Model	PRD364WDHU	PRD366WHU
Width	36-	Inch
Depth	24-Inch Star	ndard-Depth
Fuel Type / Energy Source	Dual	-Fuel
Cooktop Configuration	4 Burners + Griddle	6 Burners
★ Patented Pedestal Star® Burners	4 (2 with ExtraLow®)	6 (2 with ExtraLow®)
Fast Boil Burner	18,00	0 BTU
Oven Capacity (Large / Small)	4.9 c	su. ft.
Oven Configuration	True Conve	ection Oven
Cooking Modes – Large Cavity	Bake, Convection Bake, True Convection, Convection Roast, Roast, Convection Broil, Broil	
Cooking Modes – Small Cavity	_	_
★ Super Fast 2-Hour Self Clean	•	•
Color TFT Touch Screen Interface	•	•
Oven Racks	3 Tele	scopic
Meat Probe	•	•
SoftClose® Hinges	_	_
Star-K Certified	•	•
Home Connect® (Wi-Fi enabled)	Oven	
Zero Clearance to Wall Install		
Customize with Optional Accessories (see pages ### for details)	Wok Ring, Chopping Block, Griddle Cover, Pro Grill Plate, Over-Burner Griddle, Blue Knob Kit	Wok Ring, Chopping Block, Over-Burner Griddle, Blue Knob Kit
★ Blue Knob Kit	PARKB36DHY	PARKB36HY



See pages 97–99 for accessories

Visit Thermador.com for complete specifications or text a Thermador model number to 21432 to have specs sent to your phone







PRG364WDH

36-Inch

4 Burners + Griddle

6 (2 with ExtraLow®)



36-Inch, Gas Convection Oven

PRG366WH

36-Inch

6 Burners

6 (2 with ExtraLow®)

24-Inch Standard-Depth

Gas

18,000 BTU 5.1 cu. ft.

Convection Oven

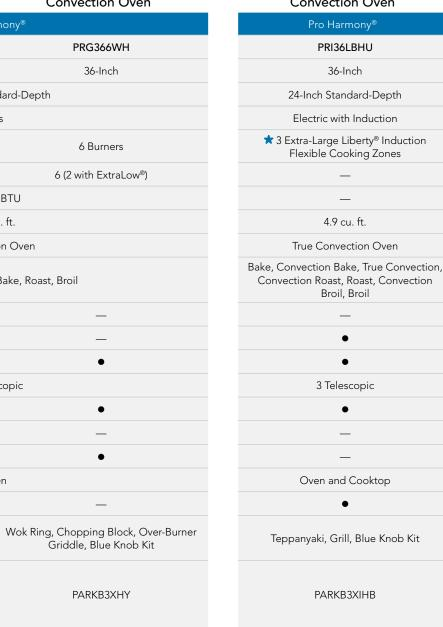
Bake, Convection Bake, Roast, Broil

3 Telescopic

Oven



36-Inch, Inc	ductio
Convection	n Over





Wok Ring, Chopping Block, Griddle

Cover, Pro Grill Plate, Over-Burner

Griddle, Blue Knob Kit

PARKB36DHY

Griddle, Blue Knob Kit

PARKB3XHY







30-Inch, Dual-Fuel Convection Oven

30-Inch, Dual-Fuel Convection Oven

Key Features	Pro Harmony®	
Model	PRD304WHU	PRD305WHU
Width	30-Inch	
Depth	24-Inch Standard-Depth	
Fuel Type / Energy Source	Dual-Fuel	
Cooktop Configuration	4 Burners	★ 5 Burners
★ Patented Pedestal Star® Burners	4 (2 with ExtraLow®)	5 (2 with ExtraLow®)
Fast Boil Burner	18,00	0 BTU
Oven Capacity (Large / Small)	4.4 c	cu. ft.
Oven Configuration	True Conve	ection Oven
Cooking Modes – Large Cavity	Bake, Convection Bake, Extended Bake, True Convection, Convection Roast, Roast, Convection Broil, Broil	
Cooking Modes – Small Cavity	-	_
★ Super Fast 2-Hour Self Clean	•	•
Color TFT Touch Screen Interface	-	_
Oven Racks	1 Telescopio	e, 2 Standard
Meat Probe	-	_
SoftClose® Hinges	-	_
Star-K Certified	•	•
Home Connect® (Wi-Fi enabled)	-	_
Zero Clearance to Wall Install	•	•
Customize with Optional Accessories (see pages ### for details)	Wok Ring, Chopping Block, Over-Burner Griddle, Blue Knob Kit	
★ Blue Knob Kit	PARKB30HY	PARKB30HY



See pages 97–99 for accessories

Visit Thermador.com for complete specifications or text a Thermador model number to 21432 to have specs sent to your phone





30-Inch, Gas



30-Inch, Gas



30-Inch, Induction Convection Oven

Convection Oven	Convection Oven	(
	armony <sup>®</sup>	
PRG304WH	PRG305WH	
30	-Inch	
24-Inch Sta	andard-Depth	24
(	Gas	E
4 Burners	★ 5 Burners	★2Ex Flexible
4 (2 with ExtraLow®)	5 (2 with ExtraLow®)	
18,0	00 BTU	
4.6	cu. ft.	
Convec	tion Oven	7
Bake, Convection Bake,	Roast, Broil, Extended Bake	Bake, Con Convect
_	_	
_	_	
_	_	
1 Telescop	ic, 2 Standard	1
_	_	
_	_	
•	•	
_	_	
•	•	
Wok Ring, Chopping Block, O	ver-Burner Griddle, Blue Knob Kit	Терра
PARKB3XHY	PARKB3XHY	

Pro Harmony®
PRI30LBHU
30-Inch
24-Inch Standard-Depth
Electric with Induction
★ 2 Extra-Large Liberty® Induction Flexible Cooking Zones with FlexPlus
_
_
4.4 cu. ft.
True Convection Oven
Bake, Convection Bake, True Convection, Convection Roast, Roast, Convection Broil, Broil
_
•
•
1 Telescopic, 2 Standard
•
-
-
Oven and Cooktop
•
Teppanyaki, Grill, Blue Knob Kit
PARKB3XIHB





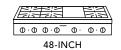






# **Features**

PROFESSIONAL RANGETOPS



Ф·Ф	<u>0</u> .	Ф·Ф
36	-INC	:H



# ★ Our Exclusive, Patented Pedestal Star\*

By creating a perimeter 56% longer than a round burner, the unique star shape allows for more flame ports. The result is a burner that delivers superior flame spread and a reduced cold spot for faster and more even heating.

#### ★ QuickClean Base®

The raised, patented Pedestal Star® Burner and porcelain maintop have been crafted for perfect integration and easy cleanup. A teardrop emboss allows for easier cleanup.

#### **★** ExtraLow<sup>®</sup>

Our ExtraLow® feature provides a wide range of temperature control. It cycles the patented Pedestal Star® Burner on and off to maintain a very low temperature. Perfect for simmering delicate sauces, or keeping food warm without scorching or

#### LED Bullnose Down Lighting

Our thoughtfully designed rangetop offers LED lighting to illuminate the control panel.

#### **Custom Configurations**

Configure your rangetop to match the way you cook, by selecting a 12" electric griddle model with an optional grill accessory. Both are easy to clean and dishwasher safe.

#### **★** Thermador Exclusive

Features vary by model. See Thermador.com or specification sheets for details.

# **Features**



PROFESSIONAL RANGETOPS

# **★** 5 Burners, 30-Inch Design, Zero

Delivering the ultimate luxury performance in a 30" design, the powerful, patented Pedestal Star® Burners fire up to a total of 59,000 BTUs, yet only require 300 CFM venting. Thanks to innovative technology, this allows for a flush installation against a kitchen wall with zero rear clearance for complete design flexibility.

#### 18,000 BTU on Every Front Burner and 15,000 BTU on Every Back Burner\*

Delivers superior cooking flexibility by offering maximum heat output on every burner.

#### Star-K Certified

Thermador Professional® Rangetops are Star-K certified making it possible to use them on the Sabbath or the holidays.





#### ★ Blue Knob Kit

Accessorize any Professional Rangetop with a Signature Thermador Blue Knob Kit. See page 100







#### **Professional Rangetops** 48-Inch



#### 6 Burners with Griddle

- 6 Patented Pedestal Star® Burners (2 with ExtraLow®)
- Electric Griddle
- Porcelain Surface
- LED Bullnose Down Lighting

48-Inch - PCG486WD

# **Professional Rangetops**



#### 4 Burners with Griddle

- 4 Patented Pedestal Star® Burners (2 with ExtraLow®)
- Electric Griddle
- Porcelain Surface
- LED Bullnose Down Lighting

36-Inch – PCG364WD



#### 6 Burners

- 6 Patented Pedestal Star® Burners (2 with ExtraLow®)
- Porcelain Surface
- LED Bullnose Down Lighting

36-Inch – PCG366W

#### **Professional Rangetops** 30-Inch



#### **★**5 Burners

- 5 Patented Pedestal Star® Burners (2 with ExtraLow®)
- Porcelain Surface
- LED Bullnose Down Lighting

30-Inch

30-Inch - PCG305W









## **Single Ovens**



One of the largest in its class, Thermador True Convection Ovens offer precise cooking on multiple levels without flavor transfer.

#### **Double Ovens**



Double the cooking capacity with a Convection Oven and your choice of Steam, Speed, Microwave, or a Double Convection Oven.

# **Triple Ovens**



Fully equipped with a True Convection Oven, Warming Drawer, and Speed Oven.

#### **Steam Ovens**



Convection Steam Ovens help retain healthy nutrients, and include our True Convection baffle system to eliminate flavor transfer.

# **Speed Ovens**



Convection baking, broiling, and microwave in one powerful, ultra-convenient unit.

### **Microwaves**



Thermador offers both Drop-down Microwaves and MicroDrawer® Oven options, with 10 cooking modes, auto defrost, and convenient sensor cooking to achieve perfect results.

## **Drawers**



Warming Drawers are engineered to keep dishes warm before serving and feature a SoftClose® drawer, while Storage Drawers expand your storage space.

#### \* Maxbroil

The Thermador exclusive 4,800 Watt, 12-pass broil element enables you to broil even large dishes more evenly.

#### **★** Heavy-Duty Rotisserie

Heavy-duty, removable rotisserie, cooks up to 12-pound roasts and poultry evenly on all sides. Following your meal, simply place the rotisserie in the dishwasher.

#### SoftClose\* Door

SoftClose® hinges prevent slamming and ensure ultra smooth closing of the oven door.

#### **★** Multi-Point Temperature Probe

The multi-point temperature probe utilizes multiple cooking points for added precision and consistency.

#### Air Fry

Thermador Ovens with air fry capability\* allow you to enjoy the versatility of crispy and delicious fried foods—with significantly less oil and without additional countertop clutter.

#### 16 Cooking Modes

Select Convection Ovens come with 16 cooking modes, including Dehydrate, Slow Roast, and Rotisserie.

#### Full Access\* Telescopic Racks

Select models offer 3 Full Access® telescopic racks that glide smoothly and safely to support heavier dishes, while integrated, easy-grip handles make them simple to use.

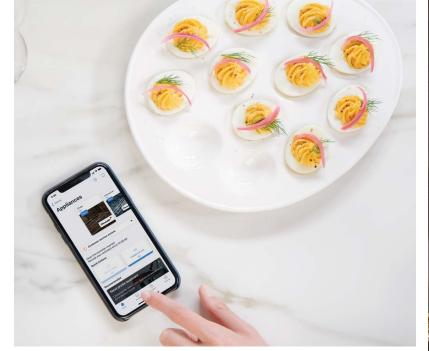
#### Side Opening Door

Masterpiece® and Professional wall ovens offer both Left and Right Side Opening Doors on select models, providing more options for your kitchen design.



#### **★**Thermador\* Exclusive

Features vary by model. See Thermador.com or specification sheets for details.











# **Features**

**BUILT-IN OVENS** 

#### Home Connect\* (Wi-Fi Enabled)



With Home Connect® you can remotely preheat and monitor your appliances using the app, your smartwatch, and various smart home devices. This includes seamless integration with services like Amazon Alexa, enabling convenient hands-free voice control.



#### Large Capacity

Offering a capacity of 4.5 cubic feet of cooking space, 30" Thermador Professional and Masterpiece® Ovens are one of the largest in their class\*, capable of handling dinner parties large and small.

#### **True Convection**

Thoughtfully engineered and flawlessly executed, the True Convection baffle system allows hot air to flow evenly throughout the oven without flavor transfer.

#### **Super Fast Pre-Heat**

Available for Bake, Convection Bake, Roast, Convection Roast and True Convection modes, Super Fast Pre-heat is the perfect solution when you are time starved.

#### Self-Clean

Self-clean mode cleans interior walls and rack supports in as little as 2 hours.

#### Star-K Certified

Thermador Built-In Ovens are Star-K certified making it possible to use them on the Sabbath or the holidays.



Features vary by model. See Thermador.com or specification sheets for details.



#### **★** Largest Steam Capacity on the Market

Thermador Steam Ovens feature the largest 30-inch steam capacity on the market at 2.8 cu. ft. with multiple racks to accommodate all of your culinary ambition.

#### **★** Air Fry

Thermador Steam Ovens are the only 30-inch wide models in the industry with a 2.8 cu. ft. full steam convection oven that is air fry capable.\* Enjoy the versatility of crispy and delicious fried foods—with significantly less oil and without additional countertop clutter.

#### **True Convection**

Thoughtfully engineered and flawlessly executed, the True Convection baffle system allows hot air to flow evenly throughout the oven without flavor transfer.

#### **Broil Element**

From succulent steaks to flawless au gratin, the broiling element offers more ways to perfect and complete your favorite recipes.

#### **Exceptional Taste without Flavor Transfer**

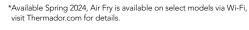
Thermador steam ovens produce dishes to enhance texture, appearance, and of course, taste. Cook multiple dishes at once with no flavor transfer, so you can plan different courses at the same time.

#### 17 Heating Modes

With 17 additional cooking modes, including roast, convection broil, defrost, and reheat, Thermador steam ovens open a whole new door to culinary possibilities.

#### **Reheat or Refresh Leftovers**

Give your leftovers a well deserved upgrade. Reheat steak, pizza, or burgers—all without losing taste and texture.



#### **★**Thermador® Exclusive

Features vary by model. See Thermador.com or specification sheets for details.













# **Features**





#### Cook at Full Speed

Thermador Speed Ovens combine convection baking, broiling and microwaving into one powerful, ultraconvenient unit. With 10 power levels and a 1.6 cubic foot capacity, Speed Ovens can heat and reheat prepared meals from Margherita pizza to fluffy breads, with a crisp finish.

#### Convection Bake & Broil

Enjoy the convenience of a Speed Oven with the added ability to convection bake and broil.

#### CookSmart®

Thermador Speed Ovens feature 36 CookSmart® Auto Programs including convection, high and low broil, with the ability to warm, cook frozen foods, and microwave for a variety of deliciously creative dishes.

#### Ten Microwave Programs

Experience different programs to meet your needs. Conveniently melt butter or chocolate, or even soften ice cream to the desired consistency.

#### Sensor Cooking

With the Sensor Cook mode the microwave automatically determines cooking time and power levels.

#### Touch "Open" and "Close"

Incorporating a sleek, uncluttered design, the Built-In MicroDrawer® Microwave opens and closes with a simple touch, eliminating the need for a handle.

# **Features**

WARMING DRAWERS

#### SoftClose\* Warming Drawer

SoftClose® design prevents slamming and ensures ultra smooth closing of the Warming Drawer. (Available on custom panel model only.)

#### 4 Temperature Settings

Convenient temperature settings include high, medium, low and proof.

\*Handle not available on single drawers.

Features vary by model. See Thermador.com or specification sheets for details.

# **Built-In Ovens**





#### 30-Inch Steam and Convection (Non-Plumbed)

30-Inch Steam and Convection (Non-Plumbed)

Key Features	Professional	Masterpiece®	
Drop-Down Door Model	PODS301B	MEDS301BS	
Left Side Opening Door Model	—	_	
Right Side Opening Door Model	—	_	
Width	30-	Inch	
Modes	(17) Bake, Broil, Roast, True Convection, Convection Bake, Convection Broil, Convection Roast, Warm, Pizza, Proof, Dehydrate, Speed Convection, Slow Roast, Steam, Steam Convection, Defrost, Reheat, Steam Programs		
Meat Probe	<b>★</b> Mul•	ti-point	
Air Fry Capable*	*	*	
Home Connect® (Wi-Fi Enabled)	•	•	
Oven Cavity Size	<b>★</b> 2.8	cu. ft.	
Telescopic Rack(s)		3	
SoftClose® Door	•	•	
Cleaning Type	Easy Clean, E	Ecolytic Clean	
Star-K Certified	•	•	
Customize with Optional Accessories (see page 101 for details)	Half Size Cooking Pan, Half Size Perforated Cooking Pan, Full Size Cooking Pan, Full Size Perforated Cooking Pan, Full Size Baking Tray, Extra Large Universal Pan, Multi-point Meat Probe, Wire Rack for Steam Oven, Sponge, Broiler Pan, Large (Maxbroil®) Broiler Pan, Broiler Grill, Large (Maxbroil®) Broiler Grill Set (2)		
★ Blue Knob Kit	WKNOBKT3W	_	

\*Available Spring 2024, Air Fry is available on select models via Wi-Fi, visit Thermador.com for details.

#### **★**Thermador\* Exclusive

See page 101 for accessories











30-Inch Single
Masterpiece® with
Professional Handle

30-Inch Single	30-Inch Single	30-Inch Single	30-Inch Single	Masterpiece® with Professional Handle		
Professional	Masterpiece®	Professional	Masterpiece®	Masterpiece®		
POD301W	MED301WS	PO301W	ME301WS	ME301YP		
POD301LW	MED301LWS	_	<del></del>	_		
POD301RW	MED301RWS	_	<del></del>	_		
		30-Inch				
Bake, Convection Broil, Pizza, Proof, Dehydrate,	(16) Bake, Broil, Roast, True Convection, Convection Bake, Convection Broil, Convection Roast, Warm, Pizza, Proof, Dehydrate, Speed Convection, Slow Roast, Maxbroil®, Max Convection Broil, Rotisserie  (13) Bake, Broil, Roast, True Convection, Convection Bake, Convection Broil, Convection Broil, Convection Roast, Warm, Pizza, Proof, Dehydrate, Speed Convection, Slow Roast  (11) Bake, Variable B (hi & low), Roast, True Convection, Convection Bake, Convection Box, Pizza, Proof, Dehydrate, Speed Convection, Slow Roast  (12) Bake, Broil, Roast, True Convection, Convection, Convection, Convection, Slow Roast, True Convection, Roast, Warm, Pizza, Proof, Dehydrate, Speed Convection, Slow Roast  (13) Bake, Broil, Roast, True Convection, Convection, Convection, Convection, Convection, Pizza, Proof, Dehydrate, Speed Convection, Slow Roast  (13) Bake, Broil, Roast, True Convection, Convection, Convection, Convection, Convection, Convection, Pizza, Proof, Dehydrate, Speed Convection, Pizza, Proof, Dehydrate, Speed Convection, Convectio					
<b>★</b> Mul	ti-point	•	•	_		
•	•	•	•	_		
•	•	•	•	•		
	4.5 c	cu. ft.		4.6 cu. ft.		
	3		1			
Drop-Dowi	n Door Only	•	•	•		
	Self Clean,	Easy Clean		Self Clean		
•	•	•	•	•		
WKNOBKT3W	_	WKNOBKT3W	_	_		

# BIIIT-IN OVENS

# **Built-In Ovens**





# 30-Inch Double with Steam Convection

30-Inch Double with Steam Convection

	with Steam Convection	with Steam Convection	
Key Features	Professional	Masterpiece®	
Drop-Down Door Model	PODS302B	MEDS302BS	
Left Side Opening Door Model	—	_	
Right Side Opening Door Model	-	_	
Width	30-1	Inch	
Modes – Upper Cavity	(17) Bake, Broil, Roast, True Convection, Convection Bake, Convection Broil, Convection Roast, Warm, Pizza, Proof, Dehydrate, Speed Convection, Slow Roast, Steam, Steam Convection, Defrost, Reheat, Steam Programs		
Modes – Lower Cavity	(16) Bake, Broil, Roast, True Convection, Convection Bake, Convection Broil, Convection Roast, Warm, Pizza, Proof, Dehydrate, Speed Convection, Slow Roast, Maxbroil®, Max Convection Broil, Rotisserie		
Meat Probe	<b>★</b> Mult	ti-point	
Air Fry Capable*	*	*	
Home Connect® (Wi-Fi Enabled)	Upper 8	& Lower	
Steam Convection Oven Capacity	<b>★</b> 2.8	cu. ft.	
Oven Capacity	4.5 c	eu. ft.	
Telescopic Rack(s)		5	
SoftClose® Door	•	•	
Cleaning Type – Upper Cavity	Easy Clean, E	Ecolytic Clean	
Cleaning Type – Lower Cavity	Easy Clean	, Self Clean	
Star-K Certified	•	•	
Customize with Optional Accessories (see page 101 for details)	Half Size Cooking Pan, Half Size Perforated Cooking Pan, Full Size Cooking Pan, Full Size Perforated Cooking Pan, Full Size Baking Tray, Extra Large Universal Pan, Multi-point Meat Probe, Wire Rack for Steam Oven, Sponge, Broiler Pan, Large (Maxbroil®) Broiler Pan, Broile Grill, Large (Maxbroil®) Broiler Grill Set (2)		
★ Blue Knob Kit	WKNOBKT3W	_	

\*Available Spring 2024, Air Fry is available on select models via Wi-Fi, visit Thermador.com for details.

#### **★**Thermador® Exclusive

See page 101 for accessories

Visit Thermador.com for complete specifications or text a Thermador model number to 21432 to have specs sent to your phone











30-Inch Double Masterpiece® with Professional Handle

30-Inch Double	30-Inch Double	30-Inch Double	30-Inch Double	Professional Handle
Professional	Masterpiece®	Professional	Masterpiece®	Masterpiece®
POD302W	MED302WS	PO302W	ME302WS	ME302YP
POD302LW	MED302LWS	_	_	_
POD302RW	MED302RWS	_	_	_
		30-Inch		
Convection Bake, Conv Roast, Warm, Pizza, Pr Convection, Slow Ro	ast, True Convection, ection Broil, Convection oof, Dehydrate, Speed oast, Maxbroil®, Max roil, Rotisserie	Convection Bake, Conv Roast, Warm, Pizza, Pr	ast, True Convection, ection Broil, Convection oof, Dehydrate, Speed , Slow Roast	(11) Bake, Variable Broil (hi & low), Roast, True Convection, Convection Bake, Convection Broil, Convection Roast, Warm, Pizza, Proof Dough, Fast Preheat
	ast, Convection Bake, Convec rue Convection, Dehydrate, S			(5) Bake, Variable Broil (hi & low), Roast, Warm, Sabbath
<b>★</b> Mul	ti-point	•	•	_
•	•	•		_
		Upper & Lower		
•	_	_	_	_
	4.5 cu. ft. Upper	/ 4.5 cu. ft. Lower		4.6 cu. ft. Upper / 4.6 cu. ft. Lower
4	4	2		1
Drop-Dowr	n Door Only	•		•
	Easy Clean	, Self Clean		Self Clean
	Easy Clean	, Self Clean		Self Clean
•	•	•	•	•
		_		
WKNOBKT3W —		WKNOBKT3W	_	_

THERMADOR | BUILT-IN OVENS

# **Built-In Ovens**







30-Inch Triple with Speed Oven & Warming Drawer

Key Features	Professional	Masterpiece®	
Drop-Down Door Model	PODMCW31W	MEDMCW31WS	
Width	30-	Inch	
Modes – Upper Cavity	36 CookSmart® Auto Programs (including True Convection, Speed Convection, Broil, Convection Broil, Keep Warm) and Microwave Programs		
Modes – Lower Cavity	(16) Bake, Broil, Roast, True Convection, Convection Bake, Convection Broil, Convection Roast, Warm, Pizza, Proof, Dehydrate, Speed Convection, Slow Roast, Maxbroil®, Max Convection Broil, Rotisserie		
Meat Probe	<b>★</b> Multi-point		
Air Fry Capable*	•	•	
Warming Drawer	•	•	
Home Connect® (Wi-Fi Enabled)	Lower O	ven Only	
Upper Cavity Capacity	1.6 cu. ft. S	peed Oven	
Oven Capacity	4.5 c	cu. ft.	
Warming Drawer Capacity	2.5 c	cu. ft.	
Telescopic Rack(s)	;	3	
SoftClose® Door	•	•	
Cleaning Type – Lower Cavity	Easy Clean	, Self Clean	
Star-K Certified	•	•	
★ Blue Knob Kit	_	_	



#### **★** Thermador<sup>®</sup> Exclusive











30-Inch Double	30-Inch Double	30-Inch Double	30-Inch Double
with Speed Oven	with Speed Oven	with Microwave	with Microwave

Professional	Masterpiece®	Professional Masterpiece®		
PODMC301W	MEDMC301WS	POM301W	MEM301WS	
	30-	Inch		
36 CookSmart® Auto Programs (in Convection, Broil, Convection Bro and Microwa	il, Heating Programs, Keep Warm)	Melt Chocolate, Soften Ice Crea	r Reheat, Auto Defrost, Melt Butter, m, Soften Cream Cheese, Pizza, corn	
Convection Broil, Convection Roa Speed Convection, Slow Roast, I	Convection, Convection Bake, st, Warm, Pizza, Proof, Dehydrate, Maxbroil®, Max Convection Broil, sserie			
<b>★</b> Mult	ti-point	•	•	
•	•	•	•	
_	_	_	_	
	Lower O	ven Only		
1.6 cu. ft. S	peed Oven	1.6 cu. ft. l	Microwave	
	4.5 (	cu. ft.		
_	_	_	_	
;	3		I	
•	•	•	•	
	Easy Clean	, Self Clean		
•	•	•	•	
_	_	WKNOBKT3W	_	

Professional & Masterpiece®



#### Professional

- 1,000 Watts Microwave Power
- 10 Microwave Programs
- Sensor Cooking
- 10 Power Levels and 1.6 cu. ft. Capacity
- 36 CookSmart® Auto Programs
- Combines Convection Bake, Broil and Microwave

30-Inch - MC30WP



30-Inch



24-Inch

#### Professional & Masterpiece<sup>®</sup> MicroDrawer<sup>®</sup> Microwave

- 950 Watts Microwave Power
- 10 Microwave Programs
- 10 Power Levels and 1.2 cu. ft. Capacity
- Sensor Cooking
- Touch Open / Close

30-Inch - MD30WS

24-Inch - MD24WS



#### Masterpiece<sup>®</sup>

- 1,000 Watts Microwave Power
- 10 Microwave Programs
- Sensor Cooking
- 10 Power Levels and 1.6 cu. ft. Capacity
- 36 CookSmart® Auto Programs
- Combines Convection Bake, Broil and Microwave

30-Inch – MC30WS



#### Professional Drop-Down Door

- 950 Watts Microwave Power
- 10 Microwave Programs
- 10 Power Levels and 1.6 cu. ft. Capacity
- Sensor Cooking

30-Inch - MB30WP



#### Masterpiece\* Drop-Down Door

- 950 Watts Microwave Power
- 10 Microwave Programs
- 10 Power Levels and 1.6 cu. ft. Capacity
- Sensor Cooking

30-Inch - MB30WS



#### Custom Panel

- Warming Drawer with Telescopic Rails
- Custom Panel Ready
- SoftClose® Drawer
- 4 Temperature Settings: High, Medium, Low, and Proof

30-Inch - WD30W



#### Push To Open

- Warming Drawer
- Stainless Steel
- 4 Temperature Settings: High, Medium, Low, and Proof

30-Inch - WD30WC



#### Push To Open

- Storage Drawer
- Stainless Steel

30-Inch - SD30WC



#### Push To Open – Short

- Short Storage Drawer
- Stainless Steel
- Pairs with Thermador Steam Oven

30-Inch – SDS30WC









#### Gas





Redesigned with stunning contemporary grates, the latest iteration of Thermador Gas Cooktops offers our patented Pedestal Star® Burners and ExtraLow® Select.

#### Freedom<sup>®</sup> Induction





Enjoy unparalleled freedom of movement with the cooktop that automatically detects the presence of your cookware, and transfers all programmed settings to the next location whenever it's shifted.

# **Liberty**<sup>®</sup> **Induction**



Featuring 11 oval inductors divided into 3 cooking zones, each zone on the Liberty® Induction Cooktop can accommodate pots and pans from 4" to 10", as well as teppanyaki grills that measure up to 16" long.

# **Heritage Induction**





30-INCH

Heritage Induction puts power and precision at your fingertips. Superior responsiveness makes simmering, searing, boiling, and grilling second nature, while 17 power levels provide a range of cooking options.

#### Electric





With a dual-zone heat bridge, redesigned control panels, updated finishes, and a variety of layouts to choose from, Thermador Electric Cooktops allow you to truly personalize the way you cook.

# **Features COOKTOPS**



#### **★** Patented Pedestal Star\* Burner and QuickClean Base<sup>®</sup>

So unique, it belongs on a pedestal, our patented Pedestal Star® Burner is paired with a QuickClean Base® for easy cleanup.

#### \* ExtraLow Select

Perfect your delicate sauces with Thermador ExtraLow® Select. Offering an unbeatably wide temperature range, the feature provides five distinct simmer settings for consistency every time.

#### **★** Illuminated Control Panel with **Metal Knobs**

Signature metal knobs within a glass control design panel feature blue progressive illumination that adjusts to indicate the burner setting.

#### Up to 18,000 BTUs

The center burner offers up to 18,000 BTUs of power, delivering high heat that boils water faster and helps you achieve perfect searing.

#### Star-K Sabbath Compliant

Thermador gas cooktops are Star-K Sabbath Compliant.






#### **★** Blue Knob Kit

Accessorize any Patented Pedestal Star® Burner Gas Cooktop with a Signature Thermador Blue Knob Kit.

See page 99







# **Gas Cooktops**

36-INCH MASTERPIECE®



#### Patented Pedestal Star<sup>®</sup> Burner

- 5 Patented Pedestal Star® Burners (2 with ExtraLow® Select)
- 18,000 BTU Center Patented Pedestal Star® Burner
- QuickClean Base®
- Progressive Illuminated Light Ring Around Each Knob

36-Inch – SGSXP365TS



#### Patented Pedestal Star<sup>®</sup> Burner

- 5 Patented Pedestal Star® Burners
- 18,000 BTU Center Patented Pedestal Star® Burner
- QuickClean Base®

36-Inch – SGSP365TS



#### Patented Star\* Burner

- 5 Patented Star® Burners (2 with ExtraLow® Select)
- 16,000 BTU Center Star® Burner

36-Inch - SGSX365TS



See page 99 for accessories

#### Patented Star<sup>®</sup> Burner

Visit Thermador.com for complete specifications or text a Thermador model number to 21432 to have specs sent to your phone

- 5 Patented Star® Burners
- 16,000 BTU Center Star® Burner

36-Inch - SGS365TS

# **Gas Cooktops**

30-INCH MASTERPIECE®



#### Patented Pedestal Star<sup>®</sup> Burner

- 5 Patented Pedestal Star® Burners (2 with ExtraLow® Select)
- 18,000 BTU Center Patented Pedestal Star® Burner
- QuickClean Base®
- Progressive Illuminated Light Ring Around Each Knob

30-Inch – SGSXP305TS



#### Patented Pedestal Star<sup>®</sup> Burner

- 5 Patented Pedestal Star® Burners
- 18,000 BTU Center Patented Pedestal Star® Burner
- QuickClean Base®

30-Inch - SGSP305TS



#### Patented Star<sup>®</sup> Burner

- 5 Patented Star® Burners (2 with ExtraLow® Select)
- 16,000 BTU Center Star® Burner

30-Inch – SGSX305TS



#### Patented Star<sup>®</sup> Burner

- 5 Patented Star® Burners
- 16,000 BTU Center Star® Burner

30-Inch – SGS305TS



# Home Connect\* (Wi-Fi Enabled) with © Cooktop-Hood Sync

Freedom® and Liberty® induction cooktops can pair with a matching hood to synchronize and automatically turn on task lighting and ventilation when the cooktop is in use.



# ★ Freedom\* Largest Usable Cooking Surface

Featuring the largest fully usable cooking surface area on the market within its class—26% larger than the nearest competitor—the 36" Freedom® Induction cooking surface boasts 56 induction elements, allowing you to heat up to 6 pots anywhere on the cooktop.

#### **★** Freedom\* TeppanyakiPro\*

Divide your teppanyaki pan into one heated and one non-heated area, so you can quickly move ingredients on and off of the heat. Smart technology recognizes the shape of the pan and only delivers induction power to one side.

#### **★** Freedom\* Sapphire Glow\*

Unique to Thermador, Freedom® Sapphire Glow® is a light feature that delivers beyond aesthetics, with visual feedback when a pot is moved or heated.

#### **★** Freedom\* MyZone\*

Allowing you to change a preset power level simply by moving a pot or pan on the cooktop, this setting is perfect for challenging recipes that require frequent temperature changes.













# **Features**

COOKTOPS



#### ★ MoveMode®

Finished cooking the main course and ready to prepare the sauce? MoveMode® allows easy transfer of settings without having to reset power levels when moving a pot across the cooktop.

#### ★ 5.500W PowerBoost®

PowerBoost® increases element power by up to 50% to get your cookware to a higher temperature faster, so you can quickly boil water for pasta or heat oil before sautéing.

#### **★** PanBoost

Ideal for cooking with oil in a pan, PanBoost® technology provides 30 seconds of maximum power, then automatically lowers heat to continue cooking.

#### ★ Liberty\* HeatShift\*

Thermador HeatShift® allows you to change the power level by simply moving the pot across the cooking zone. Perfect for recipes that require moving from a sauté to a simmer.

#### ★ CookSmart®

Get consistent results for even the most complex recipes. CookSmart® includes preset frying levels so each dish is as exceptional as the last.

#### **★** 17 Power Levels

Thermador Induction Cooktops feature illuminated touch controls with 17 power settings for precise control.

#### **★** Heat Bridge Element (Electric)

A Thermador® Exclusive, this unique dual zone bridge element connects two round elements, enabling use of large oval or rectangular cookware to provide even heating, while limiting cold spots.

#### **★**Thermador® Exclusive

 $\label{prop:composition} \textit{Features vary by model}. \textit{ See Thermador.com or specification sheets for details}.$ 

# **Induction Cooktops**

36-INCH MASTERPIECE®





⚠ Home Connect

#### ≈ Freedom<sup>®</sup> Induction

- Freedom® Full Surface Induction
- PowerBoost®, PanBoost®, MoveMode®, TeppanyakiPro®, MyZone® and Cooking Sensor Mode
- Sapphire Glow®
- Dark Gray Glass

36-Inch Full Stainless Steel Frame – CIT36YWB

36-Inch Frameless Design – CIT36YWBB



## 

- Liberty® Full Surface Induction (3 XL Zones)
- PowerBoost®, PanBoost®, MoveMode®, HeatShift® and CookSmart®
- Titanium Gray Glass

36-Inch Full Stainless Steel Frame – CIT367YGS

36-Inch Frameless Design – CIT367YG



#### 

- Liberty® Full Surface Induction (3 XL Zones)
- PowerBoost®, PanBoost®, MoveMode®, HeatShift® and CookSmart®
- Silver Mirrored Finish

36-Inch Full Stainless Steel Frame – CIT367YMS

36-Inch Frameless Design – CIT367YM



- PowerBoost®
- Black Glass
- Frameless Design

# **Induction Cooktops**

30-INCH MASTERPIECE®



○ Home Connect



- Freedom® Full Surface Induction
- Dark Gray Glass
- Sapphire Glow
- Frameless Design

30-Inch - CIT30YWBB



#### Heritage Induction

- Heritage Induction with
- 4 Zones
- PowerBoost®
- Silver Mirrored Finish
- Frameless Design

30-Inch - CIT304YM



#### Heritage Induction

- Heritage Induction with 4 Zones
- PowerBoost®
- Black Glass
- Frameless Design

30-Inch - CIT304YB

# **Electric Cooktops**

36-INCH MASTERPIECE®

#### 5 Elements Plus Bridge

- Touch Controls
- CookSmart®
- Full Stainless Steel Frame

36-Inch – CET366YB



#### 5 Elements Plus Bridge

- Knob Controls
- Dual Zone Bridge Element
- Full Stainless Steel Frame

36-Inch – CEM366TB

# **Electric Cooktops**

30-INCH MASTERPIECE®



#### 4 Elements Plus Bridge

- Touch Controls
- CookSmart®
- Frameless Design

30-Inch - CET305YB



#### 4 Elements Plus Bridge

- Knob Controls
- Dual Zone Bridge Element
- Frameless Design

30-Inch - CEM305TB





#### Heritage Induction

- Heritage Induction with 5 Zones

36-Inch - CIT365YB











#### **Wall Hoods**



Create a bold, modern statement with a distinctive wall hood designed to complement our Masterpiece and Professional cooking collections.

## **Wall Chimney Hoods**



With adjustable chimney height to accommodate both high and low ceilings, you can customize your ventilation to meet your design needs.

#### **Drawer Slide-Out Hoods**



Exclusive to Thermador, Masterpiece® Drawer hood options include a chimney drawer hood or under cabinet version, featuring an increased capture area and a design that integrates with surrounding cabinetry.

#### **Island Hoods**



Creating a dramatic focal point in your kitchen, Thermador sleek and slim island hoods are purposefully designed to provide powerful performance without obstructing the view.

#### **Downdraft**



Masterpiece® downdraft ventilation are designed to pair with select Masterpiece® cooktops and seamlessly integrate within your countertop when not in use.

#### **Custom Hood Inserts**



Whether you choose to blend in with your surrounding cabinetry, or create a statement piece, you can opt for wall or island applications to suit your style and cooking surface.

# THERMADOR | VENTIL ATION

# Features PROFESSIONAL & MASTERPIECE®



#### Home Connect\* (Wi-Fi Enabled)



With Home Connect®, you can remotely start and monitor your appliances using the app, your smartwatch, and various smart home devices. This includes seamless integration with services like Amazon Alexa, enabling convenient hands-free voice control.



#### **Hood Sync**

Synchronize task lighting and ventilation automatically with cooktop when in use. Available only when paired with Thermador Freedom® and Liberty® cooktops that feature Home Connect®.

#### **Noise Control Technology**

Ventilation should be seen, not heard. Thermador quiet technology like Noise Control and Noise Control Deluxe  $^{\text{\tiny M}}$ , notably reduce noise while the hood is in use—so you can keep your focus on entertaining.

#### LED Lighting

Multi-level, vivid LED lighting highlights your first course to the last.

#### **Delay Shut-Off**

Delay Shut-Off runs the hood 10 minutes after you are done cooking to remove any lingering odors.

#### **Automatic Mode**

Automatic Mode adjusts the fan speed according to your cooking style.



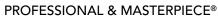














#### Heat Lamp

Keep food warm until it's ready to be served with infrared heat lamps on either side of the hood. The left and right heat lamps can also be used independently from each other and while the blower is off.

#### Variable Fan Speeds

Thermador hoods have four separate fan speeds that allow you to choose the right level for your cooking needs.

#### Clean Grease Filter Reminder

The filter button will illuminate when the dishwashersafe grease filter needs to be cleaned to ensure optimal performance.

#### Telescopic Design Downdraft

The Downdraft disappears seamlessly into the countertop for a sleek look. Available in two heights, 15" and 18", the telescopic design rises to capture heat, smoke, grease, and steam.

Ventilation shown with baffle handles available 2024. Ask your sales associate for details.

Features vary by model. See Thermador.com or specification sheets for details.

reatures vary by model. See Memadol.com or specification sheets for details.

60-Inch – PH60GWS

54-Inch – PH54GWS

48-Inch – PH48GWS

42-Inch – PH42GWS

36-Inch – PH36GWS



#### Professional

24-Inch Depth, 18-Inch Tall, Blowers Sold Separately

48-Inch - PH48HWS

36-Inch - PH36HWS

30-Inch - PH30HWS



#### Masterpiece\*

Includes Integrated Blower, 600 CFM

36-Inch – HMWB36WS

30-Inch - HMWB30WS



#### Masterpiece\*

Includes Integrated Blower, 1000 CFM

48-Inch - HMWB481WS

36-Inch - HMWB361WS



#### Masterpiece\*

Low Profile Design with Pull-Out Canopy, 600 CFM

36-Inch – HDDB36WS

30-Inch - HDDB30WS

Home Connect

#### **Wall Chimney Hoods** PROFESSIONAL & MASTERPIECE®



#### Professional

24-Inch Depth, Blowers Sold Separately

48-Inch – HPCN48WS

36-Inch - HPCN36WS



#### Masterpiece\*

Low Profile Design with Integrated Blower, 600 CFM

36-Inch – HMCB36WS

30-Inch – HMCB30WS

Home Connect

#### **Drawer Slide-Out Hoods MASTERPIECE®**



# Masterpiece\*

Drawer-Style Hood with Integrated Blower, 600 CFM

36-Inch – HMDW36WS

30-Inch - HMDW30WS

**Island Hoods** 

#### PROFESSIONAL & MASTERPIECE®



⚠ Home Connect

⚠ Home Connect

#### Professional

Low Profile Design, Blowers Sold Separately

54-Inch – HPIN54WS

42-Inch – HPIN42WS



### Masterpiece\*

Low Profile Design with Integrated Blower, 600 CFM

42-Inch - HMIB42WS

36-Inch - HMIB36WS

## Downdraft

**MASTERPIECE®** 

#### Masterpiece\*

Deluxe 18-Inch Telescopic Design, Blowers Sold Separately

36-Inch – UCVP36XS



#### Masterpiece\*

15-Inch Telescopic Design, Blowers Sold Separately

36-Inch – UCVM36XS

30-Inch – UCVM30XS

# **Custom Hood Inserts**

PROFESSIONAL & MASTERPIECE®



⚠ Home Connect

# Professional

Blowers Sold Separately

60-Inch - VCIN60GWS 54-Inch - VCIN54GWS

48-Inch - VCIN48GWS

42-Inch - VCIN42GWS

36-Inch - VCIN36GWS



○ Home Connect

#### $\bigcirc$ Masterpiece $^{\circ}$ Integrated Blower, 300 CFM

36-Inch - VCI3B36ZS

Integrated Blower, 600 CFM

30-Inch - VCI3B30ZS

36-Inch - VCI6B36ZS

30-Inch - VCI6B30ZS



# **Professional Ventilation Selection Guide**

#### PROFESSIONAL COLLECTION RANGES AND RANGETOPS

		2000年	27727222000	
		36-Inch Pro Grand	48-Inch Pro Grand / Pro Grand Steam	60-Inch Pro Grand / Pro Grand Steam
= Perfect Fit = Viable Opt	ion		27-Inch Depth	
	36-Inch PH36GWS	✓		
	42-Inch PH42GWS	<b>✓</b>		
annun -	48-Inch PH48GWS		<b>✓</b>	
27-Inch Depth, 18-Inch Tall Wall Hoods	54-Inch PH54GWS		<b>✓</b>	
	60-Inch PH60GWS			<b>✓</b>
	36-Inch HMWB361WS	✓		
23-Inch Depth, 11-Inch Tall Wall Hoods with Blower	48-Inch HMWB481WS		<b>✓</b>	
	30-Inch PH30HWS			
allum	36-Inch PH36HWS	<b>/</b>		
24-Inch Depth, 18-Inch Tall Wall Hoods	48-Inch PH48HWS			
	36-Inch HPCN36WS	<b>✓</b>		
24-Inch Depth Wall Chimney Hoods	48-Inch HPCN48WS		<b>/</b>	
	42-Inch HPIN42WS	<b>✓</b>		
Island Hoods	54-Inch HPIN54WS		<b>✓</b>	
	36-Inch VCIN36GWS	<b>✓</b>		
	42-Inch VCIN42GWS	✓		
	48-Inch VCIN48GWS		<b>✓</b>	
Custom Hood Inserts	54-Inch VCIN54GWS		<b>✓</b>	
	60-Inch VCIN60GWS			<b>✓</b>

# **Professional Ventilation Selection Guide**

#### PROFESSIONAL COLLECTION RANGES AND RANGETOPS

30-Inch Pro Harmony	36-Inch Pro Harmony		312 3 2 2	2.2 2 2 2	
(Dual-Fuel, Gas, and Induction)	(Dual-Fuel, Gas, and Induction)	48-Inch Pro Harmony	30-Inch Rangetop	36-Inch Rangetop	48-Inch Rangetop
	24-Inch Depth			24-Inch Depth	
<b>/</b>	(Induction Only)		<b>/</b>	<b>/</b>	
	<b>✓</b>			<b>✓</b>	
		<b>✓</b>			<b>✓</b>
		✓			✓
<b>✓</b>	<b>✓</b>		✓	<b>✓</b>	
		✓			✓
<b>✓</b>			<b>✓</b>		
<b>✓</b>	<b>✓</b>		<b>✓</b>	<b>✓</b>	
		✓			✓
<b>✓</b>	<b>✓</b>		<b>✓</b>	<b>✓</b>	
		✓			✓
<b>/</b>	<b>✓</b>		<b>/</b>	<b>✓</b>	
		<b>✓</b>			<b>✓</b>
<b>✓</b>	<b>✓</b>		<b>✓</b>	<b>✓</b>	
	<b>✓</b>			<b>✓</b>	
		<b>✓</b>			<b>✓</b>
		<b>✓</b>			<b>✓</b>

# Masterpiece® Ventilation Selection Guide MASTERPIECE® COLLECTION COOKTOPS AND 30-INCH PROFESSIONAL RANGES

AND RANGETOPS

<pre>= Perfect Fit</pre>		30-Inch Induction Cooktop	36-Inch Induction Cooktop
23-Inch Depth, 11-Inch Tall Wall Hoods with Blower	30-Inch HMWB30WS†	✓	
	36-Inch HMWB36WS <sup>†</sup>	<b>✓</b>	<b>✓</b>
Under Cabinet Drawer Wall Hoods with Blower	30-Inch HMDW30WS†	✓	
	36-Inch HMDW36WS <sup>†</sup>	<b>✓</b>	<b>✓</b>
Wall Chimney Hoods with Blower	30-Inch HMCB30WS <sup>†</sup>	✓	
	36-Inch HMCB36WS <sup>†</sup>	<b>✓</b>	<b>✓</b>
Wall Chimney Drawer Hoods with Blower	30-Inch HDDB30WS†	✓	
	36-Inch HDDB36WS <sup>†</sup>	<b>✓</b>	<b>✓</b>
Island Hoods with Blower	36-Inch HMIB36WS <sup>†</sup>	✓	
	42-Inch HMIB42WS <sup>†</sup>	<b>/</b>	✓
Custom Hood Inserts with Blower	30-Inch VCI3B30ZS <sup>†</sup>	✓	
	30-Inch VCI6B30ZS†	✓	
	36-Inch VCI3B36ZS†	<b>/</b>	<b>✓</b>
	36-Inch VCI6B36ZS†	<b>/</b>	<b>✓</b>
Downdrafts	30-Inch UCVM30XS	<b>✓</b>	
	36-Inch UCVM36XS / UCVP36XS		<b>✓</b>

For optimal performance, the width of the hood should equal that of the cooktop or rangetop or exceed it by 3 inches on either side. Install these hoods only with Thermador Blowers. †With the exception of Downdraft Ventilation, 30-Inch and 36-Inch Masterpiece Ventilation is also compatible with 30-Inch Pro Harmony Ranges and 30-Inch Professional Rangetops. Ventilation shown with baffle handles available Summer 2024. Ask your sales associate for details.

NOTE: Hood Sync between ventilation and cooktops is available only on Thermador Freedom® and Liberty® cooktops that feature

# Masterpiece® Ventilation Selection Guide MASTERPIECE® COLLECTION COOKTOPS AND 30-INCH PROFESSIONAL RANGES

AND RANGETOPS

		30-Inch Pro Harmony Range	36-Inch	0.000
30-Inch Cooktop (Gas and Electric)	36-Inch Cooktop (Gas and Electric)	(Dual-Fuel, Gas, and Induction)	Pro Harmony Range (Induction)	30-Inch Rangetop
<b>✓</b>		✓		<b>✓</b>
<b>/</b>	✓	<b>✓</b>	✓	<b>/</b>
<b>✓</b>		✓		<b>✓</b>
<b>/</b>	✓	<b>/</b>	✓	<b>/</b>
<b>✓</b>		✓		<b>✓</b>
<b>/</b>	✓	<b>✓</b>	✓	<b>/</b>
<b>✓</b>		<b>✓</b>		<b>✓</b>
<b>/</b>	✓	<b>✓</b>	✓	<b>/</b>
<b>✓</b>		✓		<b>✓</b>
<b>/</b>	✓	<b>✓</b>	✓	<b>/</b>
<b>✓</b>		(Induction Only)		
<b>✓</b>		<b>✓</b>		<b>✓</b>
<b>✓</b>	<b>✓</b>		<b>✓</b>	
<b>✓</b>	<b>✓</b>	<b>✓</b>	<b>✓</b>	<b>/</b>
<b>✓</b>		(Induction Only)		
	<b>✓</b>		(Induction Only)	





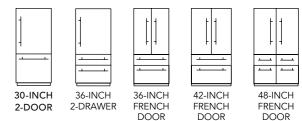






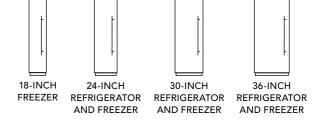
#### **Bottom Freezers**

The New Freedom® Bottom Freezer Refrigeration Collection offers single configuration solutions that provide more features, more innovation, and exceptional performance.



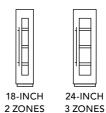
#### Fresh Food and Freezer Columns

Featuring first of its kind innovation, Thermador Freedom® Fresh Food and Freezer Columns are customizable both inside and out.



#### **Wine Columns**

An absolute must for wine connoisseurs, Thermador Wine Columns offer multiple zone control to ensure your wines are stored at the optimum temperature and humidity.



#### **Under-Counter**

Select from a wide variety of Under-Counter configurations that fit all the ways you choose to cool in the kitchen and beyond.







REFRIGERATOR WINE REFRIGERATOR

REFRIGERATOR DRAWER

### **Customize Your Exterior**

Our award winning Freedom® Collections offers customized exteriors in three simple steps.

- 1. Choose your unit: Refrigerator, Freezer, Bottom Freezer, Wine Column or Under-Counter.
- 2. Choose your panel: stainless steel for a standout look, or custom panel for seamless integration with the rest of your cabinetry.



Stainless Steel Panel

Custom Panel

3. Choose your handle design: Masterpiece®, Professional, or custom handles. See page 110 for details.





Masterpiece®

Professional

Visit THERMADOR.COM for details on building your custom refrigeration.











# **Features**

#### FREEDOM® REFRIGERATION

#### Home Connect\* (Wi-Fi Enabled)



Our Home Connect® app integrates with smart home devices and services like Amazon Alexa, and allows for remote temperature control and notifications when the door is left open.



#### **Stainless Steel Interior**

Our premium-grade stainless is beautifully crafted to create a boldly elegant interior, that's unmistakably Thermador.

#### Theater Lighting

Open the door to vivid and elegant theater-style LED lighting that ensures visibility while limiting hot spots.

#### **Open Door Assist**

Select models feature Auto Door Opening technology, allowing for a handleless design and giving the flexibility to either push or pull open for a luxurious touch.

#### Touchscreen Display

A touchscreen display panel controls settings, including individual temperature control and lighting.

#### **Soft Close Doors and Drawers**

Revel in a gentle, quiet glide when you open or close doors or interior drawers.

#### **Gallon Bins**

Designed to accommodate your storage needs, the Gallon Bins in our shelving system can be placed to your liking on the refrigerator door.

#### All-Leg Leveling

All-leg leveling allows for quicker and faster installation.





# All-New Bottom **Freezers**

FREEDOM® REFRIGERATION

#### **★** ThermaFlex<sup>™</sup> Drawer

Freeze. Chill. Store. All in one drawer. Experience the flexibility to change the temperature based on your storage needs. Pre-set temperatures include: Freezer, Soft Freeze, Fridge, Beverage and Meat/Fish. Additional settings in the control panel include Deli/Cheese, Pastry and Custom.

#### **★** All-New Entertaining Ice\* and Signature Diamond Ice

Easily access two kinds of ice including Entertaining Ice\* and signature Diamond Ice. Entertaining Ice is intentionally designed with craft cocktails in mind, and our exclusive diamond shape is artfully crafted to maximize the chill. \*42-inch and 48-inch models only

#### **Interior Cameras**

View your refrigeration inventory from anywhere. Remotely access the built-in interior cameras from your mobile device with the Home Connect® app.

#### **★** Easy-Access Deli Drawer

Convenient open-face Deli Drawer provides easy storage for cheese and charcuterie.

#### **Internal Water Dispenser**

Fresh, chilled water is at your fingertips with our UltraClarityPro® water filter that removes 99% of impurities.













# **All-New Bottom Freezers**

FREEDOM® REFRIGERATION

#### **★** ThermaFresh® Pro Drawers

ThermaFresh® Pro Drawers optimize temperature and humidity with 10-one touch settings, and features an ethylene absorber that slows down the ripening process so produce stays fresh longer.

#### **Full-Color Touchscreen Display**

Intuitively customize settings with a redesigned full-color touchscreen, and enjoy even more control options with the Home Connect® app.

#### Adjustable Shelving

Split-level shelves allow for increased flexibility to meet your storage needs.

#### Replacement Made Easy

Our 36-inch, 42-inch and 48-inch bottom-freezer refrigerators fit into existing 36, 42 and 48-inch spaces, making it easy for you to replace your current product.

**★** Thermador<sup>®</sup> Exclusive

# IFRMADOR | FREEDOM® REFRIGERATION

# Fresh Food Columns

FREEDOM® REFRIGERATION

#### **★** Cool Air Flow Technology

Thermador refrigerators and freezers have never been more energy efficient. Proprietary Cool Air Flow, upgraded with a quieter fan, evenly distributes cold air throughout all parts of the unit.

#### **★** Delicate Produce Bins

Avoid bruised produce and damaged herbs. Store your fresh-from-the-garden fruits and vegetables in luxury with removable Soft Close Delicate Produce Bins (optional accessory).

#### **★** ThermaFresh® System

With advanced and improved cooling technology, the ThermaFresh® System provides humidity control and temperature management where you need it most.

#### **★** Free Flow Cold Air System

Free Flow Cold Air System adjusts the temperature of refrigeration doors to help keep items placed on interior shelves cool.











# **Freezer Columns**

FREEDOM® REFRIGERATION

#### **★** Diamond Ice

An eye-catching addition to any party, Thermador Diamond Ice features a unique shape that elevates your glass and your chill. Use Diamond Ice in your favorite craft cocktails to make a lasting impression.

#### **★** SuperFreeze\*

Get cooler, faster. Whether you're just returning from the market or freezing for future use, SuperFreeze brings food to its ideal preservation temperature after placing it in the freezer.

#### **In-Door Dispenser**

With intuitive touch controls and completely integrated installation, the Thermador In-Door Ice and Water Dispenser is sleeker than ever. Proximity Sensor and stunning lighting make for a captivating filtered water solution (select models).

#### **Full Width Ice Drawers**

Full-width ice drawers have the capacity to hold more ice to help prepare for larger gatherings.

#### 36-Inch Freezer Column

36" columns offer ample space for interior storage, enabling you to customize different sizes for freezer preservation.

#### **★**Thermador\* Exclusive

Features vary by model. See Thermador.com or specification sheets for details.

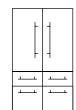


# Refrigeration Solutions

#### **DESIGNED WITH YOUR NEEDS IN MIND**

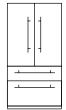
Our new 48-inch and 42-inch Bottom Freezer offerings are crafted to slip effortlessly into your kitchen layout, requiring just one plug. Fits into a 41.5-inch or 47.5-inch space or fully flush in a 42-inch or 48-inch space without the need to adjust existing cabinetry.

# 48-Inch Solution



48-Inch Bottom Freezer French Door Refrigerator

# 42-Inch Solution



42-Inch Bottom Freezer French Door Refrigerator









## Wine Columns

FREEDOM® REFRIGERATION

#### **Store Your Entire Collection**

Thermador Wine Columns can hold up to 92 bottles (or up to 99 bottles with additional shelf.\*) Whether you're hosting a large gathering or simply enjoying a glass of wine at the end of the day, Thermador Wine Columns make every sip exceptional.

#### 3-Zone Temp Control

From Chardonnay, to Pinot, to Rosé, store all of your wines at the optimum temperature. The Thermador 24" Wine Column features UV glass and is equipped with three separate zones for individual temperature control.

#### **★** Presenter Shelf

Beautifully designed Presenter Shelf made of Wenge wood and aluminum boasts a stylish design allowing you to place your favorite wines front and center.

#### **★** Diamond Dowles

Unique, diamond-shaped wooden dowels help control wine sediment by cradling bottles of every size for stability, as well as offer elegant presentation.

#### **Hidden Rails**

In these seamlessly designed wine columns, the ball bearings and rails are completely out of sight. All you can see—and feel—is luxury.



\*Additional shelf sold separately; see accessories section, pages 112–113

#### **★**Thermador\* Exclusive

Features vary by model. See Thermador.com or specification sheets for details.

## **Bottom Freezers**

#### FREEDOM® REFRIGERATION









#### 30-Inch Bottom Freezer 2 Door

- Reversible Door Swing
- Diamond Ice
- Open Door Assist
- Build Your Custom Column by Choosing a Panel and Handle

30-Inch - T30IB905SP



#### Bottom Freezer 2 Drawer, Panel-Ready

- ThermaFlex™ Drawer
- Dedicated Drawer with Dual Ice: Entertaining Ice and Diamond Ice
- 4 Interior Cameras
- Internal Water Dispenser
- Build Your Custom Column by Choosing a Panel and Handle

42-Inch - T42IT100NP



#### 2 Drawer, Panel-Ready

- Reversible Door Swing
- ThermaFlex $^{\mathsf{\tiny{TM}}}$  Drawer
- Dedicated Ice Zone with Diamond Ice
- 3 Interior Cameras
- Internal Water Dispenser
- Build Your Custom Column by Choosing a Panel and Handle

36-Inch - T36IB100SP



#### ≈ 48-Inch French Door Bottom Freezer 4 Drawer, Panel-Ready

- ThermaFlex™ Drawer
- Dedicated Drawer with Dual Ice: Entertaining Ice and Diamond Ice
- 4 Interior Cameras
- Internal Water Dispenser
- Build Your Custom Column by Choosing a Panel and Handle

48-Inch - T48IT100NP



#### ≈ 36-Inch French Door **Bottom Freezer** 2 Drawer, Panel-Ready

- ThermaFlex $^{\mathsf{\tiny{TM}}}$  Drawer
- Dedicated Ice Zone with Diamond Ice
- 4 Interior Cameras
- Internal Water Dispenser
- Build Your Custom Column by Choosing a Panel and Handle

36-Inch - T36IT100NP

## **Pre-Assembled Bottom Freezers**

FREEDOM® REFRIGERATION, PROFESSIONAL

⚠ Home Connect







#### 30-Inch Bottom Freezer Pre-Assembled 2 Door

- Reversible Door Swing
- Diamond Ice
- Open Door Assist
- Pre-assembled with Stainless Steel Panels, Professional Handles and Frame Kit

30-Inch - T30BB925SS



#### **Bottom Freezer** Pre-Assembled 2 Drawer

- ThermaFlex™ Drawer
- Dedicated Drawer with Dual Ice: Entertaining Ice and Diamond Ice
- 4 Interior Cameras
- Internal Water Dispenser
- Pre-assembled with Stainless Steel Panels, Professional Handles and Frame Kit

42-Inch - T42BT120NS



#### ≈ 36-Inch Bottom Freezer Pre-Assembled 2 Drawer

- Reversible Door Swing
- ThermaFlex $^{\mathsf{T}}$  Drawer
- Dedicated Ice Zone with Diamond Ice
- 3 Interior Cameras
- Internal Water Dispenser
- Pre-assembled with Stainless Steel Panels, Professional Handles and Frame Kit

36-Inch - T36BB120SS



#### ≈ 48-Inch French Door **Bottom Freezer** Pre-Assembled 4 Drawer

- ThermaFlex<sup>™</sup> Drawer
- Dedicated Drawer with Dual Ice: Entertaining Ice and Diamond Ice
- 4 Interior Cameras
- Internal Water Dispenser
- Pre-assembled with Stainless Steel Panels, Professional Handles and Frame Kit

48-Inch - T48BT120NS



#### ≈ 36-Inch French Door Bottom Freezer Pre-Assembled 2 Drawer

- ThermaFlex™ Drawer
- Dedicated Ice Zone with Diamond Ice
- 4 Interior Cameras
- Internal Water Dispenser
- Pre-assembled with Stainless Steel Panels, Professional Handles and Frame Kit

36-Inch - T36BT120NS



## **Pre-Assembled Bottom Freezers**

FREEDOM® REFRIGERATION, MASTERPIECE®

⚠ Home Connect







#### ≈ 30-Inch Bottom Freezer Pre-Assembled 2 Door

- Reversible Door Swing
- Diamond Ice
- Open Door Assist
- Pre-assembled with Stainless Steel Panels, Masterpiece® Handles and Frame Kit

30-Inch - T30BB915SS



#### Bottom Freezer Pre-Assembled 2 Drawer

- ThermaFlex™ Drawer
- Dedicated Drawer with Dual Ice: Entertaining Ice and Diamond Ice
- 4 Interior Cameras
- Internal Water Dispenser
- Pre-assembled with Stainless Steel Panels, Masterpiece® Handles and Frame Kit

42-Inch - T42BT110NS



#### ≈ 36-Inch Bottom Freezer Pre-Assembled 2 Drawer

- Reversible Door Swing
- ThermaFlex<sup>™</sup> Drawer
- Dedicated Ice Zone with Diamond Ice
- 3 Interior Cameras
- Internal Water Dispenser
- Pre-assembled with Stainless Steel Panels, Masterpiece® Handles and Frame Kit

36-Inch – T36BB110SS



### **Bottom Freezer** Pre-Assembled 4 Drawer

- ThermaFlex™ Drawer
- Dedicated Drawer with Dual Ice: Entertaining Ice and Diamond Ice
- 4 Interior Cameras
- Internal Water Dispenser
- Pre-assembled with Stainless Steel Panels, Masterpiece® Handles and Frame Kit

48-Inch - T48BT110NS



#### ≈ 36-Inch French Door Bottom Freezer Pre-Assembled 2 Drawer

- ThermaFlex™ Drawer
- Dedicated Ice Zone with Diamond Ice
- 4 Interior Cameras
- Internal Water Dispenser
- Pre-assembled with Stainless Steel Panels, Masterpiece® Handles and Frame Kit

36-Inch - T36BT110NS

## Freestanding French Door Bottom Freezer FREESTANDING REFRIGERATION, PROFESSIONAL & MASTERPIECE®

⚠ Home Connect



Introducing the first-ever Thermador Freestanding Refrigerator. Get an instant preservation upgrade featuring Dual Evaporator and Dual Compressors for optimized freshness, hidden hinges and venting for a seamless exterior, plus best-in-class theater lighting. Achieve the appearance and performance of built-in refrigeration without the need to adjust existing cabinetry.

#### 36-Inch Freestanding Bottom Freezer French Door Features

- Counter-depth 72" Tall Appliance
- Built-in Look Exterior Design
- Dual Evaporator / Dual Compressor
- Illuminated Back Wall
- Temperature and Humidity Freshness Drawers
- Stainless Steel ThermaFresh Mats
- Internal Water
- Diamond Ice
- Home Connect®
- Full Extension Metal Drawer Rails







36-Inch with Masterpiece® Handles –

## Fresh Food **Columns**

FREEDOM® REFRIGERATION O Home Connect









- Reversible Door Swing
- Open Door Assist
- Build Your Custom Column by Choosing a Panel and Handle

24-Inch - T24IR905SP



#### 

- Reversible Door Swing
- Open Door Assist
- Build Your Custom Column by Choosing a Panel and Handle

30-Inch - T30IR905SP



#### 

- Reversible Door Swing
- Open Door Assist
- Build Your Custom Column by Choosing a Panel and Handle

Visit Thermador.com for complete specifications or text a Thermador model number to 21432 to have specs sent to your phone

36-Inch - T36IR905SP

## Freezer Columns **External Dispenser**

FREEDOM® REFRIGERATION O Home Connect









- Diamond Ice
- Open Door Assist
- Build Your Custom Column by Choosing a Panel and Handle

18-Inch with Left-Hand Door Swing - T18ID905LP

18-Inch with Right-Hand Door Swing – T18ID905RP



### ≈ 24-Inch Freezer External Ice & Water Dispenser

- Diamond Ice
- Open Door Assist
- Build Your Custom Column by Choosing a Panel and Handle

24-Inch with Left-Hand Door Swing – T24ID905LP

24-Inch with Right-Hand Door Swing - T24ID905RP

## Freezer Columns **Internal Ice Maker**

FREEDOM® REFRIGERATION O Home Connect





#### Internal Diamond Ice Maker

- Reversible Door Swing
- Diamond Ice
- Open Door Assist
- Build Your Custom Column by Choosing a Panel and Handle

18-Inch - T18IF905SP



#### Internal Diamond Ice Maker

- Reversible Door Swing
- Diamond Ice
- Open Door Assist
- Build Your Custom Column by Choosing a Panel and Handle

24-Inch - T24IF905SP



#### ≈ 30-Inch Freezer Internal Diamond Ice Maker

- Reversible Door Swing
- Diamond Ice
- Open Door Assist
- Build Your Custom Column by Choosing a Panel and Handle

30-Inch - T30IF905SP



### ≈ 36-Inch Freezer Internal Diamond Ice Maker

- Reversible Door Swing
- Diamond Ice
- Open Door Assist
- Build Your Custom Column by Choosing a Panel and Handle

36-Inch - T36IF905SP

## Wine Preservation Columns

FREEDOM® REFRIGERATION O Home Connect







#### 

- Reversible Door Swing
- Open Door Assist
- Build Your Custom Column by Choosing a Panel and Handle
- 2 Temperature Zones

18-Inch - T18IW905SP



#### 24-Inch Wine Preservation

- Reversible Door Swing
- Open Door Assist
- Build Your Custom Column by Choosing a Panel and Handle
- 3 Temperature Zones

24-Inch - T24IW905SP







## Refrigerators with Glass Door

**UNDER-COUNTER FREEDOM® REFRIGERATION** 

#### Features

- Customizable Cooling Modes (Fridge, Pantry and Bar)
- Quick Chill
- Soft Close Door
- Door Open Alarm
- LED Theater Lighting
- Fully Adjustable Tempered Glass Shelves
- Touch Electronic Controls
- 24-Inches Wide



#### Professional Handle

Left-Hinged – T24UR925LS Right-Hinged - T24UR925RS



#### Masterpiece® Handle

Left-Hinged – T24UR915LS Right-Hinged - T24UR915RS



**Custom Panel** 

Left-Hinged – T24UR905LP Right-Hinged – T24UR905RP

## Wine Reserves with **Glass Door**

**UNDER-COUNTER FREEDOM® REFRIGERATION** 

#### Features

- Dual Zone Wine Storage
- Fully Independent Adjustable Temperature Zones
- UV Resistant Tempered Glass Door
- Soft Close Door
- Door Open Alarm
- LED Theater Lighting
- Touch Electronic Controls
- 24-Inches Wide



Professional Handle

Left-Hinged – T24UW925LS Right-Hinged – T24UW925RS



Masterpiece<sup>®</sup> Handle

Left-Hinged – T24UW915LS Right-Hinged – T24UW915RS



Custom Panel

Left-Hinged – T24UW905LP Right-Hinged - T24UW905RP



## **Double Drawer** Refrigerators

**UNDER-COUNTER FREEDOM® REFRIGERATION** 

#### Features

- Customizable Cooling Modes (Fridge, Pantry and Bar)
- Soft Close Drawers
- Customizable Drawer Organization
- Drawer Open Alarm
- Quick Chill
- LED Lighting
- Drawer Mats
- Touch Electronic Controls
- 24-Inches Wide



Professional Handles

T24UR925DS



Masterpiece® Handles

T24UR915DS



Custom Panel

T24UR905DF

## **Double Drawer** Refrigerator/Freezer

**UNDER-COUNTER FREEDOM® REFRIGERATION** 

#### **Features**

- Customizable Cooling Modes in Refrigerator Drawer (Fridge, Pantry and Bar)
- Freezer Drawer with Filtered Automatic Ice Maker
- Soft Close Drawers
- Customizable Drawer Organization
- Drawer Mats
- Drawer Open Alarm
- Quick Chill
- LED Lighting
- Touch Electronic Controls
- 24-Inches Wide



**Professional Handles** 

T24UC925DS



Masterpiece® Handles

T24UC915DS



**Custom Panel** 

T24UC905DP



See pages 112–113 for accessories Visit Thermador.com for complete specifications or text a Thermador model number to 21432 to have specs sent to your phone







# The Versatility of Design

DISHWASHERS

With options for Stainless Steel paired with our Professional or Masterpiece® handles, or a custom panel with design of your choice, explore unique options to perfectly complement your kitchen design.



Flat Stainless Steel Panel with Professional Handle



Flat Stainless Steel Panel with Masterpiece® Handle



Custom Panel to Match Your Cabinetry

## Fully Flush Custom Panel Dishwashers

#### **Custom Design**

Match your dishwasher to your kitchen's custom cabinetry for complete integration and fully flush installation.

Thermador Star Sapphire® and Sapphire® custom panel dishwashers feature Push to Open, allowing for a sleek handle-less design.

#### **Protect Your Fine Wood Cabinets**

Thermador dishwashers feature a unique condensation drying system designed to reduce the risk of steam damage over time to custom panel wood cabinetry and countertops. The closed system heats dishes with hot water from the final rinse, resulting in the ultimate drying performance.

## **Features**

**DISHWASHERS** 

#### Home Connect\* (Wi-Fi Enabled)



Use the exclusive Home Connect® app to refine your cleanup routine with remote control and receive timely notifications that keep track of every dish tab so you never run out.



#### **NSF**\* Sanitization

All Thermador dishwashers are NSF®-certified to offer a high-temperature sanitizing setting that reduces bacteria by up to 99.99%.

#### **ZoneControl**<sup>™</sup> **Spray Arm**

The ZoneControl™ Spray Arm amplifies the exceptional PowerWash<sup>™</sup> performance by letting you customize the cleaning power to deep clean even the most challenging dishes, no matter where you place them.

#### StarDry<sup>™</sup> with Zeolite

Our most innovative drying solution,  $\mathsf{StarDry}^{\scriptscriptstyle\mathsf{TM}}$  with Zeolite dries everything—even plastics—so there's no need for hand drying.

#### **★** Folding Glass Care Rack

The Star Sapphire® Dishwasher allows you to securely wash up to 18 large wine glasses at once. An ideal feature for entertaining.

#### Adjustable Chef's Tool Drawer<sup>®</sup>

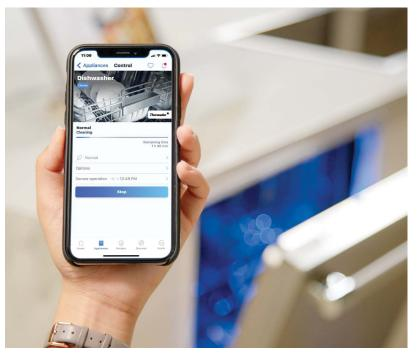
The adjustable Chef's Tool Drawer® provides the ultimate flexibility to accommodate a wide variety of utensils and hardto-place items with flexible wings to create additional capacity.

#### **Crystal Protect**

Crystal Protect neutralizes water hardness to clean your glassware without leaving spots behind.













## **Features**

**DISHWASHERS** 

#### **★** Multi-Color Star Glow

Star Glow sets the mood, illuminating the dishwasher interior in a variety of colors via Home Connect®.

#### **★** Sapphire Glow\*

Brilliant blue light illuminates the interior of the open dishwasher for a luxurious glow.

#### Time Remaining PowerBeam®

Always know where you stand with the Time Remaining PowerBeam®, which projects a countdown of the cycle's remaining time onto the floor below.

#### **★** Blue PowerBeam<sup>®</sup>

The PowerBeam® projects a blue light onto the floor to indicate when the dishwasher is in use.

#### **Powerfully Quiet**

Thermador dishwashers clean and dry quietly so you can focus on after-dinner conversation—with the Star Sapphire® offering the most silent operation in our suite at 42 dBA.

#### 3-Level Adjustable Rack

The upper rack is designed to be raised to accommodate large stock pots or cookie sheets on the bottom rack, or lowered to fit taller wine glasses on the upper rack.

#### **Flexible Folding Tines**

Flexible Folding Tines fold down to accommodate larger pots, pans, and dishes.

#### **★** Push to Open

Thermador Star Sapphire® and Sapphire® Custom Panel Dishwashers allow you to open the door with a push, adding a luxurious touch and the option for a sleek handle-less design.

#### **★**Thermador<sup>®</sup> Exclusive

Features vary by model. See Thermador.com or specification sheets for details.

**★** Thermador\* Exclusive



# Star Sapphire®

DISHWASHERS

○ Home Connect



Professional Handle

DWHD661EFP



DWHD661EFM



DWHD661EPR

Key Features	Star Sapphire®
Home Connect® (Wi-Fi enabled)	•
Quiet	42 dBA
LED Display with Touch Controls	•
Cycles / Options	6+3 Cycles Available in Home Connect® 6+1 Options Available in Home Connect®
Chef's Tool Drawer® Third Rack	Adjustable
Indicator Light	Time Remaining PowerBeam®
NSF®-Certified* Sanitize Cycle / Option	•
Stainless Steel Tub	•
3-Level Adjustable Upper Rack	•
ZoneControl™ Spray Arm	•
StarDry <sup>™</sup> with Zeolite	•
Flexible Folding Tines	•
★ Lower Rack Folding Glass Care Rack	•
Interior Light	★ Multi-color Star Glow
★ Push to Open	Custom Panel Model Only
Crystal Protect Water Softener System	•
ENERGY STAR® Certified	•

#### **★**Thermador\* Exclusive

See page 109 for accessories Visit Thermador.com for complete specifications or text a Thermador model number to 21432 to have specs sent to your phone

\*Certification to NSF / ANSI Standard 184 for residential dishwashers

## Sapphire®

DISHWASHERS

○ Home Connect

## **Emerald**<sup>®</sup>

**DISHWASHERS** 

Professional Handle



DWHD640EFP

DWHD640EFM



DWHD660EFP



DWHD660EFM

DWHD660EPR



 $\stackrel{\textstyle <}{\mathop{ \Longleftrightarrow}}$  Custom Panel

© Custom Panel

DWHD640EPR

Sapphire®	Emerald®
•	•
44 dBA	48 dBA
•	•
6+3 Cycles Available in Home Connect® 6+1 Options Available in Home Connect®	6+2 Cycles Available in Home Connect® 4+1 Options Available in Home Connect®
Adjustable	•
<b>★</b> Blue PowerBeam®	<b>★</b> Blue PowerBeam®
•	•
•	•
•	•
•	_
•	_
•	_
_	_
★ Blue Sapphire Glow®	_
Custom Panel Model Only	_
-	_
•	•

See page 109 for accessories Visit Thermador.com for complete specifications or text a Thermador model number to 21432 to have specs sent to your phone



# **Entertainer's Corner**

#### A DESTINATION SPOT, AT HOME

Enjoy barista-style coffee or sip on craft cocktails—all within the luxury and tranquility of your own home.



24-Inch Built-In Coffee Machine



24-Inch Custom Panel Star Sapphire® Dishwasher



24-Inch Built-In Panel-Ready Wine Preservation Column









# **Features BUILT-IN COFFEE MACHINE**

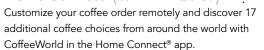




PLUMBED

NON-PLUMBED

#### Home Connect\* (Wi-Fi Enabled)





Home Connect

#### Coffee Playlist

Using your mobile device, set your machine to make multiple cups of coffee consecutively, in the order you choose—so you can prepare drinks for each guest right from the dinner table, without ever missing a beat.

#### **Coffee Customization**

Perfect for frequent selections, coffee customization settings store up to 8 personalized beverages by name so you can program their favorite drinks—from a single shot espresso, to tea, to extra-large cappuccinos.

#### Automatic Cleaning

Using both hot water and steam, the machine features a fully automatic rinse program at turn-on and turn-off, so it's always ready for the next fresh-tasting pour.

#### **Insulated Stainless Steel Milk Container**

Insulated stainless steel milk containers are perfect for coffee and espresso drinks with your favorite type of milk—be it soy, almond, or oat.

#### **Installation Options**

A water and drain connection eliminate the need to empty a drip tray, while water replenishment flows water directly into your machine from your plumbed source, eliminating the need to fill a water container.

#### NON-PLUMBED

Thermador non-plumbed Built-in Coffee Machines can be installed without an additional water line in your home enabling installation in the bedroom, guest room, office and beyond.

# COFFEE MACHINE

FOR MASTERPIECE® & PROFESSIONAL COLLECTIONS

With 8 personalized beverages by name, your family and guests can program their favorite coffee and tea beverages. And with options for both plumbed and non-plumbed units, you can incorporate in any room in the home.

Shown: TCM24PS-24-Inch Built-In Coffee Machine

## **Built-In Coffee Machine**

## 24-INCH PROFESSIONAL & MASTERPIECE®









- Direct Plumbed Installation for Water and Drain Connection
- Home Connect® (Wi-Fi enabled)

24-Inch – TCM24PS

○ Home Connect



### 

- Refillable Water Reservoir
- Home Connect® (Wi-Fi enabled)

24-Inch – TCM24TS


○ Home Connect



### Optional Accessory

- TCM24PS shown with optional trim kit

30-Inch Stainless Steel Trim Kit – TCMTK30RS

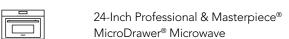


# **Must-Have Spaces**

#### THINK OUTSIDE THE KITCHEN

Bring Thermador into ancillary spaces to add a touch of luxury. Whether you're enhancing your bedroom or completing your wet bar, refine your daily rituals with Thermador luxury smart appliances designed for exceptional living.











## **All Professional Ranges**

**ACCESSORIES** 



## Pro Harmony<sup>\*</sup> Ranges Blue Knob Kit 🛮 🐔



Blue Knob Kit	For Use on These Pro Harmony® Ranges
PARKB3XHY	PRG304WH, PRG305WH, PRG366WH
PARKB30HY	PRD304WHU, PRD305WHU
PARKB36DHY	PRD364WDHU, PRG364WDH
PARKB36HY	PRD366WHU
PARKB48CHY	PRD486WDHU
PARKB48DHY	PRG486WDH
PARKB3XIHB	PRI30LBHU, PRI36LBHU

#### **Pro Grand\* Ranges Blue Knob Kit**



Blue Knob Kit	For Use on These Pro Grand® Ranges
PARKB36IGY	PRD364WIGU
PARKB36GY	PRG366WG
PARKB36CGY	PRD366WGU, PRD364WDGU, PRG364WDG
PARKB48CGY	PRD486WDGU, PRD486WIGU, PRD48WISGU
PARKB48SGY	PRG486WDG, PRD48WDSGU
PARKB60CGY	PRD606WEG
PARKB60SGY	PRD606WESG

#### **Wok Ring**



**PWOKRINGHC** 

#### **Chopping Block / Cutting Board**



PA12CHPBLK - 12-Inch

#### Accessories with Non-Stick High-Release Coating



Griddle Sits on Top of Grates Over 2 Patented Pedestal Star® Burners PAGRIDDLE



Pro Grill with Tray (for Griddle Models) PA12GRILLW - 12-Inch

#### **Accessories with Fusion Coating**



Pro Griddle with Tray (Fusion Coating Option for Griddle Models)

PAGRIDLFW - 12-Inch



Pro Grill with Tray (for Griddle Models) PA12GRILFW - 12-Inch

#### **Griddle Covers**



For 48-inch and 36-inch Models with Griddle PA12LCVRW - 12-Inch



For 60-inch Pro Grand Models with Double Griddle PA24CVRR - 24-Inch

#### **High Altitude Kits**

Natural Gas or Dual Fuel Ranges, 5,400 ft. to 10,200 ft.

PAALTKITH - Pro Harmony Ranges

PAALTKITGW - Pro Grand Ranges

Gas or Dual-Fuel Models Connected to LP Gas, 10,000 ft. to 10,200 ft.

**Contact Customer Support** 

#### LP Conversion Kits



Pro Grand Dual Fuel Models with 4 and 6 Burners PALPKITDGW

Pro Grand Gas Models with 4 and 6 Burners **PALPKITGGW** 

Pro Harmony Dual Fuel Models with 4 and 6 Burners **PALPKITHW** 

Pro Harmony Gas Models with 4 and 6 Burners **PALPKITGA** 

Pro Harmony Gas Models with 6 Burners + Griddle PALPKITGA6

Pro Harmony Dual-Fuel Model PRD305WH Only (5 Burners)

PALPKITHW5

Pro Harmony Gas Model PRG305WH only (5 Burners) PALPKITHA5

## **Pro Harmony® Ranges**

**ACCESSORIES** 

#### Backguards\*



7-Inch Low Backguard PA48WLBH - 48-Inch PA36WLBH - 36-Inch PA30WLBH - 30-Inch

## **Pro Harmony**\* **Induction Adds This Accessory**:

Non-Stick Induction Grill



TGRILLPANX – 17" x 9"

## **Pro Grand®Ranges ACCESSORIES**

#### Backguards\*



7-Inch Low Backguard PA60WLBG - 60-Inch PA48WLBG - 48-Inch PA36WLBG - 36-Inch

#### **Toekicks**



PA60WTKG - 60-Inch PA48WTKG - 48-Inch PA36WTKG - 36-Inch

#### **Pro Grand Steam Adds These Accessories:**

#### **Cooking Pans / Trays**



Cooking Pan – Full Size 11027159 - 1 5/8-Inch Deep



Perforated Cooking Pan - Full Size 00577551 - 1 5/8-Inch Deep



Cooking Pan - Half Size 00577552 – 1 **5/8**-Inch Deep



Perforated Cooking Pan - Half Size 00577553 - 1 5/8-Inch Deep



Baking Tray - Full Size 00741839 – 1 **1/8**-Inch Deep

\*Models PCG305xx, PRD305xx, PRD606xx, PRG305xx, PRG304xx, PRD304xx,

purchased separately. Refer to installation guide for details

PRx488xx, PRIxxxxxx are suitable for 0" rear clearance to combustible surfaces.

All other models: when using the included Island Trim a minimum 6" (152 mm) rear clearance is required to a combustible surface. When installing against a combustible surface, a Thermador® Low Backguard is required for a 0" rear clearance to the combustible surface. A Thermador Low Backguard must be

## Induction and **Electric Cooktops**

**ACCESSORIES** 

#### **Round Skillet**



CHEFSPAN13 – 16-Inch

### Griddle Style Teppanyaki



TEPPAN1321 - 13" x 21"

#### **Wireless Cooking Sensor**



**TCOOKSENSW** 

#### **Non-Stick Induction Grill**



TGRILLPANX – 17" x 9"

## **Gas Cooktops**

**ACCESSORIES** 

#### Wok Ring



**SWOKRINGW** 



Griddle

SGRIDDLEW

#### **Blue Knob Kit**



For use with Pedestal Star®Burner Gas Cooktops

#### **LP Conversion Kits**



Patented Pedestal Star® Burner **SNPKITPEDW** 



Star® Burner

## **Professional Rangetops**

**ACCESSORIES** 

#### Backguards\*



10-Inch Low Backguard PA30WLBC - 30-Inch

PA36WLBC - 36-Inch PA48WLBC - 48-Inch

#### **Wok Ring**



**PWOKRINGHC** 

#### **Chopping Block / Cutting Board**



PA12CHPBLK - 12-Inch

#### Blue Knob Kit



PAKNOBLUWR - 30 / 36 / 48-Inch

#### LP Conversion Kits



Pro Rangetop Models with 4 and 6 Burners PALPKITHW Pro Rangetop Model PCG305W only (5 Burners)

### **High Altitude Kit**

Natural Gas Pro Rangetops, 5,400 ft. to 10,200 ft. **PAALTKITH** 

#### Accessories with Non-Stick High-Release Coating



Griddle Sits on Top of Grates Over 2 Patented Pedestal Star® Burners PAGRIDDLE



Pro Grill with Tray (for Griddle Models) PA12GRILLW - 12-Inch

#### **Accessories with Fusion Coating**



Pro Griddle with Tray (for Griddle Models) PAGRIDLFW - 12-Inch



Pro Grill with Tray (for Griddle Models) PA12GRILFW - 12-Inch

#### **Griddle Covers**



For Griddle Models PA12LCVRW - 12-Inch

#### \*Models PCG305xx, PRD305xx, PRD606xx, PRG305xx, PRG305xx, PRG304xx, PRD304xx, PRD304xx, PRDxxxxxx are suitable for 0" rear clearance to combustible surfaces. All other models: when using the included Island Trim a minimum 6" (152 mm) rear clearance is required to a combustible surface. When installing against a combustible surface, a Thermador® Low Backguard is required for a 0" rear clearance to the combustible surface. A Thermador Low Backguard must be purchased separately. Refer to installation guide for details

#### **ACCESSORIES**

#### Blue Knob Kit

Order 1 Kit

POD301W, POD301LW, POD301RW, PO301W, POM301W

Order 2 Kits

POD302W, POD302LW, POD302RW, PO302W



(2 Piece) for use with select Professional Collection Ovens

WKNOBKT3W

Note: Speed Ovens are not compatible with blue knob kit

#### **Broiler Grill**



11013689

#### Large (Maxbroil\*) Broiler Grill Set (2)



11024904

### **Multi-Point Temperature Probe**



12022200

#### **Cooking Pans**



Broiler Pan 00484628 - 1 1/2-Inch Deep



Large (Maxbroil®) Broiler Pan 11024903 - 1 5/8-Inch Deep



Universal Pan – Extra Large 11014338 - 1 1/2-Inch Deep

## Built-In Steam & **Convection Ovens**

**ACCESSORIES** 

#### Wire Rack for Steam Oven



00777111

#### Blue Knob Kit

Order 1 Kit PODS301B

Order 2 Kits PODS302B



(2 Piece) for Professional Collection Oven WKNOBKT3W

#### Sponge



00623653

#### **Cooking Pans**



Cooking Pan – Full Size 11027159 – 1 **5/8**-Inch Deep



Perforated Cooking Pan - Full Size 00577551 – 1 **5/8**-Inch Deep



Cooking Pan – Half Size 00577552 - 1 5/8-Inch Deep



Perforated Cooking Pan - Half Size 00577553 - 1 5/8-Inch Deep



Baking Tray – Full Size 00741839 - 1 **1/8**-Inch Deep For 36" HMWB36WS only RECHMWB36

For 30" HMWB30WS only RECHMWB30

For under cabinet drawer hoods only RECHMDW30 - HMDW30WS RECHMDW36 - HMDW36WS

#### **Replacement Charcoal Filters**

For use with recirculation kit RECHMWB30 and RECHMWB36

00674939 (Service Part #)

For use with recirculation kits RECHMDW30 and RECHMDW36

CHFHMDW30 - 30-Inch CHFHMDW36 - 36-Inch

#### 25 ft. Blower Connector Cable

For use with the following inline and remote blowers: VTI1FZ, VTI2FZ, VTR1FZ, VTR2FZ

EXTNCB25W

#### **Duct Covers**

	Professional			Masterpiece*	
	6-Inch Tall	8-Foot – 9-Foot Ceiling Telescoping	10-Foot – 12-Foot Ceiling Telescoping	16-Inch Tall	28-Inch – 65-Inch Tall
48-Inch	DC486W	DC4889W	DC481012W	DCT4816W	DC48MTW
42-Inch	DC426W	DC4289W	_	_	_
36-Inch	DC366W	DC3689W	DC361012W	DCT3616W	DC36MTW
30-Inch	DC306W	DC3089W	_	DCT3016W	DC30MTW

#### Lighting

SKU	Included	Bulb Type
PH_GWS	Yes	
PH_HWS	Yes	130/DC 3 W LED L
HMWB_WS	Yes	12VDC, 3 W, LED Lamp
HMDW_WS	Yes	

## **Wall Chimney Hoods**

**ACCESSORIES** 

#### **Built-In Remote Control Panel**



Convenience at your fingertips: The remote control accessory offers the freedom to extend your hood controls to a more reachable spot

**REMCPW** 

#### **Stainless Steel Chimney Hood Extensions**

For up to 12-foot ceiling applications. Extension replaces upper section of standard chimney extension.

CHXTHMCB - For HMCB30WS and HMCB36WS only CHXTHDDW - For HDDB30WS and HDDB36WS only

#### **Recirculation Kits**

For HMCB30WS and HMCB36WS Masterpiece® Wall Chimney Hoods only

**RECHMCB** 

For HDDB30WS and HDDB36WS Masterpiece® Wall Chimney Drawer Hoods only

RECHDDB

#### Replacement Charcoal Filters

For use with recirculation kits RECHMCB and RECHDDB **CHFHMCD** 

#### 25 ft. Blower Connector Cable

For use with the following inline and remote blowers: VTI2FZ, VTR2FZ

EXTNCB25W

#### **Duct Covers**

	6-Inch Tall	18-Inch – 35-Inch Tall	42-Inch – 59-Inch Tall
	Standard duct cover for up to 8-foot ceiling heights	Telescoping design for extension up to 9-foot to 10-foot ceiling heights	Telescoping design for extension up to 11-foot to 12-foot ceiling heights
48-Inch	CHMHP486W	CHMHP48TW	CHMHP48XTW
36-Inch	CHMHP366W	CHMHP36TW	CHMHP36XTW

#### Lighting

SKU	Included	Bulb Type
HPCN_WS	Yes	
HMCB_WS	Yes	12VDC, 3 W, LED Lamp
HDDB_WS	Yes	

## **Island Hoods**

**ACCESSORIES** 

#### **Built-In Remote Control Panel**



Convenience at your fingertips: The remote control accessory offers the freedom to extend your hood controls to a more reachable spot

**REMCPW** 

#### **Stainless Steel Island Hood Extension**

For up to 12-foot ceiling applications. Extension replaces upper section of standard chimney extension.

**CHXTHMIB** 

#### **Recirculation Kit**

For HMIB36WS and HMIB42WS Masterpiece® Island Hoods only **RECHMIB** 

#### Replacement Charcoal Filter

For use with recirculation kit RECHMIB **CHFHMCD** 

#### 25 ft. Blower Connector Cable

For use with the following inline and remote blowers: VTI2FZ, VTR2FZ

EXTNCB25W

#### Lighting

SKU	Included	Bulb Type	
HPIN_WS	Yes	40//00 27/4/1501	
HMIB_WS	Yes	12VDC, 3 W, LED Lamp	

**Important Note:** 

VCIN\_GWS series custom insert models include hood trim pieces to complete the installation.

#### **Built-In Remote Control Panels**

Convenience at your fingertips: The remote control accessory offers the freedom to extend your hood controls to a more reachable spot.



For use with VCIN\_GWS custom inserts only REMCPW

#### 25 ft. Blower Connector Cable

For use with the following inline and remote blowers: VTI2FZ, VTR2FZ

EXTNCB25W

3-Piece Extension Adaptor Set EXTNSET4

#### Lighting

SKU	Included	Bulb Type
VCIN_GWS	Yes	12VDC, 3 W, LED Lamp
VCI3B3_ZS	Yes	12VDC, 3 W, LED Lamp
VCI6B3_ZS	Yes	12VDC, 3 W, LED Lamp

#### Recirculation Kits / Replacement Charcoal Filter Set

For VCI3B30ZS and VCI6B30ZS Masterpiece® Custom Inserts only CHFVCI30ZS

For VCI3B36ZS and VCI6B36ZS Masterpiece® Custom Inserts only CHFVCI36ZS

## **Downdraft Hoods**

**ACCESSORIES** 

#### Recirculation Kit

Use with induction / electric cooktops only UCVRECIRC

#### Replacement Charcoal Filter

**HDDFILTUC** 

#### 25 ft. Blower Connector Cable

For use with the following inline and remote blowers: VTI1FZ, VTI2FZ, VTR1FZ, VTR2FZ

Cannot be connected together to extend length.

EXTNCB25W

#### 5 ft. Electrical Panel Extension Cable

This cable extends 5 ft. to move the electrical panel out of the way to offer full installation flexibility in any ducting scenario while installing the downdraft. Ability to connect two cables together to make a 10 ft. cable.

Cannot be used to connect inline or remote blowers.

EXTNCE5

#### **Downdraft Gas Cooktop Seal Trim Kits**

Required for installation with Gas Cooktops

UCV36ST – 36-Inch

UCV30ST – 30-Inch

#### Remote and Inline Blower Downdraft **Transitions**

CVTSIDE6	6" Side / Rear Transition
CVTSIDE8	8" Side / Rear Transition
CVTSIDE10	10" Side / Rear Transition
CVTFRONT6	6" Round Front Plate
CVTFRONT8	8" Round Front Plate
CVTFRONT10	10" Round Front Plate
CVDUCT2	2' Rectangular Duct
CVTRECT2	Transition for Rectangular Duct

#### Lighting

SKU	Included	Bulb Type
UCVP36XS	Yes	LED Strip

## **Blower and Duct Selection Guide**

#### **ACCESSORIES**

		Blow	er Inform	ation			Hood Infor	mation
	Туре	Model #	CFM	Roofplate Required	Duct Size at Blower	Transition w/Backdraft Damper	Duct Size at Discharge	Discharge Direction
Wall Hoods I	Professiona	ıl						
(OII DIL(OC)MC	Remote	VTR2FZ		RFPLT1000P				
60" – PH60GWS 54" – PH54GWS	Inline	VTI2FZ	1000		40.		10	
48" - PH48GWS		VTN2FZ		_	10-inch	Included	10-inch	Vertical, Horizontal
42" – PH42GWS	Integrated	VTN2DA	700	-				
	Remote	VTR2FZ		RFPLT1000P				
0.411 51.10.4.014.10	Inline	VTI2FZ	1000		40.		10	
36" – PH36GWS		VTN2FZ	-	_	10-inch	Included	10-inch	Vertical, Horizontal
	Integrated	VTN2DA	700					
	Remote	VTR2FZ		RFPLT1000P				
40.11 - D. 1.401.114.16	Inline	VTI2FZ	1000		40 : 1	Included	40.	
48" – PH48HWS	Integrated	VTN2FZ		_	10-inch		10-inch	Vertical, Horizontal
		VTN2DA	700					
	Remote	VTR2FZ	1000	RFPLT1000P		Included	10: 1	
0.4 11 12 14 14 14 14 14 14 14 14 14 14 14 14 14	Inline	VTI2FZ		_	10-inch			
36" – PH36HWS		VTN2FZ	-				10-inch	Vertical, Horizontal
	Integrated	VTN2DA	700					
	Remote	VTR1FZ	600	RFPLT600P	6-inch	Included		Vertical, Horizontal
		VTR2FZ	1000	RFPLT1000P	10-inch		10-inch	
	1.1.	VTI1FZ	600		6-inch			
30" - PH30HWS	Inline	VTI2FZ	1000		10-inch			
	Integrated	VTN1DZ	400		6-inch			
		VTN2DA	700		10-inch			
		VTN2FZ	1000		10-inch			
Wall Hoods N	Masterpiec	$\mathbf{e}^*$						
36" – HMWB36WS Use Recirculation Kit RECHMWB36	Integrated	Included	600		10-inch	Included	10-inch	Vertical
30" – HMWB30WS Use Recirculation Kit RECHMWB30	integrated	included	000		10-man	included	TO-ITIET	vertical
48" – HMWB481WS 36" – HMWB361WS	Integrated	Included	1000	_	10-inch	Included	10-inch	Vertical
Drawer Slide-C	Out Hoods	Masterp	iece*					
36" – HMDW36WS 30" – HMDW30WS Use Recirculation	Integrated	Included	600	_	6-inch	Included	10-inch	Vertical
Kit RECHMDW30 or RECHMDW36								

## Blower and Duct Selection Guide

#### **ACCESSORIES**

		Blov	ver Inform	ation		Но	od Informatio	n
	Туре	Model #	CFM	Roofplate Required	Duct Size at Blower	Transition w/Backdraft Damper	Duct Size at Discharge	Discharge Direction
Wall Chimney Ho	ods Profes	sional						
	Remote	VTR2FZ		RFPLT1000P				
40 II LIDON 140 VA/C	Inline	VTI2FZ	1000		10: 1		40 : 1	
48" – HPCN48WS		VTN2FZ		_	10-inch	Included	10-inch	Vertical
	Integrated	VTN2DA	700					
	Remote	VTR2FZ		RFPLT1000P				
2/11 11DCN12/1A/C	Inline	VTI2FZ	1000		10: 1		40 : 1	\ \ \ \ \ \ \ \ \ \ \ \ \ \ \ \ \ \ \
36" – HPCN36WS		VTN2FZ	700	_	10-inch	Included	10-inch	Vertical
	Integrated	VTN2DA						
Wall Chimney Ho	ods Master	rpiece*						
36" – HMCB36WS 30" – HMCB30WS Use Recirculation Kit RECHMCB	Integrated	Included	600	_	6-inch	Included	6-inch	Vertical
36" – HDDB36WS 30" – HDDB30WS Use Recirculation Kit RECHDDB	Integrated	Included	600	_	6-inch	Included	6-inch	Vertical
		Blov	ver Inform			Transition	od Informatio	
	Туре	Model #	CFM	Roofplate Required	Duct Size at Blower	w/Backdraft Damper	Size at Discharge	Discharge Direction
Island Hoods Pro	ofessional				1	1 1 1	31 31	
	Remote	VTR2FZ		RFPLT1000P		Included		
54" – HPIN54WS 42" – HPIN42WS	Inline	VTI2FZ	1000		10-inch		6-inch	Vertical
42 - HEIN42VV3	Integrated	VTN2DA	700	_			10-inch	
Island Hoods Ma	sterpiece®							'
42" – HMIB42WS								

## Blower and Duct Selection Guide

#### **ACCESSORIES**

		Blow	er Inform	ation		Hood Information		
	Туре	Model #	CFM / Series	Roofplate Required	Duct Size at Blower	Transition w/Backdraft Damper	Duct Size at Discharge	Discharge Direction
Custom Inserts P	rofessiona	d						
	Remote	VTR2FZ	1000	RFPLT1000P				
60" – VCIN60GWS 54" – VCIN54GWS	Inline	VTI2FZ			40.1	la alcala al	10-inch	Vertical
48" – VCIN34GWS	lata anata al	VTN2FZ		_	10-inch	Included	IU-Inch	verticai
	Integrated	VTN2DA	700					
	Remote	VTR2FZ	1000	RFPLT1000P		Included	10-inch	
42" – VCIN42GWS	Inline	VTI2FZ			10-inch			Vertical
42 - VCIIN420VV3	Integrated	VTN2FZ		_	-			vertical
	integrated	VTN2DA	700					
	Remote	VTR2FZ	1000	RFPLT1000P				
36" – VCIN36GWS	Inline	VTI2FZ			10-inch	Included	10-inch	Vertical
Use Recirculation Kit CHFVCI30ZS	Integrated	VTN2FZ		_	_	meiaaca	TO ITIEST	Vertical
		VTN2DA	700					
Custom Inserts M	<b>Iasterpiec</b>	$\mathbf{e}^{^{*}}$						
30" – VCI3B30ZS Use Recirculation Kit CHFVCI30ZS	Integrated	Included	300	_	6-inch	Included	6-inch	Vertical
36" – VCI3B36ZS Use Recirculation Kit CHFVCI36ZS	Integrated	Included	300	_	6-inch	Included	6-inch	Vertical
30" – VCI6B30ZS Use Recirculation Kit CHFVCI30ZS	Integrated	Included	600	_	8-inch	Included	8-inch	Vertical
36" – VCI6B36ZS Use Recirculation Kit CHFVCI36ZS	Integrated	Included	600	_	8-inch	Included	8-inch	Vertical

## **Blower and Duct Selection Guide**

#### **ACCESSORIES**

		Blo	wer Infor	mation		Hood Information		n
	Туре	Model #	CFM	Roofplate Required	Duct Size at Blower	Transition w/Backdraft Damper	Duct Size at Discharge	Discharge Direction**
Downdraft Hood	ls Maste	erpiece*						
		VTR1FZ	600	RFPLT600P	6-inch	CVTSIDE6* CVTFRONT6	6-inch	
36" – UCVM36XS	Remote	VTR2FZ	1000	RFPLT1000P	10-inch	CVTSIDE10* CVTFRONT10	10-inch	
Use Recirculation Kit UCVRECIRC with Induction /	Inlino	VTI1FZ	600		6-inch	CVTSIDE6* CVTFRONT6	6-inch	Left / Right / Rear / Front
Electric Cooktops Only	Inline	VTI2FZ	1000	_	10-inch	CVTSIDE10* CVTFRONT10	10-inch	
	Flexible	VTD600P	600		8-inch	CVTSIDE8* CVTFRONT8	8-inch	
	Remote	VTR1FZ	600	RFPLT600P	6-inch	CVTSIDE6* CVTFRONT6	6-inch	Left / Right / Rear / Front
36" – UCVP36XS	Remote	VTR2FZ	1000	RFPLT1000P	10-inch	CVTSIDE10* CVTFRONT10	10-inch	
Use Recirculation Kit UCVRECIRC with Induction /	Inline	VTI1FZ	600	_	6-inch	CVTSIDE6* CVTFRONT6	6-inch	
Electric Cooktops Only		VTI2FZ	1000		10-inch	CVTSIDE10* CVTFRONT10	10-inch	
	Flexible	VTD600P	600		8-inch	CVTSIDE8* CVTFRONT8	8-inch	
	D	VTR1FZ	600	RFPLT600P	6-inch	CVTSIDE6* CVTFRONT6	6-inch	
30" – UCVM30XS	Remote	VTR2FZ	1000	RFPLT1000P	10-inch	CVTSIDE10* CVTFRONT10	10-inch	
Use Recirculation Kit UCVRECIRC with Induction /		VTI1FZ	600	_	6-inch	CVTSIDE6* CVTFRONT6	6-inch	Left / Right / Rear / Front
Electric Cooktops Only	Inline	VTI2FZ	1000		_	10-inch	CVTSIDE10* CVTFRONT10	10-inch
	Flexible	VTD600P	600		8-inch	CVTSIDE8* CVTFRONT8	8-inch	

<sup>\*</sup>CVDUCT2 transition required to directly connect CVDUCT2 to sides or rear of downdraft housing. Can be used as an extension to exhaust through a cabinet or wall, and can be cut to modify length. For use with installation of inline or remote blower applications with CVTSIDE6, CVTSIDE8 and CVTSIDE10.

## **Remote Blower**

**ACCESSORIES** 

#### 25 ft. Blower Connector Cable

For use with the following inline and remote blowers: VTI1FZ, VTI2FZ, VTR1FZ, VTR2FZ EXTNCB25W

#### **Roofplate Material Combinations**

Roofplate	Remote Blower
RFPLT600P	VTR1FZ
RFPLT1000P	VTR2FZ

## **Dishwashers**

**ACCESSORIES** 

#### **Duo Silverware Basket**



SMZ4000UC

#### Fine Silverware Carafe



SMZ5002UC

#### Dishwasher Accessory Kit

Accessory Kit includes Extra-Tall-Item Sprinkler, Vase / Bottle Holder, 3 Plastic Item Clips and Small Item Basket SMZ5000









#### **Dishwasher Installation Accessory Kit**



SMZ3IN1UC

#### **Junction Box**

SMZPCJB1UC (For Use with Hardwire Installations)

#### Cabinet Protector with Power Cord Clips

SMZEPCC1UC

#### Dishwasher Supply and Drainage Hose Extension

SGZ1010UC - 76 3/4"

#### **Supply Hose with Elbow**



## **Built-In Coffee Machine**

**ACCESSORIES** 

#### Stainless Steel Trim Kit



TCMTK30RS - 30-Inch

#### **Stainless Steel Milk Container**

11005967

#### 1 Lb. Bean Container

11015223

#### Water Filter

12008246

#### **Descaling Tablets**

00573828

#### **Cleaning Tablets**

00573829

## All Stainless Steel Product

**ACCESSORIES** 

#### **Stainless Steel Conditioner**



Keeps Thermador® stainless steel appliances looking their best, creating a brilliant, long-lasting shine that helps protect against fingerprints and smudges. (16 oz. bottle)

 $<sup>\</sup>hbox{**CVTRECT2 transition required to connect CVDUCT2 rectangular duct to downdraft housing at left, right or rearrange of the connect CVDUCT2 rectangular duct to downdraft housing at left, right or rearrange of the connect CVDUCT2 rectangular duct to downdraft housing at left, right or rearrange of the connect CVDUCT2 rectangular duct to downdraft housing at left, right or rearrange of the connect CVDUCT2 rectangular duct to downdraft housing at left, right or rearrange of the connect CVDUCT2 rectangular duct to downdraft housing at left, right or rearrange of the connect CVDUCT2 rectangular duct to downdraft housing at left, right or rearrange of the connect CVDUCT2 rectangular duct to downdraft housing at left, right or rearrange of the connect CVDUCT2 rectangular duct to downdraft housing at left, right or rearrange of the connect CVDUCT2 rectangular duct to downdraft housing at left, right or rearrange of the connect CVDUCT2 rectangular duct to downdraft housing at left, right or rearrange of the connect CVDUCT2 rectangular duct to downdraft housing at left, right or rearrange of the connect CVDUCT2 rectangular duct to downdraft housing at left housing at lef$ 

## Freedom® Bottom Freezers

**ACCESSORIES** 

#### **Stainless Steel Door Panel Sets**



For use with T30IB905SP (Handleless) TFL30IB905 - 30-Inch 2-Door

For use with T36IB100SP (with Handles) TFL36IB100 - 36-Inch

For use with T36IT100NP (with Handles) TFL36IT100 - 36-Inch

For use with T42IT100NP (with Handles) TFL42IT100 - 42-Inch



#### Handles

For use with T30IB905SP, choose one 36" door handle and one 30" drawer handle for each 2-door bottom freezer

36-Inch Professional Collection Handle PR36HNDL20

36-Inch Masterpiece® Collection Handle MS36HNDL20

30-Inch Professional Collection Handle PR30HNDL20

30-Inch Masterpiece® Collection Handle MS30HNDL20

#### Handle Kits



#### For use with T36IT100NP, T42IT100NP



#### For use with T48IT100NP



Set of 2 – 36-Inch Door and 4 – 20-Inch Drawer Professional Collection Handles PR4800IT10



Set of 2 – 36-Inch Door and 4 – 20-Inch Drawer Masterpiece® Collection Handles MS4800IT10

## Freedom® Bottom Freezers

#### **ACCESSORIES**

#### Storage

For use with T30IB905SP, T30BB925SS, T30BB915SS



Large Produce Bin LPRODBIN10



30-Inch Half Gallon Bin 30HFGALBIN



30-Inch Produce Railing 30PRODRAIL

#### **Ethylene Filters**

For use with T36IB100SP, T36IT100NP, T42IT100NP, T48IT100NP, T36BB120SS, T36BT120NS, T42BT120NS, T48BT120NS, T36BB110SS, T36BT110NS, T42BT110NS, T48BT110NS



Ethylene Filter Starter Kit



Ethylene Filter Refill

#### **Water Filters**

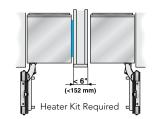


Replacement water filter for use in all bottom freezer models for built-in and freestanding. REPLFLTR55

#### Freedom® Heater Kit

Low voltage heating element designed to guard against condensation build up. For use with non-traditional side-byside installations (i.e. two wine columns) or instances where appliances are installed less than 6-inches (152 mm) apart from one another but not connected side-by-side. This kit is recommended for areas that are subject to high humidity or located next to an outside wall.

HEATRKIT20 - 13W @ 120V



#### Freedom\* Frame Kit



For use with T30IB905SP, T30BB925SS, T30BB915SS

For any custom column installation in 24-inch deep cutouts. With two metal side trims whose placement between the interior cutout wall and the appliance helps overcome the challenge of unfinished cabinet returns.

FRAMEKIT10



For use with T36IB100SP, T36IT100NP, T42IT100NP, T48IT100NP FRAMEKIT30

#### Side-by-Side Installation Kit



For use with T36IB100SP, T36IT100NP. T42IT100NP, T48IT100NP, T36BB120SS, T36BT120NS, T42BT120NS, T48BT120NS, T36BB110SS, T36BT110NS, T42BT110NS, T48BT110NS

Combination kit for use when installing two bottom freezer refrigerators side-by-side. COMBIKIT10

# Freestanding French Door Bottom Freezer

#### **ACCESSORIES**

#### **Filters**



Replacement water filter for use in all freezer and bottom freezer models for built-in and freestanding. REPLFLTR55

Ethylene Filter Starter Kit 17005228

90 Degree Door Stopper 10012733

Ethylene Filter Refill 17005225

## Freedom® Column Refrigeration

#### **ACCESSORIES**

#### **Stainless Steel Door Panels**

Fresh Food - For Use with Handle

TFL24IR800 – 24-Inch

TFL30IR800 - 30-Inch

TFL36IR900 - 36-Inch

Fresh Food – Handleless

TFL24IR905 – 24-Inch

TFL30IR905 - 30-Inch

TFL36IR905 - 36-Inch

Freezer - For Use with Handle

TFL18ID800 - 18-Inch with Dispenser

TFL18IR800 - 18-Inch without Dispenser

TFL24ID800 - 24-Inch with Dispenser TFL24IR800 – 24-Inch without Dispenser

TFL30IR800 - 30-Inch without Dispenser

TFL36IR900 - 36-Inch without Dispenser

#### Freezer – Handleless

TFL18ID905 – 18-Inch with Dispenser

TFL18IR905 – 18-Inch without Dispenser

TFL24ID905 – 24-Inch with Dispenser

TFL24IR905 – 24-Inch without Dispenser

TFL30IR905 – 30-Inch without Dispenser

TFL36IR905 – 36-Inch without Dispenser

#### Wine Preservation – For Use with Handle

TFL18IW800 - 18-Inch

TFL24IW800 - 24-Inch

Wine Preservation - Handleless

TFL18IW905 - 18-Inch

TFL24IW905 - 24-Inch

#### Handles

Choose one handle for each column

#### Freedom<sup>®</sup> Columns

36-Inch Professional Collection Handle PR36HNDL20

36-Inch Masterpiece® Collection Handle

MS36HNDL20

#### **Wine Preservation Shelf**

Additional wine shelf increases capacity to 99 bottles on 24-Inch column and 62 bottles on 18-Inch column (750mL bottles).



18-Inch Wine Column Shelf

T18WINERK1

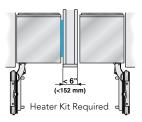


24-Inch Wine Column Shelf T24WINERK1

#### Freedom® Heater Kit

Low voltage heating element designed to guard against condensation build up. For use with non-traditional side-by-side installations (i.e. two wine columns) or instances where appliances are installed less than 6-inches (152 mm) apart from one another but not connected side-by-side. This kit is recommended for areas that are subject to high humidity or located next to an outside wall.

HEATRKIT20 - 13W @ 120V



#### Freedom\* Frame Kit



For any custom column installation in 24-inch deep cutouts. With two metal side trims whose placement between the interior cutout wall and the appliance helps overcome the challenge of unfinished cabinet

FRAMEKIT10

## Freedom<sup>®</sup> Column Refrigeration

**ACCESSORIES** 

#### Storage



Small Produce Bin SPRODBIN10



Large Produce Bin LPRODBIN10



Large Ice Bucket **ICEBUCKETL** 



36-Inch Half Gallon Bin 36HFGALBIN



30-Inch Half Gallon Bin 30HFGALBIN



24-Inch Half Gallon Bin 24HFGALBIN



36-Inch Produce Railing 36PRODRAIL



30-Inch Produce Railing 30PRODRAIL



24-Inch Produce Railing 24PRODRAIL

#### **Water Filters**



Replacement water filter for use in all freezer column models.

REPLFLTR55



Replacement water filter for use in undercounter double drawer refrigerator / freezers T24UC925DS, T24UC915DS, T24UC905DP

UCTRFLTR10

## **Under-Counter Refrigeration**

#### **ACCESSORIES**

Choose one handle for each custom panel glass door under-counter model. Handle kits for custom panel double drawer under-counter models include 2 handles.

Professional Collection Handle (25 13/16" wide) – Custom Panel Glass Door

PR22HNDL25

Handles

Professional Collection Handle Kit, Set of 2 (20 13/16" wide) – Custom Panel Double Drawer

PR20HNDL20

Masterpiece® Collection Handle (25 1/2" wide) – Custom Panel Glass Door MS22HNDL25

Masterpiece® Collection Handle Kit, Set of 2 (20 1/2" wide) – Custom Panel Double Drawer

MS20HNDL20

# Thermador.

### Pro Harmony® Ranges



★ PRD486WDHU	18
★ PRD364WDHU	22
★ PRD366WHU	22
★ PRI36LBHU	23
PRD305WHU	24
PRD304WHU	24
★ PRI30LBHU	25
★ PRG486WDH	18
★ PRG364WDH	23
★ PRG366WH	23
PRG305WH	25
PRG304WH	25

### Pro Grand \* Ranges



★ PRD606WESG	16
★ PRD606WEG	16
★ PRD48WISGU	17
★ PRD48WDSGU	17
★ PRD486WIGU	19
★ PRD486WDGU	19
★ PRG486WDG	19
★ PRD364WIGU	21
★ PRD364WDGU	21
★ PRD366WGU	21
★ PRG364WDG	20
★ PRG366WG	20

### **Professional Rangetops**



PCG486WD	29
PCG364WD	29
PCG366W	29
PCG305W	29

#### **Built-In Ovens**



★ PODS301B	36
★ MEDS301BS	36
MC30WP	42
MC30WS	42
★ POD301W	37
★ POD301LW	37
★ POD301RW	37
<b>★</b> PO301W	37
★ ME301YP	37
★ MED301WS	37
★ MED301LWS	37
★ MED301RWS	37
★ ME301WS	37
★ PODS302B	38
★ MEDS302BS	38
★ PODMCW31W	40
★ MEDMCW31WS	40
★ PODMC301W	41
★ MEDMC301WS	41
★ POM301W	41
★ MEM301WS	41
★ POD302W	39
★ POD302LW	39
★ POD302RW	39
★ PO302W	39

#### **Built-In Microwaves**



MD30WS	42
MD24WS	42
MB30WP	42
MB30WS	42

## Warming & Storage Drawers

★ ME302YP ★ MED302WS

★ MED302LWS

★ ME302WS

39



ND30W	43
ND30WC	43
SD30WC	43
SDS30WC	43

### Gas Cooktops



SGSXP365TS	47
SGSP365TS	47
SGSX365TS	47
SGS365TS	47
SGSXP305TS	47
SGSP305TS	47
SGSX305TS	47
SGS305TS	47

## **Induction Cooktops**



★ CIT36YWB	50
★ CIT36YWBB	50
★ CIT367YGS	50
★ CIT367YG	50
★ CIT367YMS	50
★ CIT367YM	50
CIT365YB	50
★ CIT30YWBB	50
CIT304YM	50
CIT304YB	50

## **Electric Cooktops**



CET366YB	51
CEM366TB	51
CET305YB	51
CEM305TB	51

#### Wall Hoods



★ PH60GWS	56
★ PH54GWS	56
★ PH48GWS	56
★ PH42GWS	56
★ PH36GWS	56
PH48HWS	56
PH36HWS	56
PH30HWS	56
★ HMWB36WS	56
★ HMWB30WS	56
★ HMWB481WS	56
★ HMWB361WS	56
★ HMDW36WS	56
★ HMDW30WS	56
★ HDDB36WS	56
★ HDDB30WS	56

#### **Drawer Slide-Out Hoods**



★ HMDW36WS	56
★ HMDW30WS	56

#### Wall Chimney Hoods



HPCN48WS	56
HPCN36WS	56
★ HMCB36WS	56
★ HMCB30WS	56

#### **Island Hoods**



★ HPIN54WS	57
★ HPIN42WS	5
★ HMIB42WS	5
★ HMIB36WS	5

#### **Downdraft Hoods**



57
57
57

#### **Custom Hood Inserts**



★ VCIN60GWS	57
<b>★</b> VCIN54GWS	57
★ VCIN48GWS	57
<b>★</b> VCIN42GWS	57
<b>★</b> VCIN36GWS	57
★ VCI3B36ZS	57
★ VCI3B30ZS	57
★ VCI6B36ZS	57
★ VCI6B30ZS	57

#### Fresh Food Columns



<b>★</b> T24IR905SP	7
★ T30IR905SP	7
<b>★</b> T36IR905SP	7

#### Freezer Columns



★ T18ID905LP	7
★ T18ID905RP	-
★ T24ID905LP	7
<b>★</b> T24ID905RP	-
★T18IF905SP	-
★ T24IF905SP	7
★ T30IF905SP	7
★ T36IF905SP	7

#### **Wine Preservation Columns**



<b>★</b> T18IW905SP	79
<b>★</b> T24IW905SP	79

### **Bottom Freezers**



★ T30IB905SP	7
<b>★</b> T36IB100SP	7
<b>★</b> T36IT100NP	7
<b>★</b> T42IT100NP	7
★ T48IT100NP	7
<b>★</b> T30BB925SS	7
★T36BB120SS	7
★ T36BT120NS	7
★ T42BT120NS	7
★ T48BT120NS	7
<b>★</b> T30BB915SS	7
★ T36BB110SS	7
★ T36BT110NS	7
★ T42BT110NS	7
★ T48BT110NS	7
★ T36FT820NS	7
★ T36FT810NS	7

### **Under-Counter Refrigeration**



T24UR925LS	80
T24UR925RS	80
T24UR915LS	80
T24UR915RS	80
T24UR905LP	80
T24UR905RP	80
T24UW925LS	80
T24UW925RS	80
T24UW915LS	80
T24UW915RS	80
T24UW905LP	80
T24UW905RP	80
T24UR925DS	81
T24UR915DS	81
T24UR905DP	81
T24UC925DS	81
T24UC915DS	81
T24UC905DP	81

#### **Dishwashers**



★ DWHD661EFP	86
★ DWHD661EFM	86
★ DWHD661EPR	86
★ DWHD660EFP	87
★ DWHD660EFM	87
★ DWHD660EPR	87
★ DWHD640EFP	87
★ DWHD640EFM	87
★ DWHD640EPR	87

#### **Built-In Coffee Machines**



★TCM24PS	92
★ TCM24TS	92

## Warranty

# Exceptional Customer Care 24/7 For dedicated customer service on any Thermador product: call 1-800-735-4328 or contact us at thermador.com.



# Experience Thermador®

Thermador is committed to supporting you throughout all of your culinary endeavors. Whether you would like to research our products, learn more about the features and cleaning and care of your appliances, or spice up your next dinner party with new and unique recipes, explore a world of resources at Thermador.com.

#### In-Person & Virtual Experience & **Design Centers**

Get a dynamic and up-close look at our collection of luxury appliances. Schedule an appointment or take a virtual tour to view the latest from Thermador and get inspired at Thermador.com/showrooms.



## Follow Us

**f** @thermador





Take Us With You

sent directly to your phone.

Text a Thermador model number,

LOOKBOOK, or DESIGN GUIDE to

21432 to have product information



# youtube.com/thermadorhome



# **Product Warranty**

#### **Professional Ranges**

Limited warranty, entire appliance, parts and labor (2 year)

#### **Professional Rangetops**

Limited warranty, entire appliance, parts and labor (2 year)

#### **Built-In Ovens**

Limited warranty parts and labor (2 year)

#### **Induction Cooktops**

Limited warranty, entire appliance, parts and labor (2 year)

#### Gas Cooktops

Limited warranty, entire appliance, parts and labor (2 year)

#### Electric Cooktops

Limited warranty, entire appliance, parts and labor (2 year)

#### Ventilation

Limited warranty, entire appliance, parts and labor (2 year)

#### Warming & Storage Drawers

Limited warranty, entire appliance, parts and labor (2 year)

#### **Built-In Microwaves**

Limited warranty, entire appliance, parts and labor (2 year)

#### Refrigeration

Limited two-year warranty, entire appliance, parts and labor on any part of the refrigerator that fails because of a manufacturing defect

Limited warranty for sealed refrigeration system\*; parts and labor (3rd to 6th year)

Limited warranty for sealed refrigeration system\*; parts only (7th to 12th year)

\*Sealed refrigeration system includes compressor, evaporator, condenser, dryer / strainer and

#### Dishwashers

Limited warranty, entire appliance, parts and labor (2 year)

Limited warranty for microprocessor or printed circuit board; parts only (3rd

Limited warranty for racks (does not include rack components); parts only

Limited warranty for rust-through on inner tub liner; parts only (Lifetime)

#### **Built-In Coffee Machines**

Limited warranty, entire appliance, parts and labor (2 year)

These warranties give you specific legal rights and you may have other rights that vary from state to state. Limited Warranty from Date of Purchase. For complete warranty details, refer to your

Specifications are for planning purposes only. Refer to installation instructions and consult your countertop supplier prior to making counter opening. Consult with a heating and ventilation engineer for your specific ventilation requirements. For the most detailed information, refer to installation instructions accompanying product or write to Thermador® indicating the model number. Specifications are correct at time of printing. Thermador reserves the right to change product specifications or design without notice. Some models are certified for use in Canada. Thermador is not responsible for products that are transported from the U.S. for use in Canada.

©2024 BSH Home Appliances Corporation.



















1 800 735 4328 | USA THERMADOR.COM | CANADA THERMADOR.CA