

FREEDOM® COLLECTION, PROFESSIONAL COLLECTION HANDLES











Also Available In: T48IT100NP - Panel-Ready T48BT110NS – Pre-Assembled with Masterpiece® Handles

## **FEATURES & BENEFITS**

- ThermaFresh® Pro drawers optimize temperature and humidity, preserving fresh foods longer than traditional drawers
- Intuitively customize settings with the redesigned full-color touchscreen control panel. Wi-Fi connectivity enables additional control settings with the Home Connect® app.
- ThermaFlex™ drawer can be utilized as an additional refrigerator or freezer space for maximum versatility
- Dual ice maker provides two sizes of ice, diamond ice and cocktail ice, perfect for entertaining
- See what's inside without opening the door with cameras located in the refrigerator compartment
- Includes trim and frame kit

Door Style Stainless Steel Panel Handle Style Professional Interior Finish Stainless Steel  INNOVATION Wi-Fi-Enabled for control with Home Connect® App Remote Monitoring and Control iService Remote Yes Remote System Upgrade Yes 4 Drawer Design Yes Diamond Ice (Small) and Cocktail Ice (Large)	STYLE	
Interior Finish  Stainless Steel  INNOVATION  Wi-Fi-Enabled for control with Home Connect® App  Remote Monitoring and Control  iService Remote  Remote System Upgrade  4 Drawer Design  Diamond Ice (Small) and Cocktail  Stainless Steel  Yes  Yes	Door Style	Stainless Steel Panel
INNOVATION  Wi-Fi-Enabled for control with Home Connect® App  Remote Monitoring and Control Yes  iService Remote Yes  Remote System Upgrade Yes  4 Drawer Design Yes  Diamond Ice (Small) and Cocktail Yes	Handle Style	Professional
Wi-Fi-Enabled for control with Home Connect® App  Remote Monitoring and Control iService Remote Yes  Remote System Upgrade 4 Drawer Design Ves  Diamond Ice (Small) and Cocktail Yes	Interior Finish	Stainless Steel
Connect® App  Remote Monitoring and Control Yes  iService Remote Yes  Remote System Upgrade Yes  4 Drawer Design Yes  Diamond Ice (Small) and Cocktail Yes	INNOVATION	
iService Remote Yes  Remote System Upgrade Yes  4 Drawer Design Yes  Diamond Ice (Small) and Cocktail Yes		Yes
Remote System Upgrade Yes 4 Drawer Design Yes Diamond Ice (Small) and Cocktail Yes	Remote Monitoring and Control	Yes
4 Drawer Design Yes Diamond Ice (Small) and Cocktail Yes	iService Remote	Yes
Diamond Ice (Small) and Cocktail  Yes	Remote System Upgrade	Yes
	4 Drawer Design	Yes
		Yes
Camera in the Appliance 4	Camera in the Appliance	4

PERFORMANCE	
ThermaFresh® Pro	Yes
Dual Compressor	Yes
Dual Evaporators	Yes
Quick Ice	Yes
Automatic Defrosting	Yes

#### Modes

Eco, Sabbath, Shopping, Vacation, Demo, Quick Ice, SuperCool, SuperFreeze

Internal Water Dispenser	Yes
One Touch BottleFill	Yes
Water Filter (6 Months)	Yes
Air Fresh Filter	Yes
Ethylene Filter (6 Months)	2

CAPACITY AND STORAGE	
Total Capacity (cu. ft.)	26.8 cu. ft.
Refrigerator Capacity (cu. ft.)	17.7 cu. ft.
Freezer Capacity (cu. ft.)	9.1 cu. ft.
Ice Maker Drawer Capacity (cu. ft.)	2.2 cu. ft.
ThermaFlex <sup>™</sup> Convertible Drawer Capacity (cu. ft.)	2.2 cu. ft.
Full-Extension Freezer Storage Drawer	2
Full-Extension Icemaker Drawer	1
Full-Extension ThermaFlex™ Convertible Drawer	1

#### Convertible Drawer Modes

Freezer (0° F), Soft Freeze (10° F), Meat/Fish (30° F), Beverage (34° F), Deli and Cheese (34° F), Fridge (37° F), Pastry (39° F)

Full Extension Thermafresh® Pro Crisper Drawers

ThermaFresh® Crisper Drawer Modes (° F/Humidity)

Vegetables (32° F/High), Fruit (32° F/Low) Meat (30° F/Low), Fish (30° F/ Low), Deli (34° F/Low), Cheese (35° F/Low), Beverages (34° F/Low), Mixed (32° F/Low), Charcuterie (35° F/Low)

Gallon Door Bins	2 Adjustable
Standard Door Bins	4 Adjustable
Hanging Deli Drawer	1
Storage Shelves	4 Adjustable, 1 Fixed

	,
GENERAL FEATURES	
Color Touch Screen Control Panel	Yes
Water Filter Replacement Indicator	Yes
Dual Ice Makers with Diamond Ice and Cocktail Ice	Yes
Ice Production (24 Hrs.), Diamond Ice (lbs.)	4.5 lbs.
Ice Production (24 Hrs.) Cocktail Ice (lbs.)	2.6 lbs.
Ice On/Off	Yes
Quick Ice	Yes
Ice Storage Capacity (lbs.)	11.7 lbs.
LED Interior and Drawer Lighting	Yes
Independent Cooling Systems	2

4/24 Page 1 of 5



FREEDOM® COLLECTION, PROFESSIONAL COLLECTION HANDLES

GENERAL FEATURES (CONTINUED)	
Open Door Assist	No
Door Alarm	Yes
Childproof Lock	Yes
Cooling System	Multi-Air-Flow
Maximum Sound Level	39 dBA
SoftClose Door	Yes
SoftClose Drawers	Yes
ENERGY STAR® Certified	Yes
Annual Energy Consumption	670 kWh / yr*
OPERATING TEMPERATURE	
Refrigerator: 33°F (1°C) to 43°F (6°C)	
Freezer Drawers: -7°F (-22°C) to 6°F (-14°C)	
ThermaFlex™ Drawer: 7 Preset Modes	
ThermaFresh® Pro Crisper Drawers: 10 Preset Mode	es
SuperCool: -34°F (-1°C) for Approximately 8 Hours	
SuperFreeze®: -15°F (-26°C) for Approximately 8 Hours	
INSTALLATION FEATURES	
Four Point Front Adjustable with 4 Wheels	Yes
Attachment Method to Cabinetry	
4 Fixation Brackets, Fixed at 4 Corners of Appliance	e, No Visible Screws
Front Serviceable	Yes
Anti-tip Bracket Included	Yes
Frame Kit Included	Yes
TECHNICAL SPECS	
Required Power Supply	110-120 V, 60 Hz, 15 Amp
Plug Type	3-Prong
Power Cord Length (Inches)	118"
DIMENSIONS AND WEIGHT	
Overall Width (Inches)	47 1/4"
Overall Height (Inches)	83 <b>9</b> / <b>16</b> " Min. – 85 <b>1</b> / <b>2</b> " Max."
Overall Depth Without Panel or Handles (Inches)	24"
Overall Depth With Panel (Inches)	24 <b>3/4</b> "
Overall Depth with Panel and Handles (Inches)	27 3/8"
Required Cutout Size (HxWxD) (Inches)	84" x 47 <b>1/2</b> " – 48" x 24"
Net Weight (approx.) (lbs.)	730 lbs.
Gross Weight (approx.) (lbs.)	787 lbs.

OPTIONAL ACCESSORIES	
Replacement UltraClarityPro® Water Filter	REPLFLTR55
Replacement Ethylene Starter Kit (Part No.)	17006999
Replacement Ethylene Filter Packets (Part No.)	17007000
Water Filter Bypass (Part No.)	11049963
WARRANTY	
Limited Warranty, Parts & Labor	2 Years
Limited Warranty, Sealed System and Compressor, Parts & Labor	6 Years
Limited Warranty, Sealed System and Compressor, Parts Only	12 Years
SUPPLEMENTAL MATERIAL	
CAD File	Click Here to Download
Installation Manual	Click Here to Downloa
Use & Care Guide	Click Here to Downloa
Warranty	Click Here to Downloa
Energy Guide	Click Here to Downloa
Home Connect® Quick Start Guide	Click Here to Downloa

\*Estimated annual energy consumption. Exact usage may vary.

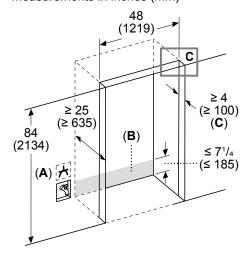
Page 2 of 5 4 / 24

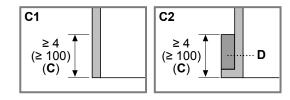


FREEDOM® COLLECTION, PROFESSIONAL COLLECTION HANDLES

#### FLUSH INSTALL CUTOUT DIMENSIONS

#### Measurements in inches (mm)





A: Socket

B: Area for water and electric line routing

C: Furniture return

C1: Frameless cabinet C2: Framed cabinet

D: Filler

#### **PLANNING NOTES**

Recess Depth: The refrigerator is fully flush integrated when installed in a 25" (635mm) deep cabinets with a typical panel thickness of 3/4" (19mm). Recess depth depends on kitchen design and panel thickness. Remove the pre-assembled frame for flush installation.

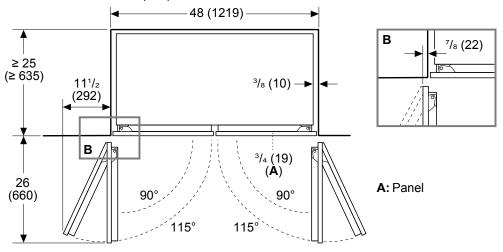
**Electrical Supply:** The electrical supply outlet (A) is recommended to be located in an adjacent cabinet for safety and serviceability. If it is not possible due to the construction to connect the appliance to a power outlet next to it (A), connect the appliance to a power outlet behind the appliance (B). This alternative position of the power outlet is permissible only if you can switch off the outlet with a circuit breaker in the fuse box.

Water Supply: A cold water supply is required for water dispenser and icemaker operation. Water pressure must be between 29 and 116 p.s.i. The water supply is recommended to be located in an adjacent cabinet or other area that can be accessed after the appliance is installed.

Furniture Return: The interior sides of the furniture return (C) will be partially visible when the refrigerator door is opened. Top and side returns should be finished to match the exterior furniture at a minimum depth of 4" (102 mm). Ensure that the side walls of the cutout (C) are completely flush to a depth of at least 4" (102 mm).

#### FLUSH INSTALL TOP VIEW CLEARANCES

#### Measurements in inches (mm)



### PLANNING NOTES

Door Panels & Handles: Clearance dimensions are based on a door panel (A) thickness of ¾" (19mm). Additional clearances must be added for handles and door panels thicker than ¾" (19mm).

Clearance Requirements: The required clearances for the maximum door opening angle of 115° should be followed. The minimum required clearance to fully access all compartments is 90° door opening (B).

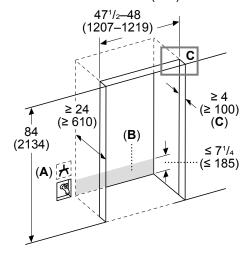
Page 3 of 5 4 / 24

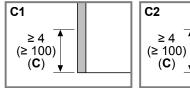


FREEDOM® COLLECTION, PROFESSIONAL COLLECTION HANDLES

#### PROUD INSTALL CUTOUT DIMENSIONS

#### Measurements in inches (mm)





D

A: Socket

B: Area for water and electric line routing

C: Furniture return

C1: Frameless cabinet C2: Framed cabinet

D: Filler

#### **PLANNING NOTES**

Width: The minimum required cutout width is 47 1/2" (1054 mm).

Depth: The minimum required cutout depth is 24" (610 mm). The refrigerator door panels will protrude slightly for a proud install.

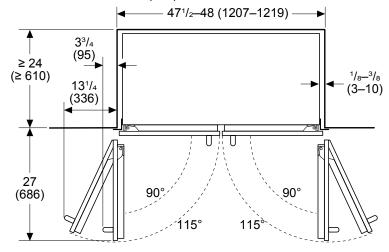
Electrical Supply: The electrical supply outlet (A) is recommended to be located in an adjacent cabinet for safety and serviceability. If it is not possible due to the construction to connect the appliance to a power outlet next to it (A), connect the appliance to a power outlet behind the appliance (B). This alternative position of the power outlet is permissible only if you can switch off the outlet with a circuit breaker in the fuse box.

Water Supply: A cold water supply is required for water dispenser and icemaker operation. Water pressure must be between 29 and 116 p.s.i. The water supply is recommended to be located in an adjacent cabinet or other area that can be accessed after the appliance is installed.

Furniture Return: The pre-assembled metal frame hides unfinished furniture returns for existing cabinetry that has not been custom built to accommodate the appliance. Ensure that the side walls of the cutout (C) are completely flush to a depth of at least 4" (102 mm).

#### PROUD INSTALL TOP VIEW CLEARANCE

#### Measurements in inches (mm)



### **PLANNING NOTES**

Door Panels & Handles: Clearance dimensions are based on factory installed stainless steel door panels and handles.

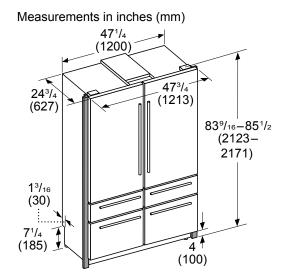
Clearance Requirements: The required clearances for the maximum door opening angle of 115° should be followed. The minimum required clearance to fully access all compartments is 90° door opening.

> 4 / 24 Page 4 of 5

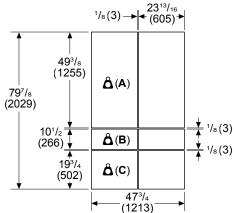


FREEDOM® COLLECTION, PROFESSIONAL COLLECTION HANDLES

#### PRODUCT AND PANEL DIMENSIONS



## Measurements in inches (mm)



- A: Max. weight 156 lb (71 kg) per panel
- B: Max. weight 35 lb (16 kg) per panel
- C: Max. weight 37 lb (17 kg) per panel

#### **PLANNING NOTES**

Adjustable Height: The appliance height is adjustable. Recommended height for a standard 84" niche is 83 7/8". The minimum height with leveling legs fully retracted is 83 9/16". The maximum height with leveling legs fully extended is 85 1/2".

Rear Appliance Recess: The recessed area at the base can be used for routing water and electric supply lines to the appliance.

#### **ACCESSORIES (OPTIONAL)**



**REPLFLTR55** (PART NO. 11032531)

UltraClarityPro® Water Filter



17006999 Ethylene Filter Starter Kit



17007000 Ethylene Filter Refill



#### COMBIKIT10

Combination kit for use when installing two bottom freezer refrigerators side-by-side.

These warranties give you specific legal rights and you may have other rights that vary from state to state. Limited warranty from date of delivery. For complete warranty details, refer to your Use & Care manual, or ask your dealer.

Specifications are for planning purposes only. Refer to installation instructions and consult your countertop supplier prior to making counter opening. Consult with a heating and ventilation engineer for your specific ventilation requirements. For the most detailed information, refer to installation instructions accompanying product or write to Thermador indicating the model number. Specifications are correct at time of printing. Thermador reserves the right to change product specifications or design without notice. Some models are certified for use in Canada. Thermador is not responsible for products that are transported from the U.S. for use in Canada

1 800 735 4328 | USA THERMADOR.COM | CANADA THERMADOR.CA | @2024 BSH HOME APPLIANCES CORPORATION. ALL RIGHTS RESERVED.

4/24 Page 5 of 5