24" Bar Handle ADA-compliant Dishwasher



800 Series - Stainless Steel SGX78C55UC



SGX78C55UC Stainless Steel

This lower height dishwasher is ADA Compliant for ease of use.

Features & Benefits

42 dBA: dishwasher runs quietly so your kitchen conversations aren't interrupted.

Patented CrystalDry™ technology transforms moisture into heat to get dishes, including plastics, 60% drier.*

3rd rack provides the perfect space for silverware and large utensils while its V shape leaves room below for taller items.

AquaStop Plus® detects leaks with a dual sensor system, and then contains them for premium protection.

General Properties	
Wash cycles (control panel)	6 (Heavy, Auto, Normal, Favorite, Express, Delicate)
Options (control panel)	6 (Sanitize, Remote Start, Delay Start, Half Load, CrystalDry™, MachineCare)
dBA	42
Wash system	PrecisionWash®
Drying system	CrystalDry™
Third rack	Standard
Rack adjustability	RackMatic®
Tub material	Stainless steel
Control type	Buttons
Concealed water heating element	Yes
Leak protection system	24/7 AquaStop® Plus
NSF®-certified† sanitize option	Yes
Water softener	Yes
Five-level wash	Yes
Child Lock button suspension	No
Home Connect® (Wi-Fi enabled)	Yes
Anti-Fingerprint Finish	Yes
Special features	InfoLight®, CrystalDry™, Favorite button
Efficiency	
Water usage per cycle	3.2 gal
ENERGY STAR® Certified	Yes
Total annual energy	240 kWh

Capacity		
Number of place settings	15	
Technical Details		
Watts	1440 W	
Current	12 Amps	
Volts	120 V	
Frequency	60 Hz	
Power cord full length	67"	
Power cord install length from edge of unit when facing the door	Left – 47 1/4" Right – 47 1/4"	
Minimum water pressure	7 lb/sin	
Length inlet hose	65"	
Length outlet hose	74 3/4"	
Dimensions & Weight		
Overall appliance dimensions (HxWxD)	32 1/16" x 23 9/16" x 22 9/16"	
Required cutout size (HxWxD)	32 1/8" x 24" x 24"	
Adjustable feet	Yes	
Net weight	83 lbs	
Accessories-Optional		
Junction Box	SMZPCJB1UC	
Dishwasher Drain Hose Extension	SGZ1010UC	
Edge Protector + Power Cord Clip Install Kit	SMZEPCC1UC	









Accessories: To purchase Bosch accessories, cleaners & parts please visit www.bosch-home.com/us/store or call 1-800-944-2904 (Mon to Fri 5 am to 6 pm PST, Sat 6 am to 3 pm PST).

Notes: All height, width and depth dimensions are shown in inches. BSH reserves the absolute and unrestricted right to change product materials and specifications, at any time, without notice. Consult the product's installation instructions for final dimensional data and other details prior to making cutout.

consumption

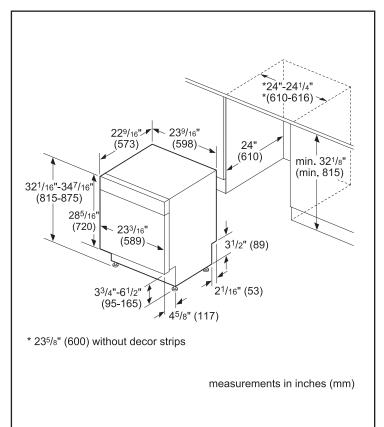
^{*}Based on aggregate average drying performance of Bosch Dishwashers with CrystalDry on combined household load including plastics, glass, steel, and porcelain as compared to Bosch Dishwashers with PureDry®. Drying performance may vary by dish type.

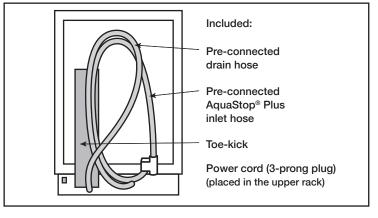
24" Bar Handle ADA-compliant Dishwasher

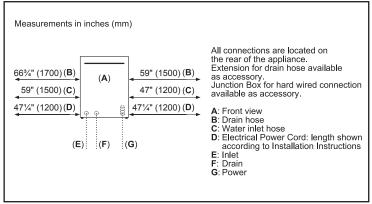


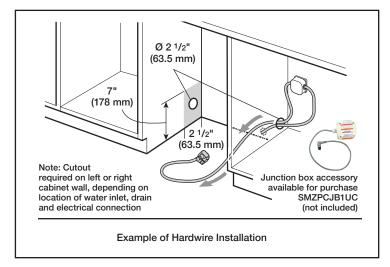
800 Series - Stainless Steel SGX78C55UC

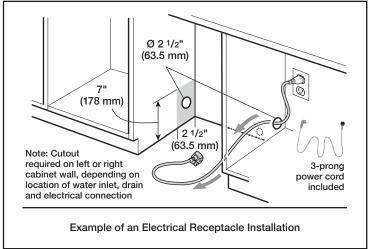
Installation Details











Accessories: To purchase Bosch accessories, cleaners & parts please visit www.bosch-home.com/us/store or call 1-800-944-2904 (Mon to Fri 5 am to 6 pm PST, Sat 6 am to 3 pm PST).

Notes: All height, width and depth dimensions are shown in inches. BSH reserves the absolute and unrestricted right to change product materials and specifications, at any time, without notice. Consult the product's installation instructions for final dimensional data and other details prior to making cutout.

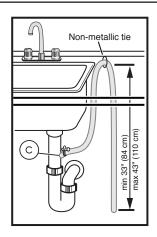
Warranties: Please see Use & Care manual or Bosch website for statement of limited warranty.

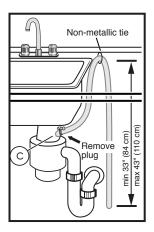
24" Bar Handle ADA-compliant Dishwasher



800 Series - Stainless Steel SGX78C55UC

Installation Details





Note: Plumbing installations will vary - refer to local codes. Drain hose included is 79" (201 cm) and can be extended to a maximum of 155 3/4" (396 cm).

Always use the approved drain hose extension kit (SGZ1010UC).

Ensure a portion of the drain hose is raised between min. 33" (84 cm) and max. 43" (110 cm) above the cabinet floor.