CIT367YM 36-INCH LIBERTY® INDUCTION COOKTOP

MASTERPIECE® COLLECTION, SILVER MIRRORED FINISH, FRAMELESS











ALSO AVAILABLE:

CIT367YG - Titanium Gray Glass, Frameless CIT367YGS - Titanium Gray Glass with Stainless Steel Frame CIT367YMS - Silver Mirrored Finish with Stainless Steel Frame

FEATURES & BENEFITS

- ★ 3 extra-large Liberty® cooking zones allows more space and flexibility in placing larger cookware
- HeatShift® feature has three preset heat zones that allows you to change the power level by simply moving the pot across the cooking zone
- ★ MoveMode® feature allows easy transfer of settings without having to reset power levels when moving a pot across the cooktop
- ★ Silver mirrored finish creates a stunning and unique design statement for the contemporary kitchen
 - Home Connect® with Cooktop-Hood Sync can pair with a matching hood to synchronize and automatically turn on task lighting and ventilation when the cooktop is in use

CENERAL PROPERTIES		
GENERAL PROPERTIES	Tauch Cantul	
Controls	Touch Controls	
Home Connect® (Wi-Fi Enabled)	Yes	
ELEMENT PERFORMANCE		
Power of Full Surface Heating Element	3,300 W	
Power of Full Surface Heating Element (In Boost)	3,700 W	
Power of Front Left Heating Element	2,200 W	
Power of Front Left Heating Element (In Boost)	3,600 W	
Power of Back Left Heating Element	2,200 W	
Power of Back Left Heating Element (In Boost)	3,600 W	
Power of Center Heating Element	3,300 W	
Power of Center Heating Element (In Boost)	3,600 W	
Power of Front Right Heating Element	2,200 W	
Power of Front Right Heating Element (In Boost)	3,600 W	
Power of Back Right Heating Element	2,200 W	
Power of Back Right Heating Element (In Boost)	3,600 W	
Burners With Booster	All 5	
ELEMENT SIZE		
Dimension of Front Left Heating Element	7 1/2 " x 9"	
Dimension of Back Left Heating Element	7 1/2 " x 9"	
Dimension of Center Heating Element	11 1/4 " x 9 1/2 "	
Dimension of Back Right Heating Element	7 1/2 " x 9"	
Dimension of Front Right Heating Element	7 1/2 " x 9"	
TECHNICAL DETAILS		
Watts (W)	10,800 W	
Circuit Breaker (A)	50 A	
Volts (V)	208 / 240 V	
Frequency (Hz)	60 Hz	
Plug Type	No Plug	
Conduit	39" Flexible 3-Wire	
Energy Source	Electric	
DIMENSIONS & WEIGHT		
Overall Appliance Dimensions (HxWxD) (in)	1/4"+4" x 37" x 21 1/4"	
Required Cutout Size (HxWxD) (in)	4" x 34 7/8 " x 19 7/8 "	
Minimum Distance From Counter Front (in)	2 1/2"	
Minimum Distance From Rear Wall (in)	2 3/8"	
Net Weight (lbs)	55 lbs	
WARRANTY		
Limited Warranty, Entire Appliance, Parts and Labor	2 Year	

†To be fully ADA compliant, these units must be installed according to ADA guidelines. Please check current ADA requirements for guidance on installation



Page 1 of 3 4 / 24

CIT367YM 36-INCH LIBERTY® INDUCTION COOKTOP

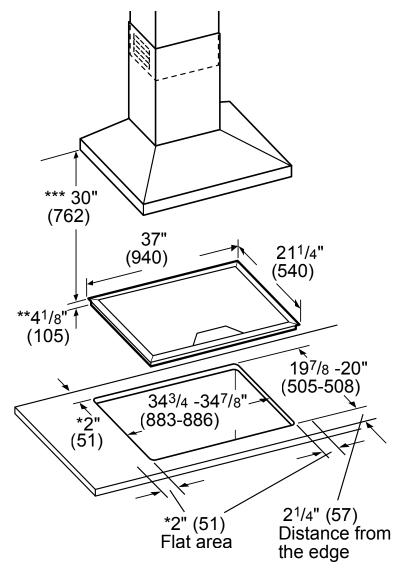
MASTERPIECE® COLLECTION, SILVER MIRRORED FINISH, FRAMELESS



ACCESSORIES (OPTIONAL)



36-INCH COOKTOP AND CUTOUT DIMENSIONS



NOTE: The work surface should be horizontal and level. The stability of the countertop should be confirmed even after making the cutout.

- * Minimum clearance from cutout to wall
- ** Installed depth includes a gap of 1" (26 mm) for ventilation
- *** Minimum clearance between the cooktop surface and lower edge of the exhaust hood.

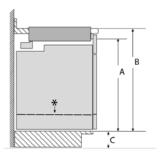
measurements in inches (mm)

Page 2 of 3 4 / 24

CIT367YM 36-INCH LIBERTY® INDUCTION COOKTOP MASTERPIECE® COLLECTION, SILVER MIRRORED FINISH, FRAMELESS



INSTALLATION ABOVE A THERMADOR WALL OVEN

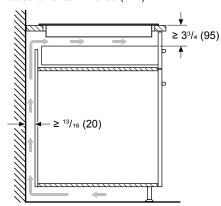


Product Type	A Inches (mm)	B min. Inches (mm)	C max. Inches (mm)
Conventional Oven	28 1/4 (718)	31 1/4 (794) min.	4 3/4 (121)
Steam Oven	25 1/16 (636)	28 1/16 (713)	7 15/16 (202)
Steam Oven with 4" Storage Drawer*	28 1/4 (718)	31 1/4 (794) min.	4 3/4 (121)
Microwave / Speed Oven	19 1/4 (488)	24 (609) min.	12" (306)
Microwave / Speed Oven with Warming drawer*	28 1/4 (718)	31 1/4 (794) min.	4 3/4 (121)

When installing an oven or oven with a drawer in combination with a cooktop, a minimum distance between the cabinet floor and countertop (B) is required. Reference the table for dimensions. Refer to the oven installation guide for all other measurements.

VENTILATION CLEARANCE REQUIREMENTS

Measurements in inches (mm)



These warranties give you specific legal rights and you may have other rights that vary from state to state. Limited warranty from date of delivery. For complete warranty details, refer to your Use & Care manual, or ask your dealer.

Specifications are for planning purposes only. Refer to installation instructions and consult your countertop supplier prior to making counter opening. Consult with a heating and ventilation engineer for your specific ventilation requirements. For the most detailed information, refer to installation instructions accompanying product or write to Thermador indicating the model number. Specifications are correct at time of printing. Thermador reserves the right to change product specifications or design without notice. Some models are certified for use in Canada. Thermador is not responsible for products that are transported from the U.S. for use in Canada.

1 800 735 4328 | USA THERMADOR.COM | CANADA THERMADOR.CA | ©2024 BSH HOME APPLIANCES CORPORATION. ALL RIGHTS RESERVED.

Page 3 of 3 4 / 24